
CONNECTICUT=2002

ANNUAL REPORT OF THE STATE COMPTROLLER
BUDGETARY BASIS



NANCY WYMAN STATE COMPTROLLER

ACCOUNTING BASIS OF THE REPORT

This report has been prepared on a modified cash basis of accounting, consistent with the prior fiscal year, except as noted in the following paragraph.

Expenditures are charged against appropriations of the year in which they are paid. However, for fiscal year 2002, Public Act 02-1 of the May special session authorized certain fiscal year 2003 expenditures totaling \$85.032 million to be accrued to the prior fiscal year.

Revenues are recognized when received except, in the General and Transportation Funds, for certain accrued taxes and Indian gaming payments and for Federal and other restricted grant revenues which are recognized when earned. The amount of accrued taxes and Indian gaming payments recorded at June 30, 2002, and June 30, 2001, are as follows:

Fiscal Year Ended June 30,

	(Iı	1 Thousands)
	<u>2002</u>	<u>2001</u>
General Fund		
Taxes:	•	
Sales and Use	\$ 403,725	\$ 416,482
Personal Income	234,001	230,375
Public Service Corporations	32,146	34,651
Corporation	19,363	25,296
Petroleum Companies	24,949	30,152
Cigarettes	11,363	8,177
Alcoholic Beverages	5,915	6,196
Indian Gaming Payments	30,817	29,261
Total General Fund	762,279	780,590
Transportation Fund		
Gasoline	32,895	31,897
Special Motor Fuel	3,862	3,995
Motor Carrier Road	412	590
Total Transportation Fund	37,169	36,482
Totals	\$ 799,448	\$ 817,072



State of Connecticut

Public Document No. 1

REPORT OF THE

State Comptroller

TO THE

Governor

For the Fiscal Year Ended June 30, 2002

HARTFORD
PUBLISHED BY THE STATE

This publication will be made available, upon request, in large print, Braille or audio cassette pursuant to the requestor's requirements.

TABLE OF CONTENTS

Accounting Basis of the Report	Inside Front Cove	er
Letter of Transmittal		3
Independent Auditors' Reports		5
Exhibits and Schedules		
All Funds		9
General Fund	1	15
Special Revenue Funds (includes Transportation Fund)	5	53
Debt Service Funds	6	55
Capital Projects Funds	6	69
Internal Service Funds	9	93
Enterprise Funds	9	97
Fiduciary Funds	10	01
Sundry	10	07
Office of the State Comptroller Organization Chart	11	13



NANCY WYMAN COMPTROLLER

STATE OF CONNECTICUT

OFFICE OF THE STATE COMPTROLLER
55 ELM STREET
HARTFORD, CONNECTICUT 06106-1775

MARK E. OJAKIAN DEPUTY COMPTROLLER

LETTER OF TRANSMITTAL

December 31, 2002

The Honorable John G. Rowland Governor of the State of Connecticut State Capitol Hartford, Connecticut 06106

Dear Governor Rowland:

In accordance with Section 3-115 of the General Statutes and with my duty to render all public accounts under Article IV, Section 24 of the State Constitution, I am submitting the Annual Report of the State Comptroller for the fiscal year ended June 30, 2002.

The General Fund posted a deficit of \$817,085,367 for Fiscal Year 2002. This is the first General Fund deficit recorded since Fiscal year 1991. In accordance with Connecticut General Statutes, Section 4-30a(b), the entire balance of \$594,697,530 in the State's Budget Reserve Fund has been depleted to partially fund the deficit, leaving a General Fund deficit balance for Fiscal Year 2002 of \$222,387,837. Under the provisions of Special Act 02-1, Section 111 of the May 9, 2002 Special Session, the remaining deficit balance will be financed with Economic Recovery Notes. Accordingly, the deficit balance was brought forward to Fiscal Year 2003 and financed with the issuance of notes during the fiscal year. Outstanding bonds redeemable from General and Transportation Fund revenues totaled \$11,137,691,000 on June 30, 2002, an increase of \$784,280,000 during the fiscal year.

As the monthly General Fund deficit projection rose throughout Fiscal Year 2002, deficit mitigation initiatives were enacted. These mitigation plans resulted in net appropriation recisions after transfers of \$198,026,000 (\$162,675,000 represents prior year appropriations brought forward to Fiscal Year 2002). In addition, agency lapses inclusive of allotment reductions were increased by \$56,278,000 during the fiscal year. These transactions resulted in \$254,304,000 of deficit mitigation. To further reduce the anticipated deficit, the tax on cigarettes was increased by 61 cents effective April 3, 2002. The increased tax was estimated to generate \$40.5 million in additional General Fund revenue. Absent these mitigation initiatives the General Fund deficit for Fiscal Year 2002 would have risen to over \$1.1 billion.

General Fund spending in Fiscal Year 2002 increased 2.6 percent over the prior year. Over the past three fiscal years the average annual increase in General Fund spending has been 6 percent, and over the past five fiscal years the increase has averaged 5.8 percent. Government spending categories that have posted annual average spending growth in excess of 6 percent on both a three-year and five-year basis are: Education (includes services to the blind and hearing impaired and the State Library), Health and Hospitals (includes the Department of Public

The Honorable John G. Rowland December 31, 2002 Page 2

Health, the Department of Mental Retardation and the Department of Mental Health and Addiction Services, but does not include Medicaid which is under Human Services), Corrections (includes the Department of Children and Families), Judicial, Regulation and Protection (includes the Department of Public Safety and the Labor Department), and Non-functional (includes debt service, grants to towns, and employee fringe benefits.)

Functional spending areas that have experienced growth rates well below average on both a three-year and five-year basis are Human Services (comprised of the Department of Social Services inclusive of Medicaid), and Conservation and Development (includes the Department of Environmental Protection, the Department of Agriculture, and the Department of Economic and Community Development). It should be noted that in accordance with Section 18 of Public Act 02-1 of the May Special Session, certain July 2002 expenditures were accrued to Fiscal Year 2002.

In Fiscal year 2002, General Fund revenues collapsed declining 9.5 percent from the prior fiscal year. Large drops were experienced in all major tax categories. The income tax fell 10.1 percent, the sales tax was down 4.1 percent and the corporation tax declined 30.8 percent. Positive growth over last fiscal year was recorded in some of the relatively smaller tax categories. The insurance company tax increased 13.7 percent, the real estate conveyance tax was up 7.5 percent, and the tobacco tax was up 34.7 percent (due to a 61 cent cigarette tax increase effective in April). In addition, gaming revenues grew. Casino receipts rose 11 percent and lottery revenues were up 7.5 percent. The gains in gaming revenues were almost completely offset by losses in investment earnings. The steep decline in Fiscal Year 2002 revenues is in sharp contrast to the strong revenue growth of the past several years. Over the three fiscal years prior to Fiscal year 2002, General Fund revenues grew at an average annual rate of 5.7 percent. Five-year average annual revenue growth was 5.6 percent. The poor revenue performance in Fiscal Year 2002 is explained by the combination of a weak economy and declining equity values eroding state capital gains receipts.

The economic recession that offically began in March 2001 worsened throughout Fiscal year 2002. The September 11th attack combined with revelations of corporate fraud extended and deepened the recession. By the close of Fiscal Year 2002, Connecticut had lost 25,400 payroll jobs. Still, far fewer than the 158,000 jobs lost to the recession of the early 1990s. The state's job loss in Fiscal Year 2002 totaled 10,900 payroll positions; however, unemployment in Connecticut never rose above a modest 4 percent rate during the fiscal year. Preliminary data shows stagnant personal income growth in the state throughout Fiscal year 2002, and personal wealth was eroded by significant declines in financial markets. During Fiscal Year 2002, the Dow Jones Industrial Average declined 1,259 points (12 percent) and the Nasdaq lost 698 points (32 percent). The loss in personal wealth attributable to the stock market was partially offset by an increase in housing prices. Historically low mortgage rates kept the housing market strong throughout Fiscal year 2002. Consumers continued to spend in Fiscal year 2002 with retail sales advancing 3.8 percent; however, business spending declined due to poor corporate earnings and continued concern about the future economic prospects.

The Transportation Fund, with its more stable sources of revenue, posted an operating surplus of \$53,961,271 for Fiscal year 2002. Revenues were \$34,493,807 above estimates and lower spending contributed the remaining \$19,467,464 to the surplus. The Transportation Fund began Fiscal Year 2002 with a balance of \$135,720,587. The Fiscal Year 2002 operating surplus increased the fund balance to \$189,681.858.

Sincerely,

State Comptroller

STATE OF CONNECTICUT



AUDITORS OF PUBLIC ACCOUNTS

STATE CAPITOL

KEVIN P. JOHNSTON

210 CAPITOL AVENUE ARTFORD, CONNECTICUT 06106-1559

ROBERT G. JAEKLE

INDEPENDENT AUDITORS' REPORT

Governor John G. Rowland Members of the General Assembly

We have audited the accompanying combined civil list financial statements of the State of Connecticut as of and for the year ended June 30, 2002, as listed in the beginning of this report. These combined civil list financial statements are the responsibility of the State's management. Our responsibility is to express an opinion on these combined civil list financial statements based on our audit. We did not audit the financial statements of the Special Transportation Fund which represent 22 percent and 31 percent, respectively, of the assets and receipts of the Special Revenue Funds; we did not audit the financial statements of the Transportation Special Tax Obligations Fund, which represent 82 percent and 81 percent, respectively, of the assets and receipts of the Debt Service Funds; and we did not audit the financial statements of the Clean Water Fund-Federal Account, the Drinking Water Fund-Federal Account or that portion of the University Health Center Hospital Fund involving patient receivables, which represent 75 percent and 16 percent, respectively, of the assets and receipts of the Enterprise Funds. Those financial statements were audited by other auditors whose reports thereon have been furnished to us, and our opinion, insofar as it relates to the amounts included for the aforementioned funds and accounts, is based solely on the reports of other auditors. All of the aforementioned audits were conducted in accordance with auditing standards generally accepted in the United States of America. In addition, the audits of the Clean Water Fund-Federal Account and Drinking Water Fund-Federal Account were conducted in accordance with standards applicable to financial audits contained in Government Auditing Standards, issued by the Comptroller General of the United States.

We conducted our audit in accordance with auditing standards generally accepted in the United States of America and the standards applicable to financial audits contained in Government Auditing Standards, issued by the Comptroller General of the United States, except that the audits of certain civil list funds of the State, as described above, were not conducted in accordance with Government Auditing Standards. Those standards require that we plan and perform the audit to obtain reasonable assurance about whether the general purpose financial statements are free of material misstatement. An audit includes examining, on a test basis, evidence supporting the amounts and disclosures in the combined civil list financial statements. An audit also includes assessing the accounting principles used and significant estimates made by management, as well as evaluating the overall combined civil list financial statement presentation. We believe that our audit and the reports of other auditors provide a reasonable basis for our opinion.

As discussed in the note presented on the inside cover of this report, the State of Connecticut prepares its civil list financial statements on a modified cash basis, which is a comprehensive basis of accounting other than accounting principles generally accepted in the United States of America.

The financial statements referred to above present only the civil list funds of the State of Connecticut and are not intended to present fairly the financial position and results of operations of the State of Connecticut in conformity with accounting principles generally accepted in the United States of America.

In our opinion, based on our audit and the reports of other auditors, the combined civil list financial statements referred to above present fairly, in all material respects, the financial position of the combined civil list funds as of June 30, 2002, and the cash transactions of such funds for the year then ended in conformity with the basis of accounting described in the note presented on the inside cover of this report.

In accordance with Government Auditing Standards, we have also issued our report dated December 31, 2002, on our consideration of the State of Connecticut's internal control over budgetary-basis financial reporting and on our tests of its compliance with certain provisions of laws, regulations, contracts and grants. That report is an integral part of an audit performed in accordance with Government Auditing Standards and should be read in conjunction with this report in considering the results of our audit.

The State of Connecticut is a defendant in certain legal proceedings. The ultimate outcome of the litigation cannot presently be determined. Accordingly, no provision for any liability that may result upon adjudication has been made in the accompanying financial statements.

Our audit was performed for the purpose of forming an opinion on the combined civil list financial statements of the State of Connecticut taken as a whole. The combining and individual fund and account group financial statements and schedules, listed in the table of contents of the Annual Report of the State Comptroller, are presented for purposes of additional analysis and are not a required part of the combined civil list financial statements. Such information has been subjected to the auditing procedures applied in the audit of the combined civil list financial statements and, in our opinion, is fairly presented, in all material respects, in relation to the combined civil list financial statements taken as a whole.

We did not audit the data included in the sundry section of the Annual Report of the State Comptroller, and accordingly, express no opinion thereon.

Kevin P. Johnston

Auditor of Public Accounts

Kein P. Johnsto

Robert G. Jaekle

Auditor of Public Accounts

December 31, 2002

State Capitol

Hartford, Connecticut

STATE OF CONNECTICUT



AUDITORS OF PUBLIC ACCOUNTS

- STATE CAPITOL

KEVIN P. JOHNSTON

210 CAPITOL AVENUE HARTFORD, CONNECTICUT 06106-1559 ROBERT G. JAEKLE

INDEPENDENT AUDITORS' REPORT ON COMPLIANCE AND ON INTERNAL CONTROL OVER FINANCIAL REPORTING BASED ON AN AUDIT OF FINANCIAL STATEMENTS PERFORMED IN ACCORDANCE WITH GOVERNMENT AUDITING STANDARDS

Governor John G. Rowland Members of the General Assembly

We have audited the combined civil list financial statements of the State of Connecticut, as of and for the year ended June 30, 2002 and have issued our report thereon dated December 31, 2002. We conducted our audit in accordance with auditing standards generally accepted in the United States of America and the standards applicable to financial audits contained in Government Auditing Standards, issued by the Comptroller General of the United States, except that the audits of certain component units of the State, as described in the aforementioned report on the combined civil list financial statements, were not conducted in accordance with Government Auditing Standards.

Compliance:

As part of obtaining reasonable assurance about whether the State of Connecticut's financial statements are free of material misstatement, we performed tests of its compliance with certain provisions of laws, regulations, contracts and grants, noncompliance with which could have a direct and material effect on the determination of financial statement amounts. However, providing an opinion on compliance with those provisions was not an objective of our audit and, accordingly, we do not express such an opinion. The results of our tests disclosed no instances of noncompliance that are required to be reported under Government Auditing Standards.

However, we noted certain immaterial instances of noncompliance that we have reported, or will report, to the State's management in separately issued departmental audit reports covering the fiscal year ended June 30, 2002.

Internal Control Over Financial Reporting:

In planning and performing our audit, we considered the State of Connecticut's internal control over budgetary-basis financial reporting in order to determine our auditing procedures for the purpose of expressing our opinion on the combined civil list financial statements and not to provide assurance on the internal control over financial reporting. Our consideration of the internal control over budgetary-basis financial reporting would not necessarily disclose all matters in the internal control over financial reporting that might be a material weakness. A material weakness is a condition in which the design or operations of one or more of the internal control components does not reduce to a relatively low level the risk that

misstatements in amounts that would be material in relation to the financial statements being audited may occur and not be detected within a timely period by employees in the normal course of performing their assigned functions. We noted no matters involving the internal control over budgetary-basis financial reporting and its operation that we consider to be a material weakness.

However, we noted other matters involving the internal control over budgetary-basis financial reporting that we have reported, or will report, to the State's management in separately issued departmental audit reports covering the fiscal year ended June 30, 2002.

This report is intended for the information of the Governor, the State Comptroller, the Appropriations Committee of the General Assembly, and the Legislative Committee on Program Review and Investigations. However, this report is a matter of public record and its distribution is not limited.

Kevin P. Johnston

Auditor of Public Accounts

Robert G. Jaekle

Auditor of Public Accounts

December 31, 2002

State Capitol

Hartford, Connecticut

ALL FUNDS

Statements:

EXHIBIT A

Combined Balance Sheet

'SCHEDULE A-1

Statement of Cash Receipts and Disbursements

Comments:

All funds accounted for by the Office of the State Comptroller are included in these statements.

The Annual Report of the Treasurer of the State of Connecticut contains information on certain trust funds which are not included in this Report.

STATE OF CONNECTICUT COMBINED BALANCE SHEET JUNE 30, 2002

	GENERAL FUND	SPECIAL REVENUE FUNDS	DEBT SERVICE FUNDS
Assets	4		
Cash and Short Term Investments	, \$ (1,071,882,093)	\$ 1,389,120,487	\$ 132,207,008
Accrued Taxes Receivable	731,462,000	37,169,000	-
Accrued Interest Receivable	-	4,084,060	-
Federal and Other Grants Receivable	42,854,902	14,460,651	-
Unexpended Grant Awards	796,821,631	205,047,170	•
Accounts and Loans Receivable	31,726,091	280,529,889	· -
Deposits in U.S. Treasury	-	• •	-
Cash and Investments with Trustee	-	· •	590,374,005
Long Term Investments	40,812,722	383,873	
Due from Other Funds	594,697,530	16,469,615	-
Resources Available for Debt Retirement	-	·	-
Resources to be Provided in Future Years			
Total Assets	\$ 1,166,492,783	\$ 1,947,264,745	\$ 722,581,013
Liabilities, Reserves, Fund Balances and Surplus Liabilities	· ·		
-Bonds Outstanding	\$ -	\$ -	\$ -
Capital Leases	J	J -	5 -
Accounts Payable	85,031,678		-
Deferred Federal and Other Revenue	320,716,375	12,499,111	-
Due to Other Funds	16,656,238	594,697,530	-
the section of the control of the co			
Total Liabilities	422,404,291	607,196,641	- 22 - 2
Reserves, Fund Balances and Surplus			
Reserve for Petty Cash	1,030,770	· -	-
Reserve for Receivables	-	280,529,889	-
Reserve for Benefit Payments	-	-	-
Reserve for Member Contributions	-	-	-
Reserve for Actuarial Deficiency	-	-	-
Appropriations Continued to FY 2002-2003	965,445,559	1,035,075,576	
Fund Balance/Unappropriated Surplus (Deficit)	(222,387,837)	24,462,639	722,581,013
Total Reserves, Fund Balances and Surplus	744,088,492	1,340,068,104	722,581,013
Total Liabilities, Reserves, Fund Balances and Surplus	\$ 1,166,492,783	\$ 1,947,264,745	\$ 722,581,013

EXHIBIT A

CAPITAL PROJECTS FUNDS	INTERNAL SERVICE FUNDS	ENTERPRISE FUNDS	FIDUCIARY FUNDS	LONG-TERM DEBT OUTSTANDING	TOTALS (MEMORANDUM ONLY)
\$ 210,355,785	\$(29,215,035)	\$ 81,481,563	\$ 663,109,305	\$ -	\$ 1,375,177,020
<u>.</u>	-	•	-	-	768,631,000
•	· •	-	-	-	4,084,060
1,159,392,147	•	-	•	-	1,216,707,700
-	-	•	-	· -	1,001,868,801
72,241,798	• -	695,677,794	789,143		1,080,964,715
-	- •	· -	675,562,132	-	675,562,132
-	-	705,766,935	• •	. •	1,296,140,940
-	-	287,023	12,287,817,737	-	12,329,301,355
-	25,157	51,786	109,680	-	611,353,768
-	-		-	722,581,013	722,581,013
			6,718,844,214	11,835,263,571	18,554,107,785
\$ 1,441,989,730	\$(29,189,878)	<u>\$ 1,483,265,101</u>	\$ 20,346,232,211	\$ 12,557,844,584	\$ 39,636,480,289
\$ -	¢	¢.	¢.	£ 12 502 124 504	# 10 COO 10 4 CO
5 -	5 -	\$ -	\$ -	\$ 12,503,134,584	\$ 12,503,134,584
-	·•	-	•	54,710,000	54,710,000
		-	-	•	85,031,678
-	-	•	<u>-</u>	· · · · · · · · · · · · · · · · · · ·	333,215,486 611,353,768
				12,557,844,584	
-	· · ·			12,337,644,364	13,587,445,516
	-	-		- ,	
1,231,633,945		695,677,794	789,143	-	2,208,630,771
-	-	-	675,562,132	- · · · · · · · · · · · · · · · · · · ·	675,562,132
	-	-	3,821,474,418		3,821,474,418
2 520 060 867	41 001 020	425 002 524	6,718,844,214	-	6,718,844,214
2,520,069,867	41,801,238	435,803,534	0 100 560 204	-	4,998,195,774
(2,309,714,082)	(70,991,116)	351,783,773	9,129,562,304	<u> </u>	7,625,296,694
1,441,989,730	(29,189,878)	1,483,265,101	20,346,232,211		26,049,034,773
\$ 1,441,989,730	\$ (29,189,878)	\$ 1,483,265,101	\$ 20,346,232,211	\$ 12,557,844,584	\$ 39,636,480,289

STATE OF CONNECTICUT COMBINED STATEMENT OF CASH RECEIPTS AND DISBURSEMENTS FISCAL YEAR ENDED JUNE 30, 2002

	GENERAL FUND			SPECIAL REVENUE FUNDS	DEBT . SERVICE FUNDS		
Cash and Short Term Investments, July 1, 2001	\$	178,427,792	\$	1,283,585,834	\$	73,634,581	
Receipts and Transfers:							
Taxes		8,641,087,782		567,048,967		-	
Other Receipts		4,633,849,161		2,339,929,914		345,068,576	
Sale of Long Term Investments		11,113,618		-		56,329,000	
Sale of Bonds (Note 1)		-		386,832,592		-	
Withdrawals from U.S. Treasury		•		-		-	
Interfund Transfers		(63,106,180)		25,497,952		27,188,254	
Transfer from Trustee/Trust Fund		-	_	33,861	_	-	
Totals		13,401,372,173	_	4,602,929,120	,	502,220,411	
Disbursements:							
Current Expenses, Fixed Charges and Capital Outlay		14,471,787,897		3,213,424,760		370,013,403	
Distributions and Loan Repayments		· -		-		-	
Purchase of Long Term Investments		1,466,369	•	383,873		-	
Deposits in U.S. Treasury		-		-		-	
Transfers to Trustee/Trust Fund				<u>-</u>			
Total Disbursements	_	14,473,254,266	_	3,213,808,633		370,013,403	
Cash and Short Term Investments, June 30, 2002	<u>\$</u>	(1,071,882,093)	<u>\$</u>	1,389,120,487	<u>\$</u>	132,207,008	

Note 1: Total does not include \$1,393,231,000 of bond proceeds deposited directly with a trustee or other legally separate organization.

CAPITAL PROJECTS FUNDS	INTERNAL SERVICE FUNDS	ENTERPRISE FUNDS	FIDUCIARY FUNDS	TOTALS (MEMORANDUM ONLY)
\$ 193,893,456	\$ (11,034,501)	\$ 66,887,719	\$ 485,182,270	\$ 2,270,577,151
			415 500 414	
405 742 050	100 700 040	240.550.540	415,528,411	9,623,665,160
485,743,859	100,782,843	240,750,543	2,290,012,963	10,436,137,859
		69,364	111,083,119	178,595,101
1,094,177,298	-	39,990,110	-	1,521,000,000
-	-	-	724,202,431	724,202,431
(9,274,954)	47,785	6,498,376	13,148,767	-
 -		60,021,437	-	60,055,298
 1,764,539,659	89,796,127	414,217,549	4,039,157,961	24,814,233,000
			·	
1,554,183,874	119,011,162	314,343,116	•	20,042,764,212
-	-	-	2,530,735,206	2,530,735,206
-	-	-	214,374,062	216,224,304
-	-		629,439,388	629,439,388
 -	-	18,392,870	1,500,000	19,892,870
1,554,183,874	119,011,162	332,735,986	3,376,048,656	23,439,055,980
\$ 210,355,785	\$ (29,215,035)	\$ 81,481,563	\$ 663,109,305	\$ 1,375,177,020

GENERAL FUND

Statements:

EXHIBIT B

Balance Sheet

SCHEDULE B-1

Statement of Unappropriated Surplus

SCHEDULE B-2

Statement of Estimated and Realized Revenue

SCHEDULE B-3

Statement of Appropriations and Expenditures

Comments:

The General Fund accounts for all receipts and disbursements not specifically included in other funds, including jointly financed State-Federal programs and certain restricted accounts. The General Fund finances the State's general operations under a budget authorized by the General Assembly in its annual Appropriations Act.

GENERAL FUND BALANCE SHEET JUNE 30, 2002

Assets	
Accrued Taxes Receivable	\$ 731,462,000
Accrued Accounts Receivable	30,817,000
Federal and Other Grants Receivable	42,854,902
Unexpended Grant Awards	796,821,631
Investments	40,812,722
Loans Receivable	909,091
Due From Other Funds - Year End Adjustments	 594,697,530
Total Assets	\$ 2,238,374,876
Liabilities, Reserves, and Surplus	
Liabilities	
Deficiency in Cash and Short Term Investments	\$ 1,071,882,093
Accounts Payable	85,031,678
Deferred Federal and Other Grant Revenue	320,716,375
Due To Other Funds - Year End Adjustments	16,656,238
Total Liabilities	 1,494,286,384
Reserves	
Petty Cash Funds	1,030,770
Appropriations Continued to Fiscal Year 2002-2003	965,445,559
Total Reserves	 966,476,329
Unappropriated Surplus (Deficit) - Schedule B-1 (Note 1)	(222,387,837)
Total Liabilities, Reserves, and Surplus	\$ 2,238,374,876

Note 1: Under the provisions of Special Act 02-1, Sec. 111 of the May 9, 2002 Special Session, the accumulated deficit as of June 30, 2002, will be financed through the issuance of economic recovery notes.

GENERAL FUND STATEMENT OF UNAPPROPRIATED SURPLUS FISCAL YEAR ENDED JUNE 30, 2002

Realized Revenue - Schedule B-2	\$ 11,943,683,564
Expenditures - Schedule B-3	13,285,284,141
Excess Expenditures over Revenue	(1,341,600,577)
Miscellaneous Adjustments	(19,291,251)
Prior Year Budgeted Appropriations Continued to Fiscal Year 2001-2002	712,430,389
Budgeted Appropriations Continued to Fiscal Year 2002-2003	(168,623,928)
'Surplus (Deficit)	(817,085,367)
Statutory Transfer from Budget Reserve Fund	594,697,530
Unappropriated Surplus (Deficit), June 30, 2002	\$ (222,387,837)

GENERAL FUND STATEMENT OF ESTIMATED AND REALIZED REVENUE FISCAL YEAR ENDED JUNE 30, 2002

						Realized
		Realized		Budgeted		Over (Under)
•		Revenue		Revenue		Budgeted
TAXES						
Personal Income	\$	4,265,912,215	\$	4,841,400,000	5	(575,487,785)
Sales and Use		2,997,765,753		3,193,700,000		(195,934,247)
Corporations		380,985,228		501,200,000		(120,214,772)
Inheritance and Estate		153,092,035		210,000,000		(56,907,965)
Insurance Companies		217,370,455		192,000,000	-	25,370,455
Public Service Corporations		166,597,291		189,700,000		(23,102,709)
Cigarettes and Tobacco		160,904,080		117,000,000		43,904,080
Real Estate Conveyance		120,717,346		110,000,000		10,717,346
Oil Companies		24,309,112		61,800,000		(37,490,888)
Alcoholic Beverages		41,619,392		41,000,000		619,392
Admissions, Dues and Cabaret		26,905,098		25,300,000		1,605,098
Miscellaneous	_	26,266,531		36,100,000	_	(9,833,469)
Totals		8,582,444,536		9,519,200,000		(936,755,464)
Less Refunds of Taxes		(829,557,923)		(751,000,000)		(78,557,923)
Less R & D Credit Exchange		(21,932,908)		(14,000,000)		(7,932,908)
Net Taxes		7,730,953,705		8,754,200,000	_	(1,023,246,295)
OTHER REVENUE						
Indian Gaming Payments		368,953,694		360,000,000		8,953,694
Transfers - Special Revenue		277,589,259		265,200,000		12,389,259
Licenses, Permits and Fees		137,517,533		128,200,000	1.	9,317,533
Investment Income		23,828,378		62,700,000		(38,871,622)
Rents, Fines and Escheats		47,619,981		51,200,000		(3,580,019)
Sales of Commodities and Services		30,478,970		28,800,000		1,678,970
Miscellaneous		114,273,048		128,000,000		(13,726,952)
Total Other Revenue	_	1,000,260,863		1,024,100,000	-	(23,839,137)
Less Refunds of Payments		(372,791)		(500,000)		127,209
Net Other Revenue		999,888,072		1,023,600,000	-	
The other revenue	_	999,000,072		1,023,000,000	_	(23,711,928)
OTHER SOURCES						
Federal Grants		2,142,269,357		2,144,300,000		(2,030,643)
Transfer from Tobacco Settlement Fund		120,000,000		120,000,000		_
Statutory Transfers to Other Funds		(147,685,853)		(148,000,000)		314,147
Total Other Sources	_	2,114,583,504		2,116,300,000	-	(1,716,496)
Total Budgeted Revenue		10,845,425,281	\$	11,894,100,000	\$	5 (1,048,674,719)
Restricted Federal and Other Revenue-			=		=	
Net of Inter-Agency Transfers		1,098,258,283				
Total	<u>\$</u>	11,943,683,564				

STATE OF CONNECTICUT GENERAL FUND STATEMENT OF APPROPRIATIONS AND EXPENDITURES FISCAL YEAR ENDED JUNE 30, 2002

	CONTINUED AND INITIAL	APPROPRIATION	TOTAL	•	APPROP	RIATIONS
I DOLOT A MILIO	APPROPRIATIONS	ADJUSTMENTS	APPROPRIATIONS	EXPENDITURES	LAPSED	CONTINUED
LEGISLATIVE						
LEGISLATIVE MANAGEMENT				•		
PERSONAL SERVICES OTHER EXPENSES	\$ 32,191,623		\$ 32,191,623	\$ 30,442,086	\$ 1,749,537	\$ -
EQUIPMENT .	14,665,518	(255,000)	14,410,518	11,818,330	1,356,188	1,236,000
CAPITOL SECURITY IMPROVEMENT PROJECTS	1,132,250	•	1,132,250	931,222	201,028	•
FLAG RESTORATION	2,335,097 100,000	-	2,335,097	1,221,100	-	1,113,997
CAPITOL CHILD DEVELOPMENT CENTER PLAYGROUND	50,000	•	100,000	50,618	-	49,382
CTN	1,646,549	1,383,451	50,000 3,030,000	1,525,700	4 200	50,000
MINOR CAPITAL IMPROVEMENTS	738,595	(353,000)	385,595	23,551	4,300	
INTERIM COMMITTEE STAFFING	600,000	(202,000)	600,000	479,108	120,892	362,044
INTERIM SALARY/CAUCUS OFFICES	530,000	-	530,000	501,956	28,044	
INDUSTRIAL RENEWAL PLAN	180,000	-	180,000	180,000		
INSTITUTE FOR MUNICIPAL STUDIES	125,000	•	125,000	125,000	_	
REDISTRICTING	1,515,439	-	1,515,439	1,067,225	448,214	•
INTERSTATE CONFERENCE FUND AGENCY TOTAL	256,000	-	256,000	254,777	1,223	. •
AGENCI TOTAL	56,066,071	775,451	56,841,522	48,620,673	3,909,426	4,311,423
AUDITORS OF PUBLIC ACCOUNTS						•
PERSONAL SERVICES	8,274,698	(650,000)	7,624,698	7,150,373	474,325	
OTHER EXPENSES	603,582	•	603,582	464,261	139,321	-
EQUIPMENT	133,504		133,504	93,864	39,640	
AGENCY TOTAL	9,011,784	(650,000)	8,361,784	7,708,498	653,286	
COMMISSION ON THE STATUS OF WOMEN						•
PERSONAL SERVICES	460.624					•
OTHER EXPENSES	459,634	•	459,634	445,373	14,261	-
EQUIPMENT	118,900 2,500	-	118,900	101,904	16,996	-
AGENCY TOTAL	581,034	•	2,500 581,034	1,741	759	-
•		_	301,034	549,018	32,016	•
COMMISSION ON CHILDREN				· · · · · · · · · · · · · · · · · · ·		: '
PERSONAL SERVICES	452,585		452,585	444,517	8,068	
OTHER EXPENSES	95,150	-	95,150	87,129	8,021	•
EQUIPMENT	2,500	•	2,500	•	2,500	
SOCÍAL HEALTH INDEX AGENCY TOTAL	40,000	•	40,000	40,000	-	-
AGENCY TOTAL	590,235	•	590,235	571,646	18,589	-
LATINO AND PUERTO RICAN AFFAIRS COMMISSION					•	. 2
PERSONAL SERVICES	- 285,469		285,469	279,630	5,839	
OTHER EXPENSES	83,005	-	83,005	81,617	1,388	-
EQUIPMENT	5,250	-	5,250	5,084	166	_
AGENCY TOTAL	373,724	•	373,724	366,331	7,393	•
AEDICAN AMEDICAN AFFAIDS COMMISSION						•
AFRICAN-AMERICAN AFFAIRS COMMISSION						
PERSONAL SERVICES OTHER EXPENSES	245,501	•	245,501	198,928	46,573	-
EOUIPMENT	91,050	•	91,050	80,026	11,024	-
AGENCY TOTAL	2,500 339,051	-	2,500 339,051	278,954	2,500	
TOTAL LEGISLATIVE	66,961,899	125,451	67,087,350	58,095,120	4,680,807	4,311,423
		225,153	07,007,230	30,000,120	4,000,007	4,511,425
GENERAL GOVERNMENT	•		•			
GOVERNOR'S OFFICE	•					
PERSONAL SERVICES	2,255,606	(901)	2 254 705	2056 240	100.254	
OTHER EXPENSES	289,479	(301)	2,254,705 289,479	2,056,349 288,260	198,356	
EQUIPMENT	100	-	100	. 200,200	1,219	-
NEW ENGLAND GOVERNORS' CONFERENCE	134,154	901	135,055	135,055	-	-
NATIONAL GOVERNORS' ASSOCIATION	97,545	-	97,545	97,545		
AGENCY TOTAL	2,776,884	•	2,776,884	2,577,209	199,675	- '4
CEODETA DV. OF THE CTATE	• •					
SECRETARY OF THE STATE						
PERSONAL SERVICES	2,697,542	(50,000)	2,647,542	2,406,679	240,863	••
OTHER EXPENSES EQUIPMENT	1,434,222	(680,000)	754,222	653,537	100,685	
AGENCY TOTAL	1,000 4,132,764	(730,000)	1,000 3,402,764	3,060,216	1,000	•
	7,000,704	(130,000)	5,404,704	2,000,210	342,548	•
LIEUTENANT GOVERNOR'S OFFICE						
PERSONAL SERVICES	247,275	-	247,275	228,845	18,430	
OTHER EXPENSES	- 51,688	-	51,688		6,869	
EQUIPMENT	100		100	-	100	-
AGENCY TOTAL	299,063	-	299,063	273,664	25,399	· · · · ·
ELECTIONS ENFORCEMENT COMMISSION			•••			
PERSONAL SERVICES	737,973	/£ 000°	722.072	202.20		
OTHER EXPENSES	80,477	(5,000)	732,973 80,477	707,726	25,247	-
EQUIPMENT	1,000	. •	1,000	80,411 1,000	66	-
AGENCY TOTAL	819,450	(5,000)	814,450	789,137	25,313	•
the second secon		(2,550)	017,430	107,107	20,000	

• • • • • • • • • • • • • • • • • • • •	CONTINUED					
	AND INITIAL	APPROPRIATION	TOTAL	•	APPROPR	IATIONS
	APPROPRIATIONS	ADJUSTMENTS	APPROPRIATIONS	EXPENDITURES	LAPSED	CONTINUED
ETHICS COMMISSION	•					
PERSONAL SERVICES	731,419		731,419	646,108	. 05 211	
OTHER EXPENSES	115,831	200,000	315,831	306,823	85,311 9,008	•
EQUIPMENT	100	200,000	100	300,823	100	
LOBBYIST ELECTRONIC FILING PROGRAM	42,000		42,000	41,752	248	-
AGENCY TOTAL	889,350	200,000	1,089,350	994,683	94,667	
	,					
FREEDOM OF INFORMATION COMMISSION						
PERSONAL SERVICES	1,158,493	2,000	1,160,493	1,152,525	7,968	_
OTHER EXPENSES	123,909	(2,000)	121,909	108,327	13,582	
EQUIPMENT	1,000	•	1,000	1,000		
AGENCY TOTAL	1,283,402	-	1,283,402	1,261,852	21,550	
•	, ,			, , <u>, -</u>	,	
JUDICIAL SELECTION COMMISSION						
PERSONAL SERVICES	84,591	(2,032)	82,559	72,117	10,442	
OTHER EXPENSES	20,323	2,032	22,355	21,408	947	
EQUIPMENT	100	· -	100	100		-
AGENCY TOTAL	105,014		105,014	93,625	11,389	-
				•	,	
STATE PROPERTIES REVIEW BOARD		•				
PERSONAL SERVICES	345,039	-	345,039	344,271	768	_
OTHER EXPENSES	184,346	-	184,346	173,700	10,646	-
EQUIPMENT	1,000	-	1,000	996	4	
AGENCY TOTAL	530,385	-	530,385	518,967	11,418	-
			•	-		
STATE TREASURER						
PERSONAL SERVICES	3,504,039	(150,000)	3,354,039	2,869,876	484,163	
OTHER EXPENSES	416,876	_	416,876	330,875	86,001	-
EQUIPMENT	81,000	-	81,000	1,000		80,000
AGENCY TOTAL	4,001,915	(150,000)	3,851,915	3,201,751	570,164	80,000
						*
STATE COMPTROLLER						
PERSONAL SERVICES	15,837,025	(337,491)	15,499,534	14,996,295	503,239	
OTHER EXPENSES	3,179,080	337,491	3,516,571	3,140,231	. 376,340	-
EQUIPMENT	1,000	-	1,000	. 1,000	•	
WELLNESS PROGRAM	47,500	(47,500)	-	•	-	•
CORE FINANCIAL SYSTEMS	5,992,064	(4,000,000)	1,992,064	314,686	-	1,677,378
DEATH BENEFITS FOR STATE EMPLOYEES		600	600	600	-	•
STATE EMPLOYEES RETIREMENT DATA BASE GOVERNMENTAL ACCOUNTING STANDARDS BOARD	177,407	-	177,407	109,438	. •	67,969
AGENCY TOTAL	19,570	(4.046.000)	19,570	19,570	-	
AGENCI TOTAL	25,253,646	(4,046,900)	21,206,746	18,581,820	879,579	1,745,347
DEPARTMENT OF REVENUE SERVICES						
PERSONAL SERVICES	60.012.060	01.740	** *** ***	10 (00 000		
OTHER EXPENSES	50,913,850	91,749	51,005,599	48,620,959	2,384,640	-
EQUIPMENT	10,259,689	(17,000) 8,000	10,242,689	9,784,843	457,846	: -
COLLECTION AND LITIGATION CONTINGENCY FUND	455,000	8,000	9,000 455,000	5,562 160,918	3,438	•
AGENCY TOTAL	61,629,539	82,749	61,712,288	58,572,282	294,082 3,140,006	
	01,023,503	02,745	01,712,200	30,372,202	3,140,000	-
DIVISION OF SPECIAL REVENUE						
PERSONAL SERVICES	7,597,325	(448,000)	7,149,325	6,708,562	440,763	
OTHER EXPENSES	1,824,434	129,000	1,953,434	1,791,048	162,386	-
EQUIPMENT	. 1,000	.2,,000	1,000	1,000	102,380	-
AGENCY TOTAL	9,422,759	(319,000)	9,103,759	8,500,610	603,149	
•	,,,,,	(,,	-,,	5,255,515		_
STATE INSURANCE AND RISK MANAGEMENT BOARD		•				
PERSONAL SERVICES	210,615	-	210,615	209,509	. 1,106	
OTHER EXPENSES	8,251,238	-	8,251,238	7,888,700	362,538	-
ÉQUIPMENT	100	-	100	.,,	100	
SURETY BONDS FOR STATE OFFICIALS & EMPLOYEES	132,200	-	132,200	131,903	297	-
AGENCY TOTAL	8,594,153	-	8,594,153	8,230,112	364,041	_
•						
GAMING POLICY BOARD						
OTHER EXPENSES	3,400		3,400	3,181	219	
AGENCY TOTAL	3,400	-	3,400	3,181	219	
OFFICE OF POLICY AND MANAGEMENT						
PERSONAL SERVICES	14,024,922	-	14,024,922	13,456,364	568,558	
OTHER EXPENSES	3,288,121	(7,265)	3,280,856	2,703,377	145,479	432,000
EQUIPMENT	1,000	5,700	6,700	4,810	1,890	-,,
HEALTH INSURANCE CONSULTANT	250,000	(250,000)	-	-	•	-
ENERGY CONTINGENCY	32,930,985	(31,330,983)	1,600,002	-	1,600,002	-
LEASE OPTION FOR ADRIAN'S LANDING	7,527,082	-	7,527,082	7,527,082	· • .	
LITIGATION/SETTLEMENT	10,579,906	(986,353)	9,593,553	1,020,610	•	8,572,943
HOSPITAL GRANT AND ASSISTANCE PROGRAM	930,000	(420,000)	510,000	499,725	-	10,275
AUTOMATED BUDGET SYSTEM & DATA BASE LINK DRUGS DON'T WORK	155,304	(42,235)		26,357	86,712	-
LEADERSHIP, EDUCATION, ATHLETICS IN PARTNERSHIP	475,000	(47,500)	427,500	403,750	23,750	• -
CHILDREN AND YOUTH PROGRAM AND DEVELOPMENT	2,326,700	-	2,326,700	2,076,700	250,000	• -
CASH MANAGEMENT IMPROVEMENT ACT	892,000 100	-	892,000	638,179	253,821	,-
JUSTICE ASSISTANCE GRANTS	5,919,595	-	100	2 100 000	100	`a === =
NEIGHBORHOOD YOUTH CENTERS	1,846,107	(100,000)	5,919,595 1,746,107	3,159,933	412.460	2,759,662
	20	(100,000)	1,740,107	1,332,649	413,458	
	70					

		CONTINUED	*				
		AND INITIAL	APPROPRIATION	TOTAL		APPROP	RIATIONS
		APPROPRIATIONS	ADJUSTMENTS	APPROPRIATIONS	EXPENDITURES	LAPSED	CONTINUED
HIGH EFFICIENCY LICENSING PROGRAM		350,000	- (45,000)	305,000	214,626	87,174	3,200
BOYS AND GIRLS CLUB		350,000	(,,	350,000	315,000	35,000	3,200
AMISTAD			75,000	75,000	-	33,000	75,000
ADOPT-A-HOUSE IN STAMFORD	•	-	10,000	10,000			10,000
TAX RELIEF FOR ELDERLY RENTERS		12,250,000	100,275	12,350,275	12,349,966	309	
PRIVATE PROVIDER INFRASTRUCTURE/DEBT FUND		16,935,935	(16,935,935)		•		•
DRUG ENFORCEMENT PROGRAM		1,414,348	(141,000)	1,273,348	1,057,176	216,172	
ART GRANTS		10,000,000	(639,000)	9,361,000	8,431,000	30,000	900,000
PRIVATE PROVIDERS		7,500,000	(6,414,624)	1,085,376		1,085,376	
BOUNDLESS PLAYGROUNDS	•	940,885	. •	940,885	940,885		
MISCELLANEOUS GRANTS		6,000,000	(3,920,000)	2,080,000	2,070,000	10,000	
ONE TIME SURPLUS REVENUE SHARING		31,000,000	250,000	31,250,000	31,250,000	``. <u>.</u>	
REIMBURSE PROPERTY TAX - DISABILITY EXEMPTION		430,000	-	430,000	408,976	21,024	
DISTRESSED MUNICIPALITIES		6,000,000	-	6,000,000	5,988,760	11,240	·**
PROPERTY TAX RELIEF ELDERLY CIRCUIT BREAKER		21,500,000	(1,138,000)	20,362,000	20,337,265	24,735	
PROPERTY TAX RELIEF ELDERLY FREEZE PROGRAM		2,534,000	589,000	3,123,000	3,122,180	820	
PROPERTY TAX RELIEF FOR VETERANS		8,600,000	-	8,600,000	8,384,875	215,125	
RELOCATE HARTFORD CITY OFFICES		6,115,754	-	6,115,754	5,850,000		265,754
DRUG ENFORCEMENT PROGRAM		18,260,979	(2,301,275)	15,959,704	14,903,051	710,446	346,207
PILOT - NEW MANUFACTURING MACHINERY AND EQUIPMENT		75,300,000	2,750,000	78,050,000	76,459,029	,	1,590,971
INTERLOCAL AGREEMENTS	•	236,500		236,500	117,500		119,000
CAPITAL CITY ECONOMIC DEVELOPMENT		750,000	-	750,000	750,000		
ONE-TIME LOCAL CAPITAL IMPROVEMENT PROGRAM GRANTS		69,128	-	69,128	29,378	39,750	. •
WASTE WATER TREATMENT FACILITY HOST TOWN GRANT	,	250,000	•	250,000	250,000	•	
LOCAL AID ADJUSTMENT		•	3,000,000	3,000,000		-	3,000,000
AGENCY TOTAL ,		307,934,351	(57,939,195)	249,995,156	226,079,203	. 5,830,941	18,085,012
				••	٠.		
DEPARTMENT OF VETERANS AFFAIRS		•					*
PERSONAL SERVICES		22,833,253	(589,437)	22,243,816	21,750,242	493,574	
OTHER EXPENSES		5,906,995	463,591	6,370,586	6,108,395	262,191	
EQUIPMENT		2,000		2,000		2,000	
TRANSITIONAL LIVING SERVICES FOR VETERANS		•	400,000	400,000	. •	-,	400,000
AGENCY TOTAL		28,742,248	274,154	29,016,402	27,858,637	757,765	400,000
				, ,	, ,		
OFFICE OF WORKFORCE COMPETITIVENESS							-
PERSONAL SERVICES		494,352		494,352	493,605	747	
OTHER EXPENSES .		500,000	400,000	900,000	685,117	214,883	_
EQUIPMENT		1,800	,	1,800	299	1,501	
CETC WORKFORCE		7,073,089	(376,000)	6,697,089	4,276,615	420,474	2,000,000
JOBS FUNNEL PROJECTS		2,352,213	(850,000)	1,502,213	772,037		730,176
WORKFORCE DEVELOPMENT BOARDS		2,352,213	(2,002,213)	350,000			350,000
SCHOOL TO WORK		•	1,000,000	1,000,000	544,700		455,300
SCHOOL TO WORK		1,881,771	(1,881,771)		a service en		,
AGENCY:TOTAL		14,655,438	(3,709,984)	10,945,454	6,772,373	637,605	3,535,476
DEPARTMENT OF ADMINISTRATIVE SERVICES						٠	
PERSONAL SERVICES		18,848,145	(1,024,420)	17,823,725	17,614,317	209,408	
OTHER EXPENSES		2,881,613	(390,000)	2,491,613	2,357,040	134,573	
EQUIPMENT		1,000		1,000	1,000		
LABOR - MANAGEMENT FUND		634,159	135,000	769,159	•	451,555	: -317,604
LOSS CONTROL RISK MANAGEMENT		537,250	(280,000)	257,250	205,104	52,146	
EMPLOYEES' REVIEW BOARD		55,400	(5,000)	50,400	50,200	200	
PLACEMENT AND TRAINING FUND		1,762,818	•	1,762,818	329,064	-	1,433,754
DISABILITIES OUTREACH PROGRAM		100,000	(50,000)	50,000	50,000		· •
QUALITY OF WORK-LIFE		540,105	-	540,105	116,518	·	423,587
REFUNDS OF COLLECTIONS		52,000	(30,000)	. , 22,000	17,733	- 4,267	·
WORKERS' COMPENSATION ADMINISTRATOR		5,620,008	•	5,620,008	5,549,004	, 71,004	•
HOSPITAL BILLING SYSTEM	•	1,695,472	(140,000)	1,555,472	896,837		658,635
AGENCY TOTAL		32,727,970	(1,784,420)	30,943,550	27,186,817	923,153	2,833,580
DED A DELAPATE OF INDODA A TION OF OWNER OF CO.							*
DEPARTMENT OF INFORMATION TECHNOLOGY				**			
PERSONAL SERVICES		1,602,929	(80,000)	1,522,929	1,507,623	15,306	
OTHER EXPENSES		4,202,944	650,000	4,852,944	4,850,042	2,902	٠,٠
EQUIPMENT		1,000		1,000	1,000		
CT EDUCATION TECHNOLOGY INITIATIVES		11,046,050	(4,750,000)	6,296,050	5,528,281	÷ ~	767,769
AUTOMATED PERSONNEL SYSTEM	•	1,927,233	(100,000)	1,827,233	1,794,749	32,484	
COMMISSION FOR EDUCATIONAL TECHNOLOGY		-	130,000	130,000	112,969	~	17,031
ADMIN - COMMISSION FOR EDUCATIONAL TECHNOLOGY		-	120,000	120,000	94,989		25,011
HEALTH INSURANCE PORTABILITY & ACCOUNTABILITY		2,352,213	1,047,787	3,400,000	1,392,879	-	2,007,121
YEAR 2000 CONVERSION		4,042,681		4,042,681	4,042,681	-	•
AGENCY TOTAL		25,175,050	(2,982,213)	22,192,837	19,325,213	50,692	2,816,932
DED A DELACATE OF DAIDLES WORKS					1 4 4		4
DEPARTMENT OF PUBLIC WORKS	•	•		•			
PERSONAL SERVICES		6,377,958	313,382	6,691,340	6,418,956	272,384	i jar pr
OTHER EXPENSES		15,966,227	1,991,230	17,957,457	17,930,416	27,041	
EQUIPMENT		1,000	•	1,000	1,000	-	-
MINOR CAPITAL IMPROVEMENTS		2,482,977	(1,247,045)	1,235,932	1,170,514	1,516	63,902
MANAGEMENT SERVICES	•	5,353,397	45,193	5,398,590	5,281,742	116,848	-
CAPITAL PROJECTS REVOLVING FUND DEFICIT PAYMENT		5,268,958	-	5,268,958	5,268,958	-	
RENTS & MOVING		7,801,288	(955,000)	6,846,288	6,498,178	348,110	
CAPITOL DAY CARE CENTER		109,250	47,045	156,295	154,196	2,099	
FACILITIES DESIGN EXPENSES		5,259,287	(550,000)	4,709,287	4,702,043	7,244	
AGENCY TOTAL	•	48,620,342	(355,195)	48,265,147	47,426,003	775,242	63,902
					· · · · · · · · · · · · · · · · · · ·		

	CONTINUED AND INITIAL	APPROPRIATION	TOTAL		APPROPRI	ATIONS
	APPROPRIATIONS	ADJUSTMENTS	APPROPRIATIONS	EXPENDITURES		CONTINUED
	APPROPRIATIONS	,,,,,,,,,,,,,,,,,,,,,,,,,,,,,,,,,,,,,,,	,			
ATTORNEY GENERAL						
PERSONAL SERVICES	25,569,858	(300,000)	25,269,858	24,865,822	404,036	-
OTHER EXPENSES	1,275,387	300,000	1,575,387	1,524,733	50,654	-
EQUIPMENT	1,000	-	1,000	1,000	·	-
COMPUTER SYSTEM UPGRADE	150,000	(2,140)	147,860	147,860		-
AGENCY TOTAL	26,996,245	(2,140)	26,994,105	26,539,415	454,690	-
•						
OFFICE OF THE CLAIMS COMMISSIONER						
PERSONAL SERVICES	238,521	(5,000)	233,521	223,894	9,627	
OTHER EXPENSES	31,258	5,000	36,258	34,105	2,153	-
EQUIPMENT	100	-	100	-	100 ·	-
ADJUDICATED CLAIMS	100,000	100,000	200,000	144,632	55,368	4
AGENCY TOTAL	369,879	100,000	469,879	402,631	67,248	· -
•				•		-
DIVISION OF CRIMINAL JUSTICE						
PERSONAL SERVICES	35,729,519	(681,000)	35,048,519	34,347,924	700,595	
OTHER EXPENSES	2,816,139	91,000	2,907,139	2,712,862	194,277	
EQUIPMENT	622,500	•	622,500	622,500	•	-
FORENSIC SEX EVIDENCE EXAMS	329,640		329,640	222,275	107,365	· -
WITNESS PROTECTION	550,000	-	550,000	244,438	305,562	-
TRAINING AND EDUCATION	85,155	-	85,155	62,877	22,278	-
EXPERT WITNESSES	200,000	40,000	240,000	236,904	3,096	•
MEDICAID FRAUD CONTROL	658,137		658,137	587,593	70,544	•
AGENCY TOTAL	40,991,090	(550,000)	40,441,090	39,037,373	1,403,717	-
						-
CRIMINAL JUSTICE COMMISSION		•		_		
OTHER EXPENSES	1,195	•	1,195		651	
AGENCY TOTAL	1,195		1,195	544	651	-
TOTAL GENERAL GOVERNMENT	645,955,532	(71,917,144)	574,038,388	527,287,318	17,190,821	29,560,249
• •						
REGULATION AND PROTECTION						
DEPARTMENT OF PUBLIC SAFETY	•					
	100 222 604	(2.196.027)	105 026 757	00 612 272	6 424 286	
PERSONAL SERVICES	108,223,684 20,542,274	(3,186,927) 1,861,852	105,036,757 22,404,126	99,612,372 18,472,437	5,424,385	-
OTHER EXPENSES EQUIPMENT	1,000	1,001,032	1,000	1,000	3,931,689	•
STRESS REDUCTION	89,006	_	89,006	27,514		61,492
FLEET PURCHASE	8,177,748		8,177,748	7,947,751	229,997	01,472
GUN LAW ENFORCEMENT TASK FORCE	500,000	(250,000)	250,000	239,000	11,000	
ONE-TIME HELICOPTER COSTS	168,760	(,,	168,760	110,616	44,088	14,056
LITIGATION SETTLEMENT COSTS	2,389,712	(2,389,712)		-		
WORKERS' COMPENSATION CLAIMS	2,010,514	1,300,000	3,310,514	3,116,779	193,735	
CIVIL AIR PATROL	38,692	• •	38,692	38,692		-
AGENCY TOTAL	142,141,390	(2,664,787)	-	129,566,161	9,834,894	75,548
POLICE OFFICER STANDARDS AND TRAINING COUNCIL						
PERSONAL SERVICES	1,673,315		1,673,315	1,598,571	74,744	_
OTHER EXPENSES	928,703	-	928,703	892,538	36,165	-
EQUIPMENT	1,000	-	1,000	1,000		-
FIREARMS TRAINING SIMULATOR	250,000		250,000	250,000	-	-
TRAINING AT SATELLITE ACADEMIES	50,000	•	50,000	· -	-	50,000
AGENCY TOTAL	2,903,018	-	2,903,018	2,742,109	110,909	50,000
BOARD OF FIREARMS PERMIT EXAMINERS						
PERSONAL SERVICES	62,496	•	62,496	60,967	1,529	-
OTHER EXPENSES	38,121	-	38,121	38,087	34	· .
EQUIPMENT	1,000	-	1,000	1,000	-	-
AGENCY TOTAL	101,617	-	101,617	100,054	1,563	-
DEPARTMENT OF MOTOR VEHICLES						
OTHER EXPENSES	1,693,594	(1,693,594)		-	-	-
EQUIPMENT	150,000	•	150,000	140,700	9,300	
AGENCY TOTAL	1,843,594	(1,693,594)	150,000	140,700	9,300	-
					·•·	
MILITARY DEPARTMENT						
PERSONAL SERVICES	4,361,401	200,000	4,561,401	4,408,359	153,042	•
OTHER EXPENSES	2,118,072	233,374	2,351,446		91,371	-
EQUIPMENT	1,000	•	1,000		-	
HONOR GUARDS	400,000	(80,000)			9,950	-
AGENCY TOTAL	6,880,473	353,374	7,233,847	6,979,484	254,363	-
	•					
COMMISSION ON FIRE PREVENTION AND CONTROL						
PERSONAL SERVICES	1,527,152	(34,000)	1,493,152	1,471,955	21,197	
OTHER EXPENSES	621,227	-	621,227		26,309	·
EQUIPMENT	1,000	•	1,000	1,000	-	-
FIREFIGHTERS' MEMORIAL	100,000	-	100,000		-	. •
PAYMENTS TO VOLUNTEER FIRE COMPANIES	240,000	34,000	274,000		-	•
AGENCY TOTAL	2,489,379	-	2,489,379	2,441,873	47,506	
DEB (DEL CENTE ON CONTRACTOR DE CONTRACTOR						
DEPARTMENT OF CONSUMER PROTECTION						
PERSONAL SERVICES	10,305,863	(106,507)	10,199,356	9,736,919	462,437	

					SCHEDU	<u>LE B-3</u>
	CONTINUED AND INITIAL	APPROPRIATION	TOTAL		APPROPI	RIATIONS
·	APPROPRIATIONS	ADJUSTMENTS	APPROPRIATIONS	EXPENDITURES	LAPSED	CONTINUED
OTHER EXPENSES	1,150,539	49,404	1,199,943	1,100,539	99,404	
EQUIPMENT	1,000 11,457,402	(57,103)	1,000 11,400,299	1,000 10,838,458	561,841	•
DEDITEMENT OF LIDOR				, i		
DEPARTMENT OF LABOR PERSONAL SERVICES	9,561,605	(200,000)	0.261.606	0.049.904	212 700	
OTHER EXPENSES	957,219	(200,000)	9,361,605 957,219	9,048,896 875,779	312,709 81,440	
EQUIPMENT	2,000	-	2,000	2,000		
WORKFORCE INVESTMENT ACT PROJECT SOAR	32,283,317 940,885		32,283,317 940,885	25,199,396 798,221	142,664	7,083,921
WORKFORCE INVESTMENT ACT BUSINESS SYSTEM	1,881,771	(881,771)	1,000,000	1,000,000	142,004	
VOCATIONAL AND MANPOWER TRAINING COMMUNITY EMPLOYMENT INCENTIVE PROGRAM	2,003,082	(300,000)	1,703,082	1,703,082		
SUMMER YOUTH EMPLOYMENT	2,822,656 732,646	(1,552,463)	1,270,193 732,646	1,037,803 656,879	185,027 75,767	47,363
JOBS FIRST EMPLOYMENT SERVICES	15,266,658	1,000,000	16,266,658	16,266,657	•	· 1
WELFARE-TO-WORK GRANT PROGRAM OPPORTUNITY INDUSTRIAL CENTERS	3,374,047 592,955	•	3,374,047 592,955	2,052,891 -563,291	20.664	1,321,156
INDIVIDUAL DEVELOPMENT ACCOUNTS	400,000	(75,000)	325,000	1303,291	29,664	325,000
OPPORTUNITY CERTIFICATE AND AEITC	727,000	(336,000)	391,000	216,200	174,800	
OPPORTUNITY INDUSTRIAL CENTERS - BRIDGEPORT AGENCY TOTAL	71,545,841	100,000 (2,245,234)	100,000 69 ,300,607	59,421, 095	1,002,071	100,000 8,877,441
	.,,.	(2,2 10,20 1)	0,000,001	37,421,033	1,002,071	9,077,441
OFFICE OF VICTIM ADVOCATE				•	•	
PERSONAL SERVICES OTHER EXPENSES	. 196,031 38,513	-	196,031 38,513	190,846 32,599	5,185 5,914	•
EQUIPMENT	. 3,000	` .	3,000	2,925	75	
AGENCY TOTAL .	237,544	-	237,544	226,370	11,174	-
COMMISSION ON HUMAN RIGHTS AND OPPORTUNITIES			•	•		•
PERSONAL SERVICES	5,730,305	119,000	5,849,305	5,667,775	181,530	
OTHER EXPENSES EQUIPMENT	568,867	70,000	638,867	610,552	28,315	-
MARTIN LUTHER KING, JR. COMMISSION	1,000 7,000	•	1,000 7,000	6,339	1,000 661	
HUMAN RIGHTS REFEREES	915,000	(290,000)	625,000	621,802	3,198	•
AGENCY TOTAL	7,222,172	(101,000)	7,121,172	6,906,468	214,704	
PROTECTION AND ADVOCACY FOR PERSONS WITH DISABI	LITIES				•	
PERSONAL SERVICES .	2,383,783	(60,000)	2,323,783	2,178,900	144,883	
OTHER EXPENSES EQUIPMENT	428,274 1,800	-	428,274 1,800	398,406 1,800	29,868	
AGENCY TOTAL	2,813,857	(60,000)	2,753,857	2,579,106 ¹	174,751	
OFFICE OF THE CHILD ADVOCATE						
PERSONAL SERVICES	478,522	_	478,522	437,912	40,610	
OTHER EXPENSES	74,344	•	74,344	52,411	21,933	•
EQUIPMENT CHILD FATALITY REVIEW PANEL	1,000 65,000	631	1,000 65,631	1,000 57,157	8,474	
AGENCY TOTAL	618,866	631	619,497	548,480	71,017	
TOTAL REGULATION AND PROTECTION	250,255,153	(6,467,713)	243,787,440	222,490,358	12,294,093	9,002,989
CONSERVATION AND DEVELOPMENT						
DEPARTMENT OF AGRICULTURE						
PERSONAL SERVICES	3,972,464	963	3,973,427	3,789,890	183,537	
OTHER EXPENSES .	719,796	-	719,796	680,556	39,240	.*
EQUIPMENT OYSTER PROGRAM	1,000 100,000	•	1,000 100,000	900 100,000	100	•
CT SEAFOOD ADVISORY COUNCIL	50,000	70,000	120,000	65,986	4,014	50,000
FOOD COUNCIL	50,000	25,000	75,000	47,500	2,500	. 25,000
VIBRIO BACTERIUM PROGRAM CONNECTICUT WINE COUNCIL	· 10,000 50,000	25,000	10,000 75,000	5,848 45,000	. 4,152 5,000	25,000
WIC PROGRAM FOR FRESH PRODUCE FOR SENIORS	89,611	(4,000)	85,611	85,485	126	
COLLECTION OF AGRICULTURAL STATISTICS TUBERCULOSIS AND BRUCELLOSIS INDEMNITY	1,200 1,000	•	1,200 1,000	1,200	1,000	
EXHIBITS AND DEMONSTRATIONS	5,600	-	5,600	1,939	3,661	
CONNECTICUT GROWN PRODUCT PROMOTION	435,000	(125,000)	310,000	15,000	295,000	-
WIC COUPON PROGRAM FOR FRESH PRODUCE AGENCY TOTAL	85,371 5,571,042	4,000 (4,037)	89,371 5,567,005	89,285 4,928, 5 89	86 538,41 6	100,000
	, , =	(), ()	,,	,,	. :	19
CONNECTICUT AGRICULTURAL EXPERIMENT STATION		//0.000	£ 44 / 35 ·		914.46	
PERSONAL SERVICES OTHER EXPENSES	5,296,794 431,005	(40,000)	5,256,794 431,005	5,042,300 408,380	214,494 22,625	• -
EQUIPMENT	1,000	-	1,000	1,000	,	, -
MOSQUITO CONTROL	507,669 2,401	125,000	507,669 127,401	507,657		12
WILDLIFE FERTILITY CONTROL AGENCY TOTAL	6,238,869	85,000	127,401 6 ,323, 869	127,401 6, 08 6,738	237,119	12
DEPARTMENT OF ENVIRONMENTAL PROTECTION DEPARTMENT OF ENVIRONMENTAL PROTECTION	32,868,365	629,500	33:407.066	33,230,323	267 542	
PERSONAL SERVICES OTHER EXPENSES	3,314,192	2,085,797	33,497,865 5,399,989	5,252,246	267,542 147,743	-
EQUIPMENT	167,990	•	167,990	115,096		52,894
STREAM GAGING MOSQUITO CONTROL	160,000 1,457,062	• •	160,000 1,457,062	160,000 1,184,590		272,472
	,1,431,002	<u> </u>	1,737,002	1,104,250		

CHANGE TO					SCHEDU	<u>JE B-3</u>
• • • • •	CONTINUED		T0T.1		4 888 088	
	AND INITIAL APPROPRIATIONS	APPROPRIATION ADJUSTMENTS	TOTAL APPROPRIATIONS	EXPENDITURES	APPROPR LAPSED	CONTINUED
STATE SUPERFUND SITE MAINTENANCE						
CHARTER OAK OPEN SPACE TRUST ACCOUNT	6,000,000	•	600,000 6,000,000	219,887 750,000	380,113	5,250,000
RESIDENTIAL UNDERGROUND STORAGE TANK CLEANUP	15,524,607	(15,524,607)	•,000,000			3,230,000
CONSERVATION OFFICER RADIOS AND REPEATERS	250,000	-	250,000	250,000	, <u>.</u>	
OPEN SPACE - WATER COMPANY LAND ACQUISITION	28,226,559	(28,226,559)			· - .	• * •
LABORATORY FEES	280,076	-	280,076	280,076		-
GRANTS FOR WATER PROGRAMS	•	75,000	75,000	-	•	75,000
RECREATIONAL FISHING PROGRAMS DAM MAINTENANCE	-	1,000,000	1,000,000		-	1,000,000
LONG ISLAND SOUND RESEARCH FUND	119,245 1,000	-	119,245	119,245	-	
EMERGENCY RESPONSE COMMISSION	128,172		128,172	1,000 128,172	•	•
BEARDSLEY PARK AND ZOO	450,000		450,000	450,000		-
SOIL CONSERVATION DISTRICTS	1,040		1,040	1,040		
AGREEMENT USGS - GEOLOGICAL INVESTIGATION	47,000	•	47,000	47,000		_ •
AGREEMENT USGS - HYDROLOGICAL STUDY	124,640	-	124,640	124,640	2	
NEW ENGLAND INTERSTATE WATER POLLUTION COMMISSION	8,400	-	8,400	8,400	•	
NORTHEAST INTERSTATE FOREST FIRE COMPACT	2,040	-	2,040	2,040	•	٠, •
CONNECTICUT RIVER VALLEY FLOOD CONTROL COMMISSION THAMES RIVER VALLEY FLOOD CONTROL COMMISSION	40,200	•	40,200	38,890	1,310	•
ENVIRONMENTAL REVIEW TEAMS	50,200 1,000	•	50,200	48,281	1,919	•
AGREEMENT USGS - WATER QUALITY STREAM MONITORING	172,710	. •	1,000 172,710	. 1,000	•	•
AGENCY TOTAL	89,994,498	(39,960,869)	50,033,629	172,710 42,584,63 6	798,627	6,6 50,3 66
		(03)300,003)	20,000,029	42,504,050	770,027	0,030,300
COUNCIL ON ENVIRONMENTAL QUALITY						-
PERSONAL SERVICES	123,243	1,550	124,793	124,793		
OTHER EXPENSES	6,470	-	6,470	6,470	-	, •
AGENCY TOTAL	129,713	1,550	131,263	131,263		
CONNECTICUT HISTORICAL COMMISSION					•	
PERSONAL SERVICES	1,074,000	(59,700)	1.014.700			
OTHER EXPENSES	97,099	9,700	1,014,300 106,799	991,830 101,736	22,470	
EQUIPMENT	1,000	9,700	1,000	1,000	5,063	
FREEDOM TRAIL	7,161	-	7,161	7,144	17	
AGENCY TOTAL	1,179,260	(50,000)	1,129,260	1,101,710	27,550	-
DED A DELVENE OF ECONOMIC AND COMMINISTED PROPERTY						
DEPARTMENT OF ECONOMIC AND COMMUNITY DEVI						
PERSONAL SERVICES	6,992,624	•	6,992,624	6,936,609	•	
OTHER EXPENSES EQUIPMENT	3,085,227	-	3,085,227	2,963,431	121,796	
ELDERLY RENTAL REGISTRY AND COUNSELORS	1,000 647,060	4,935	1,000 651,995	1,000	10.000	-
CLUSTER INITIATIVE	5,157,630	(2,500,000)	2,657,630	633,756 2,361,504	18,239	296,126
HOUSING AUTHORITIES	940,885	(940,885)	2,057,050	2,301,304	-	290,120
WOMEN'S BUSINESS DEVELOPMENT CENTER	-	10,000	10,000			10,000
ENTREPRENEURIAL CENTERS	215,000	200,000	415,000	215,000	. •	200,000
CONGREGATE FACILITIES OPERATION COSTS	4,956,790	(4,935)	4,951,855	4,310,008	641,847	
HOUSING ASSISTANCE AND COUNSELING PROGRAM ELDERLY CONGREGATE RENT SUBSIDY	384,600	-	384,600	180,000	204,600	
TAX ABATEMENT	1,059,936	2.242.224	1,059,936	886,370	173,566	. •
PAYMENT IN LIEU OF TAXES	2,243,276 2,900,000	2,243,276 2,900,000	4,486,552 5,800,000	2,243,276 2,900,000	•	2,243,276
AGENCY TOTAL	28,584,028	1,912,391	30,496,419	23,630,954	1.216.063	2,900,000 5,649,402
TOTAL CONSERVATION AND DEVELOPMENT	131,697,410	(38,015,965)	93,681,445	78,463,890	2,817,775	12,399,780
HEALTH AND HOSPITALS					•	
DEPARTMENT OF PUBLIC HEALTH						
PERSONAL SERVICES	29,620,637	(370,497)	29,250,140	28,986,358	263,782	*
OTHER EXPENSES	7,681,764	752,724	8,434,488	7,880,442	484,678	. 69,368
EQUIPMENT	1,000		1,000		1,000	
YOUNG PARENTS PROGRAM	198,912	•	198,912	96,816		102,096
PREGNANCY HEALTHLINE NEEDLE AND SYRINGE EXCHANGE PROGRAM	110,798	•	110,798	105,258	5,540	-
COMMUNITY SERVICES SUPPORT FOR PERSONS WITH AIDS	399,998	•	399,998	397,850	2,148	•
TEEN PREGNANCY PREVENTION CAMPAIGN	215,594 52,000	•	215,594	204,813		10,781
CHILDREN'S HEALTH INITIATIVES	1,684,188	1,057,724	52,000 2,741,912	1,755,762	52,000 280,634	706 617
TOBACCO EDUCATION .	350,000	1,247,208	1,597,208	240,000	10,000	705,516 1,347,208
CT IMMUNIZATION REGISTRY	220,807	•	220,807	214,021	6,786	1,547,208
NEWBORN HEARING SCREENING	70,000		70,000	14,833	55,167	
NURSING STUDY	85,000	(57,724)	27,276	27,276		•
HOSPICE RELOCATION BIOMEDICAL RESEARCH	150,000		150,000	150,000	., -	. •
CHILDHOOD LEAD POISONING PREVENTION	265,770	500,000	500,000		<u>.</u> :	500,000
AIDS SERVICES ·	4,715,608	•	265,770 4,715,608	250,895 4,434,820	14,875	60.000
LIABILITY COVERAGE FOR VOLUNTEER RETIRED PHYSICIANS	4,715,008	•	4,713,608	4,434,820	230,398 1	50,390
BREAST AND CERVICAL CANCER DETECTION AND TREATMENT	1,951,710	(244,000)	1,707,710	1,431,823	272,387	3,500
SERVICES FOR CHILDREN AFFECTED BY AIDS	286,110	-	286,110	271,804	14,306	, 3,300
CHILDREN WITH SPECIAL HEALTH CARE NEEDS	728,280		728,280	728,280		• -
MEDICAID ADMINISTRATION	3,812,111	•	3,812,111	2,850,319	961,792	-
COMMUNITY HEALTH SERVICES	7,095,812	•	7,095,812	6,983,449	112,363	-
EMERGENCY MEDICAL SERVICES TRAINING EMERGENCY MEDICAL SERVICES REGIONAL OFFICES	36,414	•	36,414	36,414		-
RAPE CRISIS	522,716 462,062	-	522,716	467,716	55,000	-
X-RAY SCREENING AND TUBERCULOSIS CARE	. 462,062 621,527	100,000	462,062	462,062		-
GENETIC DISEASES PROGRAMS	. 804,722	100,000	721,527 804,722	721,462 704,723	. 65 99,999	•
LOAN REPAYMENT PROGRAM	546,760	:	546,760	221,358	עעע,עע	325,402
			2.5,.50			

					SCHEDU	<u>-г в-э</u>
	CONTINUED AND INITIAL APPROPRIATIONS	APPROPRIATION ADJUSTMENTS	TOTAL APPROPRIATIONS	EXPENDITURES	APPROPR LAPSED	IATIONS CONTINUED
IMMUNIZATION SERVICES	7,448,748	-	7,448,748	7,448,123	625	
LOCAL AND DISTRICT DEPARTMENTS OF HEALTH	4,446,010	•	4,446,010	4,446,010		-
VENEREAL DISEASE CONTROL	231,255	•	231,255	231,212	43	-
SCHOOL BASED HEALTH CLINICS	6,038,399	295,000	6,333,399	5,983,449	204,950	145,000
AGENCY TOTAL	80,858,947	3,280,435	84,139,382	77,751,582	3,128,539	3,259,261
OFFICE OF HEALTH CARE ACCESS						4*
PERSONAL SERVICES	2,592,578	(77,000)	2,515,578	2,184,479	331,099	
OTHER EXPENSES	434,368	(19,000)	415,368	363,877	51,491	
EQUIPMENT	2,000	•	2,000	· -	2,000	
AGENCY TOTAL	3,028,946	. (96,000)	2,932,946	2,548,356	384,590	•
OFFICE OF THE CHIEF MEDICAL EXAMINER					٠	
PERSONAL SERVICES	3,522,554	49,193	3,571,747	3,526,825	44,922	
OTHER EXPENSES	534,764	35,000	569,764	560,848	8,916	
EQUIPMENT MEDICOLEGAL INVESTIGATIONS	87,265	-	87,265	51,089		36,176
AGENCY TOTAL	673,000 4,817,583	84,193	· 673,000 · 4,901,776	619,029 4,757,791	3,971 57,809	50,000 86,176
		- 1,2-1-2	.,	.,,	0.,002	
DEPARTMENT OF MENTAL RETARDATION PERSONAL SERVICES	275 600 262	(275 690 262)		·		•
OTHER EXPENSES	275,689,262 23,282,192	(275,689,262) (23,282,192)	-	•	•	-
EQUIPMENT	23,282,192 1,000	(23,282,192)	•	•	•	
HUMAN RESOURCE DEVELOPMENT	354,109	(336,404)	17,705	. •	17,705	
FAMILY SUPPORT GRANTS	1,008,185	(1,008,185)	17,703	-	17,703	
PILOT PROGRAM FOR CLIENT SERVICES	2,202,098	(2,202,098)	-	-	•	•
COOPERATIVE PLACEMENTS PROGRAM	8,193,348	(8,193,348)		_		-
CLINICAL SERVICES	4,127,868	(3,921,475)	206,393	-	206,393	
EARLY INTERVENTION	18,271,500	(18,271,500)			200,575	
TEMPORARY SUPPORT SERVICES	208,094	(208,094)	-		· -	
COMMUNITY TEMPORARY SUPPORT SERVICES	68,340	(68,340)	•	-	_	
COMMUNITY RESPITE CARE PROGRAMS	335,376	(335,376)	•	-		٠.
WORKERS' COMPENSATION CLAIMS	9,331,812	(9,331,812)	-	•		
NEW FAMILY CENTER	-	12,000	12,000	•		12,000
RENT SUBSIDY PROGRAM	2,717,615	(2,717,615)	-			-
RESPITE CARE	2,113,767	(2,113,767)	-	-	•	-
FAMILY REUNION PROGRAM	140,000	(140,000)				·
EMPLOYMENT OPPORTUNITIES AND DAY SERVICES	108,833,086	(108,583,086)	250,000	•	250,000	•
FAMILY PLACEMENTS EMERGENCY PLACEMENTS	1,804,911	(1,804,911)	•	•	•	-
COMMUNITY RESIDENTIAL SERVICES	3,566,384 234,192,497	(3,566,384) (234,192,497)	•	•	••′	-
SERVICES TO SUPPORT THE AGING POPULATION	250,000	(250,000)		:		,
SOUTHBURY TRAINING SCHOOL						
PERSONAL SERVICES	138,395	91,258,275	91,396,670	91,220,968	-175,702	
OTHER EXPENSES	•	7,466,193	7,466,193	7,465,934	259	
HUMAN RESOURCE DEVELOPMENT	-	23,119	23,119	.22,392	727	
CLINICAL SERVICES	•	2,100,000	2,100,000	2,099,981	19	•
OFFICE OF MENTAL RETARDATION PERSONAL SERVICES	215,922	9 061 500	0 277 421	0 100 767	97.670	
OTHER EXPENSES	35,610	8,061,509 2,808,395	8,277,431 2,844,005	8,189,752 2,738,169	87,679 105,836	
EQUIPMENT	33,010	1,000	1,000	1,000	103,830	
HUMAN RESOURCE DEVELOPMENT	-	241,504	241,504	241,504		
COOPERATIVE PLACEMENTS PROGRAM	-	127,365	127,365	127,365		
CLINICAL SERVICES		169,229	169,229	66,853	102,376	· · · · <u>-</u>
WORKERS' COMPENSATION	-	10,931,812	10,931,812	11,108,144	(176,332)	
COMMUNITY RESIDENTIAL SERVICES		150,000	150,000	136,177	13,823	
DMR - NORTHWEST REGION						*.
PERSONAL SERVICES	111,236	22,844,043	22,955,279	22,873,030	. 82,249 .	٠
OTHER EXPENSES	-	1,890,386	1,890,386	1,888,956	1,430	***
HUMAN RESOURCE DEVELOPMENT	•	9,452	9,452	6,077	3,375	
FAMILY SUPPORT GRANTS	•	173,304	173,304	173,304	* * * * * * * * * * * * * * * * * * *	•
COOPERATIVE PLACEMENTS PROGRAM	-	666,009	666,009	666,009	•	
CLINICAL SERVICES	•	182,003	182,003	181,156	847	٠.
EARLY INTERVENTION TEMPORARY SUPPORT SERVICES	•	3,741,970	3,741,970	3,741,877	93	
TEMPORARY SUPPORT SERVICES	•	35,641	35,641	35,641	•	•
RENT SUBSIDY PROGRAM RESPITE CARE	•	262,607 379 521	262,607 329 521	262,590 329,493	17 .	-
FAMILY REUNION PROGRAM .	•	329,521 40,000	329,521 40,000	329,493 40,000	28	
EMPLOYMENT OPPORTUNITIES AND DAY SERVICES		20,457,818	20,457,818	20,457,818		
FAMILY PLACEMENTS		1,826,083	1,826,083	1,826,083		
COMMUNITY RESIDENTIAL SERVICES	•	42,511,398	42,511,398	42,500,271	11,127	
PILOT PROGRAM FOR COOPERATIVE PLACEMENTS	1,100	-,-,-,-,-	1,100			
SERVICES TO SUPPORT THE AGING POPULATION	-	50,000	50,000	.50,000	•	٠.
DMR - NORTH CENTRAL REGION						
PERSONAL SERVICES	274,828	44,483,013	44,757,841	44,615,430	142,411	
OTHER EXPENSES	•.	3,592,099	3,592,099	3,592,099	- · · · ·	. "
HUMAN RESOURCE DEVELOPMENT		18,732	18,732	18,732		
FAMILY SUPPORT GRANTS		259,952	259,952	259,952		
COOPERATIVE PLACEMENTS PROGRAM	•	2,863,729	2,863,729	2,863,729	. •	•••
CLINICAL SERVICES	. •	467,383	467,383	466,997	386	
EARLY INTERVENTION	•	6,143,411		6,143,411	•	-
TEMPORARY SUPPORT SERVICES COMMUNITY RESPITE CARE PROGRAMS	•	55,720 102,000	55,720 102,000	55,720 102,000	• • •	
COMMUNITY RESPITE CARE PROGRAMS DENT SUBSIDY BROGRAM	•	575,618	575,618	574,923	695	•
RENT SUBSIDY PROGRAM		313,018	510,018	314,923	נעס	 ·

	CONTINUED					
	AND INITIAL	APPROPRIATION	TOTAL		APPROPR	
	APPROPRIATIONS	ADJUSTMENTS	APPROPRIATIONS	EXPENDITURES	LAPSED	CONTINUED
RESPITE CARE	-	662,636	662,636	662,636		
FAMILY REUNION PROGRAM		20,000	20,000	20,000		
EMPLOYMENT OPPORTUNITIES AND DAY SERVICES	•	27,911,161	27,911,161	27,911,161		.,
EMERGENCY PLACEMENTS	- ·	3,608,219	3,608,219	3,608,219	-	•
COMMUNITY RESIDENTIAL SERVICES	•	67,683,437	67,683,437	67,683,437	. •	
SERVICES TO SUPPORT THE AGING POPULATION	•	50,000	50,000	50,000	-	• -
DMR - EASTERN REGION						
PERSONAL SERVICES	149,943	52,258,763	52,408,706	52,241,490	167,216	·
OTHER EXPENSES	-	3,302,457	3,302,457	3,302,442	15	`-
HUMAN RESOURCE DEVELOPMENT	-	21,854	21,854	21,854	-	•
FAMILY SUPPORT GRANTS		184,622	184,622	184,622	-	-
COOPERATIVE PLACEMENTS PROGRAM	* *	970,462	970,462	970,462	-	•
CLINICAL SERVICES	•	479,016	479,016	479,016		-
EARLY INTERVENTION	•	1,749,586	1,749,586	1,749,586	-	-
TEMPORARY SUPPORT SERVICES		30,607	30,607	30,607	-	
COMMUNITY TEMPORARY SUPPORT SERVICES	-	68,340	68,340	68,340	• •	
COMMUNITY RESPITE CARE PROGRAM	•	29,376	29,376	29,376	5 004	-
RENT SUBSIDY PROGRAM	-	523,711 357,792	523,711 357,792	517,807 357,792	5,904	•
RESPITE CARE	-		20,000	20,000	•	•
FAMILY REUNION PROGRAM	-	20,000 15,665,495	15,665,495	15,665,495	•	•
EMPLOYMENT OPPORTUNITIES AND DAY SERVICES	-	37,888,059	37,888,059	37,822,002	66,057	_
COMMUNITY RESIDENTIAL SERVICES	•	50,000	50,000	50,000	00,037	
SERVICES TO SUPPORT THE AGING POPULATION DMR - SOUTHWEST REGIONAL OFFICE	-	30,000	30,000	30,000	-	
PERSONAL SERVICES	374,497	24,482,891	24,857,388	24,807,048	50,340	•
OTHER EXPENSES	,,,,,,,	2,159,563	2,159,563	2,159,523	30,340 40	•
HUMAN RESOURCE DEVELOPMENT	-	9,958	9,958	9,955	3	•
FAMILY SUPPORT GRANTS		176,663	176,663	176,663		_
COOPERATIVE PLACEMENTS PROGRAM		1,381,804	1,381,804	1,381,804	-	-
CLINICAL SERVICES		370,663	370,663	370,663	_	-
EARLY INTERVENTION	-	5,442,028	5,442,028	5,439,990	2,038	
TEMPORARY SUPPORT SERVICES	-	38,173	38,173	38,173		-
COMMUNITY RESPITE CARE PROGRAMS	-	102,000	102,000	100,000	2,000	
RENT SUBSIDY PROGRAM	-	526,363	526,363	523,635	2,728	
RESPITE CARE		325,129	325,129	323,810	1,319	-
FAMILY REUNION PROGRAM	-	20,000	20,000	20,000	-	•
EMPLOYMENT OPPORTUNITIES AND DAY SERVICES	•	17,172,255	17,172,255	17,172,255	•	•
COMMUNITY RESIDENTIAL SERVICES	•	32,966,106	32,966,106	32,947,077	19,029	
PILOT PROGRAM FOR COOPERATIVE PLACEMENTS	2,895	-	2,895	2,895	•	•
SERVICES TO SUPPORT THE AGING POPULATION	-	50,000	50,000	49,944	56	-
DMR - SOUTH CENTRAL REGION	244.500	20 445 420	20 (00 047	29 (51 (01	20.246	
PERSONAL SERVICES	244,508	28,445,439	28,689,947	28,651,601	. 38,346	•
OTHER EXPENSES	•	2,549,330 11,785	2,549,330 11,785	2,548,885 11,785	445	•
HUMAN RESOURCE DEVELOPMENT FAMILY SUPPORT GRANTS	•	213,644	213,644	213,644		
PILOT PROGRAM FOR CLIENT SERVICES	•	2,227,929	2,227,929	2,227,929		•
COOPERATIVE PLACEMENTS PROGRAM	-	2,249,697	2,249,697	2,249,697	-	
CLINICAL SERVICES		153,181	153,181	153,181		
EARLY INTERVENTION		4,129,365	4,129,365	4,128,275	1,090	-
TEMPORARY SUPPORT SERVICES		47,953	47,953	47,953	-	_
COMMUNITY RESPITE CARE PROGRAMS	-	102,000	102,000	102,000	-	
RENT SUBSIDY PROGRAM	-	850,791	850,791	843,445	7,346	
RESPITE CARE		438,689	438,689		•	-
FAMILY REUNION PROGRAM		40,000	40,000	40,000		-
EMPLOYMENT OPPORTUNITIES AND DAY SERVICES	-	27,860,640	27,860,640	27,860,640	-	-
COMMUNITY RESIDENTIAL SERVICES	•	55,647,908	55,647,908	55,647,908	-	-
PILOT PROGRAM FOR COOPERATIVE PLACEMENTS	13,367	-	13,367	13,367	•	
SERVICES TO SUPPORT THE AGING POPULATION	•	50,000	50,000	50,000	•	•
AGENCY TOTAL	698,253,745	4,492,487	702,746,232	701,343,415	1,390,817	12,000
				:		
DEPARTMENT OF MENTAL HEALTH AND ADDICTION SERVI						
PERSONAL SERVICES	153,015,703	(151,200,072)		•	1,815,631	
OTHER EXPENSES	25,923,436			-	1,554,857	-
EQUIPMENT	1,000	(1,000)		-	-	•
HOUSING SUPPORTS AND SERVICES	4,592,630	(4,362,998)		•	229,632	•
MEDICAID REHABILITATION OPTION & SPECIALTY HEALTH CARE PLAN	705,664	(705,664)		•	-	-
SUPPORTIVE HOUSING	14,113,279	(14,113,279)		•	•	-
COMMUNITY MENTAL HEALTH STRATEGIC INVESTMENT FUND	23,522,132			•	-	3,177,132
APT RELOCATION	940,885	(940,885)		•	•	-
PARKING FOR CMHC	999,220 1,411,328	(999,220) (1,411,328)		•	-	-
CLINICAL WORK STATIONS CAPITALIZE PRE-TRIAL ACCOUNT	1,411,328	(1,411,328)		•	•	
STUDY MENTAL HEALTH NEEDS OF IMMIGRANT CHILDREN	50,000	(50,000)		•	-	-
MANAGED SERVICE SYSTEM	17,210,542	(16,350,542)		-	860,000	•
DRUG TREATMENT FOR SCHIZOPHRENIA	3,604,658	(3,504,658)			100,000	•
LEGAL SERVICES	3,004,038	(3,304,038)	-	-	100,000	•
CONNECTICUT MENTAL HEALTH CENTER	8,108,644	(8,108,644)		-		. •
CAPITOL REGION MENTAL HEALTH CENTER	345,592			-	-	-
PROFESSIONAL SERVICES	4,780,607	, , ,			•	=
REGIONAL ACTION COUNCILS	750,125			•	37,506	
GENERAL ASSISTANCE MANAGED CARE	70,216,477				3,500,000	
WORKERS' COMPENSATION CLAIMS	5,358,972					
NURSING HOME SCREENING	487,345			-	-	-
SPECIAL POPULATIONS	20,831,527			-	550,000	-
		·				

	CONTINUED					
	AND INITIAL APPROPRIATIONS	APPROPRIATION ADJUSTMENTS	TOTAL APPROPRIATIONS	EXPENDITURES	APPROPR LAPSED	IATIONS CONTINUED
TBI COMMUNITY SERVICES	3,410,760	(3,410,760)	-	-		
TRANSITIONAL YOUTH	3,452,931	(3,452,931)		•		-
INSTITUTE FOR MUNICIPAL AND REGIONAL POLICY JAIL DIVERSION	3,259,819	100,000 (3,259,819)	100,000	•	•	100,000
GRANTS FOR SUBSTANCE ABUSE SERVICES	20,781,501	(20,281,501)	500,000	-	500,000	
GOVERNOR'S PARTNERSHIP TO PROTECT CONNECTICUT'S WORKFORCE	470,475	(446,951)	23,524	•	23,524	
GRANTS FOR MENTAL HEALTH SERVICES EMPLOYMENT OPPORTUNITIES	76,288,281	(75,163,281)	1,125,000	-	750,000	375,000
OFFICE OF THE COMMISSIONER	9,525,615	(9,525,615)	•	•	-	•
PERSONAL SERVICES	40,968	13,384,525	13,425,493	12,706,035	719,458	
OTHER EXPENSES	•	5,762,009	5,762,009	5,356,379	405,630	•
EQUIPMENT HOUSING SUPPORTS AND SERVICES	•	1,000 1,213,693	1,000	1,000		•
MEDICAID REHABILITATION OPTION & SPECIALTY HEALTH CARE PLAN	:	553,165	1,213,693 553,165	1,213,692 151,833	1	401,332
CLINICAL WORK STATIONS		1,290,928	1,290,928	23,279	-	1,267,649
STUDY MENTAL HEALTH NEEDS OF IMMIGRANT CHILDREN	•	50,000	50,000	•	50,000	· · ·
MANAGED SERVICE SYSTEM LEGAL SERVICES	-	6,945,431 399,711	6,945,431	6,945,431	-	•
CONNECTICUT MENTAL HEALTH CENTER		137,630	399,711 137,630	399,711 137,630	-	-
PROFESSIONAL SERVICES	•	811,468	811,468	738,348	73,120	-
REGIONAL ACTION COUNCILS		950,125	950,125	944,436	5,689	-
GENERAL ASSISTANCE MANAGED CARE WORKERS COMPENSATION CLAIMS	156,665	65,182,069 6,158,972	65,338,734	64,565,359	773,375	•
NURSING HOME SCREENING PROGRAM	-	487,345	6,158,972 487,345	5,833,352 487,345	325,620	
SPECIAL POPULATIONS		3,434,724	3,434,724	2,704,238	730,486	٠.
TBI COMMUNITY SERVICES	975,221	662,616	1,637,837	1,400,383	237,454	
TRANSITIONAL YOUTH YEAR 2000 CONVERSION	- 448,101	3,395,656	3,395,656	2,883,755	511,901	-
JAIL DIVERSION	440,101	1,728,395	448,101 1,728,395	143,901 1,686,112	304,200 42,283	
GRANTS FOR SUBSTANCE ABUSE SERVICES	•	19,563,616	19,563,616	19,563,616	72,203	
GOVERNOR'S PARTNERSHIP TO PROTECT CT'S WORKFORCE	-	446,951	446,951	423,427	23,524	-
GRANTS FOR MENTAL HEALTH SERVICES EMPLOYMENT OPPORTUNITIES	•	27,272,093	27,272,093	27,272,093	-	. •
CONNECTICUT VALLEY HOSPITAL	•	2,358,550	2,358,550	2,358,525	25	•
PERSONAL SERVICES	130,547	61,119,018	61,249,565	60,654,766	594,799	-
OTHER EXPENSES	•	9,652,677	9,652,677	9,641,743	10,934	•
DRUG TREATMENT FOR SCHIZOPHRENIA PROFESSIONAL SERVICES	•	1,224,658	1,224,658	1,224,565	93	•
TBI COMMUNITY SERVICES		2,250,000 198,333	2,250,000 198,333	2,249,313 185,614	687 12,719	
WESTERN CONNECTICUT MENTAL HEALTH NETWORK		,,,,,,,,,,,,,,,,,,,,,,,,,,,,,,,,,,,,,,,	,		,	-
PERSONAL SERVICES	51,080	8,063,155	8,114,235	8,025,462	88,773	•
OTHER EXPENSES CORPORATION FOR SUPPORTIVE HOUSING	-	1,308,514 450,000	1,308,514 450,000	1,292,342 450,000	16,172	-
CLINICAL WORK STATIONS		25,160	25,160	25,160		:
MANAGED SERVICE SYSTEM	•	2,061,276	2,061,276	2,061,276	-	• •
PROFESSIONAL SERVICES	•	20,000	20,000	18,647	1,353	<u>-</u>
SPECIAL POPULATIONS TBI COMMUNITY SERVICES	4,841	2,110,945 345,018	2,110,945 349,859	1,945,831 293,006	165,114 5 56,853	•
JAIL DIVERSION	-	742,949	742,949	742,734	215	
GRANTS FOR MENTAL HEALTH SERVICES	-	11,812,176	11,812,176	11,812,176	•	-
EMPLOYMENT OPPORTUNITIES SOUTHEAST MENTAL HEALTH AUTHORITY	•	2,144,167	2,144,167	2,144,167	-	-
SOUTHEAST MENTAL HEALTH AUTHORITY PERSONAL SERVICES	81,620	7,900,736	7,982,356	7,862,071	120,285	_
OTHER EXPENSES		980,705	980,705	933,733	46,972	•
CORPORATION FOR SUPPORTIVE HOUSING	-	81,000	81,000	81,000	-	-
CLINICAL WORK STATIONS MANAGED SERVICE SYSTEM	:	5,200 767,412	5,200 767,412	5,109 767,412	•	91
DRUG TREATMENT FOR SCHIZOPHRENIA		15,000	15,000	9,022	5,978	
PROFESSIONAL SERVICES		7,500	7,500	3,617	3,883	• -
GENERAL ASSISTANCE MANAGED CARE	136	155,549	155,685	155,685	100.000	
SPECIAL POPULATIONS TBI COMMUNITY SERVICES	•	1,973,467 77,760	1,973,467 77,760	1,871,099 67,962	102,368 9,798	· •
JAIL DIVERSION		87,790	87,790	86,937	853	
GRANTS FOR MENTAL HEALTH SERVICES	-	8,098,210	8,098,210	8,097,434	776	-
EMPLOYMENT OPPORTUNITIES DIVER VALLEY SERVICES	-	1,153,176	1,153,176	1,153,176	•	•
RIVER VALLEY SERVICES PERSONAL SERVICES	128,190	5,656,141	5,784,331	5,718,549	65,782	
OTHER EXPENSES		542,036	542,036	534,945	7,091	-
HOUSING SUPPORTS AND SERVICES	-	121,839	121,839	121,839	•	-
CLINICAL WORK STATIONS MANAGED SERVICE SYSTEM	•	48,295	48,295	17,195	-	31,100
MANAGED SERVICE SYSTEM DRUG TREATMENT	•	310,308 20,000	310,308 20,000	310,308 4,587	15,413	-
PROFESSIONAL SERVICES	-	50,000	50,000	46,549	3,451	-
SPECIAL POPULATIONS	•	255,359	255,359	248,508	6,851	-
TBI COMMUNITY SERVICES	•	45,093	45,093	43,813	1,280	-
JAIL DIVERSION GRANTS FOR MENTAL HEALTH SERVICES	•	27,530 3,484,448	27,530 3,484,448	20,858 3,484,448	6,672	-
EMPLOYMENT OPPORTUNITIES		399,848	399,848	399,848		:
CONNECTICUT MENTAL HEALTH CENTER - NEW HAVEN					•	
PERSONAL SERVICES	173,082	10,584,119	10,757,201	10,625,760	131,441	•
OTHER EXPENSES HOUSING SUPPORTS AND SERVICES		3,051,613 124,032	3,051,613 124,032	3,051,601 124,032	12	
CLINICAL WORK STATIONS	•	4,500	4,500	4,500		
MANAGED SERVICE SYSTEM	<u> </u>	579,886	579,886	579,886		

•	CONTINUED					
	AND INITIAL	APPROPRIATION	TOTAL	FURFAIRFFIIRFC	APPROPR	
and the second s	APPROPRIATIONS	ADJUSTMENTS	APPROPRIATIONS	EXPENDITURES	LAPSED	CONTINUED
DRUG TREATMENT FOR SCHIZOPHRENIA	-	620,000	620,000	619,788	Ž12 ,	
CONNECTICUT MENTAL HEALTH CENTER	•	7,836,034	7,836,034	7,827,454	8,580	
PROFESSIONAL SERVICES	-	819,139	819,139	801,766	17,373	•
GENERAL ASSISTANCE MANAGED CARE	. 308	576,972	577,280	565,593	11,687	. •
JAIL DIVERSION GRANTS FOR MENTAL HEALTH SERVICES	-	225,140 5,469,367	225,140 5,469,367	225,110 5,469,367	30	
EMPLOYMENT OPPORTUNITIES		866,241	866,241		-	_
CAPITAL REGION MENTAL HEALTH CENTER		000,211	000,241	000,241		
PERSONAL SERVICES	64,669	8,480,238	8,544,907	8,429,584	115,323	_
OTHER EXPENSES	•	764,099	764,099	763,749	350	
HOUSING SUPPORTS AND SERVICES	-	173,893	173,893	173,893	-	.•
MANAGED SERVICE SYSTEM	-	660,753	660,753	660,753	-	
CAPITOL REGION MENTAL HEALTH CENTER	•	345,592	345,592	345,569	23	-
PROFESSIONAL SERVICES	•	160,000	160,000	160,000	•	-
SPECIAL POPULATIONS	•	4,384,726	4,384,726	4,364,614	20,112	-
TBI COMMUNITY SERVICES	60,603	383,403	444,006	205,481	238,525	•
JAIL DIVERSION		129,963	129,963	129,534	429	. •
GRANTS FOR SUBSTANCE ABUSE SERVICES GRANTS FOR MENTAL HEALTH SERVICES	•	39,096 7,447,937	39,096	39,096 7,447,937	-	. •
EMPLOYMENT OPPORTUNITIES	•	745,987	7,447,937 745,987	7,447,937	• .	•
CEDARCREST HOSPITAL	•	743,507	143,561	143,761	•	-
PERSONAL SERVICES	189,886	16,039,062	16,228,948	15,303,287	925,661	
OTHER EXPENSES	•	2,715,769	2,715,769	2,696,819	18,950	-
DRUG TREATMENT FOR SCHIZOPHRENIA	-	525,000	525,000	406,377	118,623	-
PROFESSIONAL SERVICES	•	685,000	685,000	677,775	7,225	-
SPECIAL POPULATIONS	•	2,241,297	2,241,297	2,199,936	41,361	•
SOUTHWEST CONNECTICUT MENTAL HEALTH SYSTEM	, , , , , , , , , , , , , , , , , , , ,					
PERSONAL SERVICES	101,907	18,594,143	18,696,050	18,589,165	106,885	-
OTHER EXPENSES HOUSING SUPPORTS AND SERVICES	520,859	4,211,174 720,676	4,732,033 720,676	4,678,700 720,676	53,333	•
CLINICAL WORK STATIONS	•	720,676 37,245	720,676 37,245	720,676 37,245	•	-
MANAGED SERVICE SYSTEM	-	1,097,795	1,097,795	1,097,795	-	-
DRUG TREATMENT FOR SCHIZOPHRENIA		1,000,000	1,000,000	986,302	13,698	•
PROFESSIONAL SERVICES		477,500	477,500	413,135	64,365	
GENERAL ASSISTANCE MANAGED CARE	1,865	281,945	283,810	283,810		
SPECIAL POPULATIONS	•	3,003,943	3,003,943	2,956,658	47,285	. •
TBI COMMUNITY SERVICES	-	260,926	260,926	177,838	83,088	•
JAIL DIVERSION	-	262,329	262,329	261,732	597	•
GRANTS FOR SUBSTANCE ABUSE SERVICES	-	233,333	233,333	233,333	-	-
GRANTS FOR MENTAL HEALTH SERVICES EMPLOYMENT OPPORTUNITIES	•	10,967,794	10,967,794	10,967,794	•	
		1,969,383	1,969,383	1,969,383		5,352,304
AGENCY TOTAL	478.289.407					
AGENCY TOTAL	478,289,407	(43,805,413)	434,483,994	411,637,441	17,494,249	3,32,304
PSYCHIATRIC SECURITY REVIEW BOARD	478,289,407	(43,805,413)	434,483,994	411,037,441	17,494,249	3,32,304
·	478 ,2 89,407 249,826	(43,805,413)			•	3,332,304
PSYCHIATRIC SECURITY REVIEW BOARD			250,142 50,522	247,739 47,537	2,403 2,985	
PSYCHIATRIC SECURITY REVIEW BOARD PERSONAL SERVICES OTHER EXPENSES EQUIPMENT	249,826 50,522 1,000		250,142 50,522 1,000	247,739	2,403	5,532,504 - -
PSYCHIATRIC SECURITY REVIEW BOARD PERSONAL SERVICES OTHER EXPENSES EQUIPMENT AGENCY TOTAL	249,826 50,522 1,000 301,348	316 - - - 316	250,142 50,522 1,000 301,664	247,739 47,537 1,000 296,276	2,403 2,985 - 5,388	-
PSYCHIATRIC SECURITY REVIEW BOARD PERSONAL SERVICES OTHER EXPENSES EQUIPMENT	249,826 50,522 1,000	316	250,142 50,522 1,000	247,739 47,537 1,000	2,403 2,985	8,709,741
PSYCHIATRIC SECURITY REVIEW BOARD PERSONAL SERVICES OTHER EXPENSES EQUIPMENT AGENCY TOTAL TOTAL HEALTH AND HOSPITALS	249,826 50,522 1,000 301,348	316 - - - 316	250,142 50,522 1,000 301,664	247,739 47,537 1,000 296,276	2,403 2,985 - 5,388	
PSYCHIATRIC SECURITY REVIEW BOARD PERSONAL SERVICES OTHER EXPENSES EQUIPMENT AGENCY TOTAL TOTAL HEALTH AND HOSPITALS TRANSPORTATION	249,826 50,522 1,000 301,348	316 - - - 316	250,142 50,522 1,000 301,664	247,739 47,537 1,000 296,276	2,403 2,985 - 5,388	
PSYCHIATRIC SECURITY REVIEW BOARD PERSONAL SERVICES OTHER EXPENSES EQUIPMENT AGENCY TOTAL TOTAL HEALTH AND HOSPITALS	249,826 50,522 1,000 301,348	316 - - - 316	250,142 50,522 1,000 301,664	247,739 47,537 1,000 296,276	2,403 2,985 - 5,388	
PSYCHIATRIC SECURITY REVIEW BOARD PERSONAL SERVICES OTHER EXPENSES EQUIPMENT AGENCY TOTAL TOTAL HEALTH AND HOSPITALS TRANSPORTATION DEPARTMENT OF TRANSPORTATION TRANSPORTATION STRATEGY BOARD	249,826 50,522 1,000 301,348	316 - - - 316	250,142 50,522 1,000 301,664	247,739 47,537 1,000 296,276	2,403 2,985 - 5,388	
PSYCHIATRIC SECURITY REVIEW BOARD PERSONAL SERVICES OTHER EXPENSES EQUIPMENT AGENCY TOTAL TOTAL HEALTH AND HOSPITALS TRANSPORTATION DEPARTMENT OF TRANSPORTATION TRANSPORTATION STRATEGY BOARD DIAL-A-RIDE/JOBS TRANSPORTATION	249,826 50,522 1,000 301,348 1,265,549,976	316 	250,142 50,522 1,000 301,664 1,229,505,994	247,739 47,537 1,000 296,276 1,198,334,861	2,403 2,985 - 5,388	8,709,741
PSYCHIATRIC SECURITY REVIEW BOARD PERSONAL SERVICES OTHER EXPENSES EQUIPMENT AGENCY TOTAL TOTAL HEALTH AND HOSPITALS TRANSPORTATION DEPARTMENT OF TRANSPORTATION TRANSPORTATION STRATEGY BOARD DIAL-A-RIDE/JOBS TRANSPORTATION TOWN AID ROAD GRANTS	249,826 50,522 1,000 301,348 1,265,549,976 47,044,264 1,881,771 35,000,000	316 - 316 (36,043,982) (29,200,000) (1,881,771) (143,201)	250,142 50,522 1,000 301,664 1,229,505,994 17,844,264 34,856,799	247,739 47,537 1,000 296,276 1,198,334,861 2,796,472 34,856,799	2,403 2,985 - 5,388	8,709,741 15,047,792
PSYCHIATRIC SECURITY REVIEW BOARD PERSONAL SERVICES OTHER EXPENSES EQUIPMENT AGENCY TOTAL TOTAL HEALTH AND HOSPITALS TRANSPORTATION DEPARTMENT OF TRANSPORTATION TRANSPORTATION STRATEGY BOARD DIAL-A-RIDE/JOBS TRANSPORTATION TOWN AID ROAD GRANTS AGENCY TOTAL	249,826 50,522 1,000 301,348 1,265,549,976 47,044,264 1,881,771 35,000,000 83,926,035	(36,043,982) (29,200,000) (1,881,771) (143,201) (31,224,972)	250,142 50,522 1,000 301,664 1,229,505,994 17,844,264 34,856,799 52,701,063	247,739 47,537 1,000 296,276 1,198,334,861 2,796,472 34,856,799 37,653,271	2,403 2,985 - 5,388	8,709,741 15,047,792 15,047,792
PSYCHIATRIC SECURITY REVIEW BOARD PERSONAL SERVICES OTHER EXPENSES EQUIPMENT AGENCY TOTAL TOTAL HEALTH AND HOSPITALS TRANSPORTATION DEPARTMENT OF TRANSPORTATION TRANSPORTATION STRATEGY BOARD DIAL-A-RIDE/JOBS TRANSPORTATION TOWN AID ROAD GRANTS	249,826 50,522 1,000 301,348 1,265,549,976 47,044,264 1,881,771 35,000,000	316 - 316 (36,043,982) (29,200,000) (1,881,771) (143,201)	250,142 50,522 1,000 301,664 1,229,505,994 17,844,264 34,856,799	247,739 47,537 1,000 296,276 1,198,334,861 2,796,472 34,856,799	2,403 2,985 - 5,388	8,709,741 15,047,792
PSYCHIATRIC SECURITY REVIEW BOARD PERSONAL SERVICES OTHER EXPENSES EQUIPMENT AGENCY TOTAL TOTAL HEALTH AND HOSPITALS TRANSPORTATION DEPARTMENT OF TRANSPORTATION TRANSPORTATION STRATEGY BOARD DIAL-A-RIDE/JOBS TRANSPORTATION TOWN AID ROAD GRANTS AGENCY TOTAL TOTAL TRANSPORTATION	249,826 50,522 1,000 301,348 1,265,549,976 47,044,264 1,881,771 35,000,000 83,926,035	(36,043,982) (29,200,000) (1,881,771) (143,201) (31,224,972)	250,142 50,522 1,000 301,664 1,229,505,994 17,844,264 34,856,799 52,701,063	247,739 47,537 1,000 296,276 1,198,334,861 2,796,472 34,856,799 37,653,271	2,403 2,985 - 5,388	8,709,741 15,047,792 15,047,792
PSYCHIATRIC SECURITY REVIEW BOARD PERSONAL SERVICES OTHER EXPENSES EQUIPMENT AGENCY TOTAL TOTAL HEALTH AND HOSPITALS TRANSPORTATION DEPARTMENT OF TRANSPORTATION TRANSPORTATION STRATEGY BOARD DIAL-A-RIDE/JOBS TRANSPORTATION TOWN AID ROAD GRANTS AGENCY TOTAL TOTAL TRANSPORTATION HUMAN SERVICES	249,826 50,522 1,000 301,348 1,265,549,976 47,044,264 1,881,771 35,000,000 83,926,035	(36,043,982) (29,200,000) (1,881,771) (143,201) (31,224,972)	250,142 50,522 1,000 301,664 1,229,505,994 17,844,264 34,856,799 52,701,063	247,739 47,537 1,000 296,276 1,198,334,861 2,796,472 34,856,799 37,653,271	2,403 2,985 - 5,388	8,709,741 15,047,792 15,047,792
PSYCHIATRIC SECURITY REVIEW BOARD PERSONAL SERVICES OTHER EXPENSES EQUIPMENT AGENCY TOTAL TOTAL HEALTH AND HOSPITALS TRANSPORTATION DEPARTMENT OF TRANSPORTATION TRANSPORTATION STRATEGY BOARD DIAL-A-RIDE/JOBS TRANSPORTATION TOWN AID ROAD GRANTS AGENCY TOTAL TOTAL TRANSPORTATION HUMAN SERVICES DEPARTMENT OF SOCIAL SERVICES	249,826 50,522 1,000 301,348 1,265,549,976 47,044,264 1,881,771 35,000,000 83,926,035	(36,043,982) (29,200,000) (1,881,771) (143,201) (31,224,972)	250,142 50,522 1,000 301,664 1,229,505,994 17,844,264 34,856,799 52,701,063	247,739 47,537 1,000 296,276 1,198,334,861 2,796,472 34,856,799 37,653,271	2,403 2,985 - 5,388	8,709,741 15,047,792 15,047,792
PSYCHIATRIC SECURITY REVIEW BOARD PERSONAL SERVICES OTHER EXPENSES EQUIPMENT AGENCY TOTAL TOTAL HEALTH AND HOSPITALS TRANSPORTATION DEPARTMENT OF TRANSPORTATION TRANSPORTATION STRATEGY BOARD DIAL-A-RIDEJOBS TRANSPORTATION TOWN AID ROAD GRANTS AGENCY TOTAL TOTAL TRANSPORTATION HUMAN SERVICES DEPARTMENT OF SOCIAL SERVICES PERSONAL SERVICES	249,826 50,522 1,000 301,348 1,265,549,976 47,044,264 1,881,771 35,000,000 83,926,035 83,926,035	(36,043,982) (29,200,000) (1,881,771) (143,201) (31,224,972)	250,142 50,522 1,000 301,664 1,229,505,994 17,844,264 34,856,799 52,701,063	247,739 47,537 1,000 296,276 1,198,334,861 2,796,472 34,856,799 37,653,271	2,403 2,985 - 5,388	8,709,741 15,047,792 15,047,792
PSYCHIATRIC SECURITY REVIEW BOARD PERSONAL SERVICES OTHER EXPENSES EQUIPMENT AGENCY TOTAL TOTAL HEALTH AND HOSPITALS TRANSPORTATION DEPARTMENT OF TRANSPORTATION TRANSPORTATION STRATEGY BOARD DIAL-A-RIDE/JOBS TRANSPORTATION TOWN AID ROAD GRANTS AGENCY TOTAL TOTAL TRANSPORTATION HUMAN SERVICES DEPARTMENT OF SOCIAL SERVICES PERSONAL SERVICES OTHER EXPENSES	249,826 50,522 1,000 301,348 1,265,549,976 47,044,264 1,881,771 15,000,000 83,926,035 83,926,035	(36,043,982) (29,200,000) (1,881,771) (143,201) (31,224,972)	250,142 50,522 1,000 301,664 1,229,505,994 17,844,264 34,856,799 52,701,063	247,739 47,537 1,000 296,276 1,198,334,861 2,796,472 34,856,799 37,653,271 37,653,271	2,403 2,985 5,388 22,461,392	8,709,741 15,047,792 15,047,792
PSYCHIATRIC SECURITY REVIEW BOARD PERSONAL SERVICES OTHER EXPENSES EQUIPMENT AGENCY TOTAL TOTAL HEALTH AND HOSPITALS TRANSPORTATION DEPARTMENT OF TRANSPORTATION TRANSPORTATION STRATEGY BOARD DIAL-A-RIDE/JOBS TRANSPORTATION TOWN AID ROAD GRANTS AGENCY TOTAL TOTAL TRANSPORTATION HUMAN SERVICES DEPARTMENT OF SOCIAL SERVICES PERSONAL SERVICES OTHER EXPENSES EQUIPMENT	249,826 50,522 1,000 301,348 1,265,549,976 47,044,264 1,881,771 35,000,000 83,926,035 83,926,035	(36,043,982) (29,200,000) (1,881,771) (143,201) (31,224,972) (31,224,972)	250,142 50,522 1,000 301,664 1,229,505,994 17,844,264 34,856,799 52,701,063 52,701,063	247,739 47,537 1,000 296,276 1,198,334,861 2,796,472 34,856,799 37,653,271 37,653,271 106,917,671 49,346,000 1,000	2,403 2,985 5,388 22,461,392	8,709,741 15,047,792 15,047,792 15,047,792
PSYCHIATRIC SECURITY REVIEW BOARD PERSONAL SERVICES OTHER EXPENSES EQUIPMENT AGENCY TOTAL TOTAL HEALTH AND HOSPITALS TRANSPORTATION DEPARTMENT OF TRANSPORTATION TRANSPORTATION STRATEGY BOARD DIAL-A-RIDE/JOBS TRANSPORTATION TOWN AID ROAD GRANTS AGENCY TOTAL TOTAL TRANSPORTATION HUMAN SERVICES DEPARTMENT OF SOCIAL SERVICES PERSONAL SERVICES OTHER EXPENSES EQUIPMENT FINANCIAL MANAGEMENT REPORTING	249,826 50,522 1,000 301,348 1,265,549,976 47,044,264 1,881,771 35,000,000 83,926,035 83,926,035 113,182,331 49,370,968 1,000 56,786	(36,043,982) (29,200,000) (1,881,771) (143,201) (31,224,972) (31,224,972)	250,142 50,522 1,000 301,664 1,229,505,994 17,844,264 34,856,799 52,701,063 52,701,063	247,739 47,537 1,000 296,276 1,198,334,861 2,796,472 34,856,799 37,653,271 37,653,271 106,917,671 49,346,000 1,000 52,308	2,403 2,985 5,388 22,461,392	8,709,741 15,047,792 15,047,792 15,047,792
PSYCHIATRIC SECURITY REVIEW BOARD PERSONAL SERVICES OTHER EXPENSES EQUIPMENT AGENCY TOTAL TOTAL HEALTH AND HOSPITALS TRANSPORTATION DEPARTMENT OF TRANSPORTATION TRANSPORTATION STRATEGY BOARD DIAL-A-RIDE/JOBS TRANSPORTATION TOWN AID ROAD GRANTS AGENCY TOTAL TOTAL TRANSPORTATION HUMAN SERVICES DEPARTMENT OF SOCIAL SERVICES PERSONAL SERVICES OTHER EXPENSES EQUIPMENT FINANCIAL MANAGEMENT REPORTING HUSKY OUTREACH AND DATA COLLECTION	249,826 50,522 1,000 301,348 1,265,549,976 47,044,264 1,881,771 35,000,000 83,926,035 83,926,035 113,182,331 49,370,968 1,000 56,786 5,475,060	(36,043,982) (29,200,000) (1,881,771) (143,201) (31,224,972) (31,224,972)	250,142 50,522 1,000 301,664 1,229,505,994 17,844,264 34,856,799 52,701,063 52,701,063	247,739 47,537 1,000 296,276 1,198,334,861 2,796,472 34,856,799 37,653,271 37,653,271 106,917,671 49,346,000 1,000 52,308 4,444,181	2,403 2,985 5,388 22,461,392	15,047,792 15,047,792 15,047,792
PSYCHIATRIC SECURITY REVIEW BOARD PERSONAL SERVICES OTHER EXPENSES EQUIPMENT AGENCY TOTAL TOTAL HEALTH AND HOSPITALS TRANSPORTATION DEPARTMENT OF TRANSPORTATION TRANSPORTATION STRATEGY BOARD DIAL-A-RIDEJIOBS TRANSPORTATION TOWN AID ROAD GRANTS AGENCY TOTAL TOTAL TRANSPORTATION HUMAN SERVICES DEPARTMENT OF SOCIAL SERVICES PERSONAL SERVICES OTHER EXPENSES EQUIPMENT FINANCIAL MANAGEMENT REPORTING HUSKY OUTREACH AND DATA COLLECTION WORK PERFORMANCE BONUS	249,826 50,522 1,000 301,348 1,265,549,976 47,044,264 1,881,771 35,000,000 83,926,035 83,926,035 113,182,331 49,370,968 1,000 56,786 5,475,060 2,600,000	(36,043,982) (29,200,000) (1,881,771) (143,201) (31,224,972) (31,224,972)	250,142 50,522 1,000 301,664 1,229,505,994 17,844,264 34,856,799 52,701,063 52,701,063 107,941,071 52,644,087 1,000 56,786 5,475,060 2,600,000	247,739 47,537 1,000 296,276 1,198,334,861 2,796,472 34,856,799 37,653,271 37,653,271 106,917,671 49,346,000 1,000 52,308 4,444,181 1,260,986	1,023,400 1,678,223 4,478 1,030,879 104,014	8,709,741 15,047,792 15,047,792 15,047,792
PSYCHIATRIC SECURITY REVIEW BOARD PERSONAL SERVICES OTHER EXPENSES EQUIPMENT AGENCY TOTAL TOTAL HEALTH AND HOSPITALS TRANSPORTATION DEPARTMENT OF TRANSPORTATION TRANSPORTATION STRATEGY BOARD DIAL-A-RIDEJOBS TRANSPORTATION TOWN AID ROAD GRANTS AGENCY TOTAL TOTAL TRANSPORTATION HUMAN SERVICES DEPARTMENT OF SOCIAL SERVICES PERSONAL SERVICES OTHER EXPENSES EQUIPMENT FINANCIAL MANAGEMENT REPORTING HUSKY OUTREACH AND DATA COLLECTION WORK PERFORMANCE BONUS INDEPENDENT LIVING CENTER - ADMINISTRATION	249,826 50,522 1,000 301,348 1,265,549,976 47,044,264 1,881,771 35,000,000 83,926,035 83,926,035 113,182,331 49,370,968 1,000 56,786 5,475,060 2,600,000 24,388	(36,043,982) (29,200,000) (1,881,771) (143,201) (31,224,972) (31,224,972)	250,142 50,522 1,000 301,664 1,229,505,994 17,844,264 34,856,799 52,701,063 52,701,063 107,941,071 52,644,087 1,000 56,786 5,475,060 2,600,000 24,388	247,739 47,537 1,000 296,276 1,198,334,861 2,796,472 34,856,799 37,653,271 37,653,271 106,917,671 49,346,000 1,000 52,308 4,444,181 1,260,986 23,764	2,403 2,985 5,388 22,461,392 1,023,400 1,678,223 4,478 1,030,879 104,014 624	15,047,792 15,047,792 15,047,792
PSYCHIATRIC SECURITY REVIEW BOARD PERSONAL SERVICES OTHER EXPENSES EQUIPMENT AGENCY TOTAL TOTAL HEALTH AND HOSPITALS TRANSPORTATION DEPARTMENT OF TRANSPORTATION TRANSPORTATION STRATEGY BOARD DIAL-A-RIDEJIOBS TRANSPORTATION TOWN AID ROAD GRANTS AGENCY TOTAL TOTAL TRANSPORTATION HUMAN SERVICES DEPARTMENT OF SOCIAL SERVICES PERSONAL SERVICES OTHER EXPENSES EQUIPMENT FINANCIAL MANAGEMENT REPORTING HUSKY OUTREACH AND DATA COLLECTION WORK PERFORMANCE BONUS	249,826 50,522 1,000 301,348 1,265,549,976 47,044,264 1,881,771 35,000,000 83,926,035 83,926,035 113,182,331 49,370,968 1,000 56,786 5,475,060 2,600,000 24,388 227,016	(29,200,000) (1,881,771) (143,201) (31,224,972) (5,241,260) 3,273,119	250,142 50,522 1,000 301,664 1,229,505,994 17,844,264 34,856,799 52,701,063 107,941,071 52,644,087 1,000 56,786 5,475,060 2,600,000 24,388 227,016	247,739 47,537 1,000 296,276 1,198,334,861 2,796,472 34,856,799 37,653,271 37,653,271 106,917,671 49,346,000 1,000 52,308 4,444,181 1,260,986 23,764 215,665	2,403 2,985 5,388 22,461,392 1,023,400 1,678,223 4,478 1,030,879 104,014 624 11,351	15,047,792 15,047,792 15,047,792
PSYCHIATRIC SECURITY REVIEW BOARD PERSONAL SERVICES OTHER EXPENSES EQUIPMENT AGENCY TOTAL TOTAL HEALTH AND HOSPITALS TRANSPORTATION DEPARTMENT OF TRANSPORTATION TRANSPORTATION STRATEGY BOARD DIAL-A-RIDE/JOBS TRANSPORTATION TOWN AID ROAD GRANTS AGENCY TOTAL TOTAL TRANSPORTATION HUMAN SERVICES DEPARTMENT OF SOCIAL SERVICES PERSONAL SERVICES OTHER EXPENSES EQUIPMENT FINANCIAL MANAGEMENT REPORTING HUSKY OUTREACH AND DATA COLLECTION WORK PERFORMANCE BONUS INDEPENDENT LIVING CENTER - ADMINISTRATION ANTI-HUNGER PROGRAMS	249,826 50,522 1,000 301,348 1,265,549,976 47,044,264 1,881,771 35,000,000 83,926,035 83,926,035 113,182,331 49,370,968 1,000 56,786 5,475,060 2,600,000 24,388 227,016 218,484	(36,043,982) (29,200,000) (1,881,771) (143,201) (31,224,972) (31,224,972) (5,241,260) 3,273,119	250,142 50,522 1,000 301,664 1,229,505,994 17,844,264 34,856,799 52,701,063 52,701,063 107,941,071 52,644,087 1,000 56,786 5,475,060 2,600,000 24,388 227,016 210,924	247,739 47,537 1,000 296,276 1,198,334,861 2,796,472 34,856,799 37,653,271 37,653,271 106,917,671 49,346,000 1,000 52,308 4,444,181 1,260,986 23,764 215,665 184,837	2,403 2,985 5,388 22,461,392 1,023,400 1,678,223 4,478 1,030,879 104,014 624 11,351 26,087	15,047,792 15,047,792 15,047,792
PSYCHIATRIC SECURITY REVIEW BOARD PERSONAL SERVICES OTHER EXPENSES EQUIPMENT AGENCY TOTAL TOTAL HEALTH AND HOSPITALS TRANSPORTATION DEPARTMENT OF TRANSPORTATION TRANSPORTATION STRATEGY BOARD DIAL-A-RIDE/JOBS TRANSPORTATION TOWN AID ROAD GRANTS AGENCY TOTAL TOTAL TRANSPORTATION HUMAN SERVICES DEPARTMENT OF SOCIAL SERVICES PERSONAL SERVICES OTHER EXPENSES EQUIPMENT FINANCIAL MANAGEMENT REPORTING HUSKY OUTREACH AND DATA COLLECTION WORK PERFORMANCE BONUS INDEPENDENT LIVING CENTER - ADMINISTRATION ANTI-HUNGER PROGRAMS GENETIC TESTS IN PATERNITY ACTIONS	249,826 50,522 1,000 301,348 1,265,549,976 47,044,264 1,881,771 35,000,000 83,926,035 83,926,035 113,182,331 49,370,968 1,000 56,786 5,475,060 2,600,000 24,388 227,016	(29,200,000) (1,881,771) (143,201) (31,224,972) (5,241,260) 3,273,119	250,142 50,522 1,000 301,664 1,229,505,994 17,844,264 34,856,799 52,701,063 107,941,071 52,644,087 1,000 56,786 5,475,060 2,600,000 24,388 227,016	247,739 47,537 1,000 296,276 1,198,334,861 2,796,472 34,856,799 37,653,271 37,653,271 106,917,671 49,346,000 1,000 52,308 4,444,181 1,260,986 23,764 215,665 184,837 1,158,162	1,023,400 1,678,223 4,478 1,030,879 104,014 624 11,351 26,087 77,065	15,047,792 15,047,792 15,047,792
PSYCHIATRIC SECURITY REVIEW BOARD PERSONAL SERVICES OTHER EXPENSES EQUIPMENT AGENCY TOTAL TOTAL HEALTH AND HOSPITALS TRANSPORTATION DEPARTMENT OF TRANSPORTATION TRANSPORTATION STRATEGY BOARD DIAL-A-RIDE/JOBS TRANSPORTATION TOWN AID ROAD GRANTS AGENCY TOTAL TOTAL TRANSPORTATION HUMAN SERVICES DEPARTMENT OF SOCIAL SERVICES PERSONAL SERVICES OTHER EXPENSES EQUIPMENT FINANCIAL MANAGEMENT REPORTING HUSKY OUTREACH AND DATA COLLECTION WORK PERFORMANCE BONUS INDEPENDENT LIVING CENTER - ADMINISTRATION ANTI-HUNGER PROGRAMS GENETIC TESTS IN PATERNITY ACTIONS STATE FOOD STAMP SUPPLEMENT	249,826 50,522 1,000 301,348 1,265,549,976 47,044,264 1,881,771 35,000,000 83,926,035 83,926,035 113,182,331 49,370,968 1,000 56,786 5,475,060 2,600,000 24,388 227,016 218,484 1,370,502	(36,043,982) (29,200,000) (1,881,771) (143,201) (31,224,972) (31,224,972) (5,241,260) 3,273,119	250,142 50,522 1,000 301,664 1,229,505,994 17,844,264 34,856,799 52,701,063 52,701,063 107,941,071 52,644,087 1,000 56,786 5,475,060 2,600,000 24,388 227,016 210,924 1,235,227	247,739 47,537 1,000 296,276 1,198,334,861 2,796,472 34,856,799 37,653,271 37,653,271 106,917,671 49,346,000 1,000 52,308 4,444,181 1,260,986 23,764 215,665 184,837	2,403 2,985 5,388 22,461,392 1,023,400 1,678,223 4,478 1,030,879 104,014 624 11,351 26,087	15,047,792 15,047,792 15,047,792
PSYCHIATRIC SECURITY REVIEW BOARD PERSONAL SERVICES OTHER EXPENSES EQUIPMENT AGENCY TOTAL TOTAL HEALTH AND HOSPITALS TRANSPORTATION DEPARTMENT OF TRANSPORTATION TRANSPORTATION STRATEGY BOARD DIAL-A-RIDEJIOBS TRANSPORTATION TOWN AID ROAD GRANTS AGENCY TOTAL TOTAL TRANSPORTATION HUMAN SERVICES DEPARTMENT OF SOCIAL SERVICES PERSONAL SERVICES OTHER EXPENSES EQUIPMENT FINANCIAL MANAGEMENT REPORTING HUSKY OUTREACH AND DATA COLLECTION WORK PERFORMANCE BONUS INDEPENDENT LIVING CENTER - ADMINISTRATION ANTI-HUNGER PROGRAMS GENETIC TESTS IN PATERNITY ACTIONS STATE FOOD STAMP SUPPLEMENT DAY CARE PROJECTS	249,826 50,522 1,000 301,348 1,265,549,976 47,044,264 1,881,771 35,000,000 83,926,035 83,926,035 113,182,331 49,370,968 1,000 56,786 5,475,060 2,600,000 24,388 227,016 218,484 1,370,502 490,533	(36,043,982) (29,200,000) (1,881,771) (143,201) (31,224,972) (31,224,972) (5,241,260) 3,273,119	250,142 50,522 1,000 301,664 1,229,505,994 17,844,264 34,856,799 52,701,063 52,701,063 107,941,071 52,644,087 1,000 56,786 5,475,060 2,600,000 24,388 227,016 210,924 1,235,227 490,533	247,739 47,537 1,000 296,276 1,198,334,861 2,796,472 34,856,799 37,653,271 37,653,271 106,917,671 49,346,000 1,000 52,308 4,444,181 1,260,986 23,764 215,665 184,837 1,158,162 466,006	1,023,400 1,678,223 4,478 1,030,879 104,014 624 11,351 26,087 77,065 24,527	15,047,792 15,047,792 15,047,792
PSYCHIATRIC SECURITY REVIEW BOARD PERSONAL SERVICES OTHER EXPENSES EQUIPMENT AGENCY TOTAL TOTAL HEALTH AND HOSPITALS TRANSPORTATION DEPARTMENT OF TRANSPORTATION TRANSPORTATION STRATEGY BOARD DIAL-A-RIDE/JOBS TRANSPORTATION TOWN AID ROAD GRANTS AGENCY TOTAL TOTAL TRANSPORTATION HUMAN SERVICES DEPARTMENT OF SOCIAL SERVICES PERSONAL SERVICES OTHER EXPENSES EQUIPMENT FINANCIAL MANAGEMENT REPORTING HUSKY OUTREACH AND DATA COLLECTION WORK PERFORMANCE BONUS INDEPENDENT LIVING CENTER - ADMINISTRATION ANTI-HUNGER PROGRAMS GENETIC TESTS IN PATERNITY ACTIONS STATE FOOD STAMP SUPPLEMENT DAY CARE PROJECTS COMMISSION ON AGING INFORMATION TECHNOLOGY SERVICES HUSKY PROGRAM	249,826 50,522 1,000 301,348 1,265,549,976 47,044,264 1,881,771 35,000,000 83,926,035 83,926,035 113,182,331 49,370,968 1,000 56,786 5,475,060 2,600,000 24,388 227,016 218,484 1,370,502 490,533 266,970	(29,200,000) (1,881,771) (143,201) (31,224,972) (5,241,260) 3,273,119 	250,142 50,522 1,000 301,664 1,229,505,994 17,844,264 34,856,799 52,701,063 52,701,063 52,701,063 52,701,063 2,600,000 24,388 227,016 210,924 1,235,227 490,533 266,970 46,682,926	247,739 47,537 1,000 296,276 1,198,334,861 2,796,472 34,856,799 37,653,271 37,653,271 106,917,671 49,346,000 1,000 52,308 4,444,181 1,260,986 23,764 215,665 184,837 1,158,162 466,006 202,450	1,023,400 1,678,223 4,478 1,030,879 104,014 624 11,351 26,087 77,065 24,527 64,520	15,047,792 15,047,792 15,047,792
PSYCHIATRIC SECURITY REVIEW BOARD PERSONAL SERVICES OTHER EXPENSES EQUIPMENT AGENCY TOTAL TOTAL HEALTH AND HOSPITALS TRANSPORTATION DEPARTMENT OF TRANSPORTATION TRANSPORTATION STRATEGY BOARD DIAL-A-RIDE/JOBS TRANSPORTATION TOWN AID ROAD GRANTS AGENCY TOTAL TOTAL TRANSPORTATION HUMAN SERVICES DEPARTMENT OF SOCIAL SERVICES PERSONAL SERVICES OTHER EXPENSES EQUIPMENT FINANCIAL MANAGEMENT REPORTING HUSKY OUTREACH AND DATA COLLECTION WORK PERFORMANCE BONUS INDEPENDENT LIVING CENTER - ADMINISTRATION ANTI-HUNGER PROGRAMS GENETIC TESTS IN PATERNITY ACTIONS STATE FOOD STAMP SUPPLEMENT DAY CARE PROJECTS COMMISSION ON AGING INFORMATION TECHNOLOGY SERVICES HUSKY PROGRAM VOCATIONAL REHABILITATION	249,826 50,522 1,000 301,348 1,265,549,976 47,044,264 1,881,771 35,000,000 83,926,035 83,926,035 113,182,331 49,370,968 1,000 56,786 5,475,060 2,600,000 24,388 227,016 218,484 1,370,502 490,533 266,970 48,939,596 17,991,470 7,068,478	(36,043,982) (29,200,000) (1,881,771) (143,201) (31,224,972) (31,224,972) (5,241,260) 3,273,119 - - (7,560) (135,275) - (2,256,670) (272,901)	250,142 50,522 1,000 301,664 1,229,505,994 17,844,264 34,856,799 52,701,063 52,701,063 52,701,063 52,701,063 2,600,000 24,388 227,016 210,924 1,235,227 490,533 266,970 46,682,926	247,739 47,537 1,000 296,276 1,198,334,861 2,796,472 34,856,799 37,653,271 37,653,271 37,653,271 106,917,671 49,346,000 1,000 52,308 4,444,181 1,260,986 23,764 215,665 184,837 1,158,162 466,006 202,450 46,349,584	1,023,400 1,678,223 4,478 1,030,879 104,014 624 11,351 26,087 77,065 24,527 64,520 333,342	15,047,792 15,047,792 15,047,792
PSYCHIATRIC SECURITY REVIEW BOARD PERSONAL SERVICES OTHER EXPENSES EQUIPMENT AGENCY TOTAL TOTAL HEALTH AND HOSPITALS TRANSPORTATION DEPARTMENT OF TRANSPORTATION TRANSPORTATION STRATEGY BOARD DIAL-A-RIDEJIOBS TRANSPORTATION TOWN AID ROAD GRANTS AGENCY TOTAL TOTAL TRANSPORTATION HUMAN SERVICES DEPARTMENT OF SOCIAL SERVICES PERSONAL SERVICES OTHER EXPENSES EQUIPMENT FINANCIAL MANAGEMENT REPORTING HUSKY OUTREACH AND DATA COLLECTION WORK PERFORMANCE BONUS INDEPENDENT LIVING CENTER - ADMINISTRATION ANTI-HUNGER PROGRAMS GENETIC TESTS IN PATERNITY ACTIONS STATE FOOD STAMP SUPPLEMENT DAY CARE PROJECTS COMMISSION ON AGING INFORMATION TECHNOLOGY SERVICES HUSKY PROGRAM VOCATIONAL REHABILITATION MEDICAID	249,826 50,522 1,000 301,348 1,265,549,976 47,044,264 1,881,771 35,000,000 83,926,035 83,926,035 113,182,331 49,370,968 1,000 56,786 5,475,060 2,600,000 24,388 227,016 218,484 1,370,502 490,533 266,970 48,939,596 17,991,470 7,068,478 2,454,317,778	(36,043,982) (29,200,000) (1,881,771) (143,201) (31,224,972) (5,241,260) 3,273,119 - (7,560) (135,275) - (2,256,670) (272,901) - 93,544,540	250,142 50,522 1,000 301,664 1,229,505,994 17,844,264 34,856,799 52,701,063 52,701,063 52,701,063 2,600,000 24,388 227,016 210,924 1,235,227 490,533 266,970 46,682,926 17,718,569 7,068,478 2,547,862,318	247,739 47,537 1,000 296,276 1,198,334,861 2,796,472 34,856,799 37,653,271 37,653,271 37,653,271 106,917,671 49,346,000 1,000 52,308 4,444,181 1,260,986 23,764 215,665 184,837 1,158,162 466,006 202,450 46,349,584 17,711,522 7,066,274 2,547,092,318	1,023,400 1,678,223 4,478 1,030,879 104,014 624 11,351 26,087 77,065 24,527 64,520 333,342 7,047	15,047,792 15,047,792 15,047,792 1,619,864
PSYCHIATRIC SECURITY REVIEW BOARD PERSONAL SERVICES OTHER EXPENSES EQUIPMENT AGENCY TOTAL TOTAL HEALTH AND HOSPITALS TRANSPORTATION DEPARTMENT OF TRANSPORTATION TRANSPORTATION STRATEGY BOARD DIAL-A-RIDEJOBS TRANSPORTATION TOWN AID ROAD GRANTS AGENCY TOTAL TOTAL TRANSPORTATION HUMAN SERVICES DEPARTMENT OF SOCIAL SERVICES PERSONAL SERVICES OTHER EXPENSES EQUIPMENT FINANCIAL MANAGEMENT REPORTING HUSKY OUTREACH AND DATA COLLECTION WORK PERFORMANCE BONUS INDEPENDENT LIVING CENTER - ADMINISTRATION ANTI-HUNGER PROGRAMS GENETIC TESTS IN PATERNITY ACTIONS STATE FOOD STAMP SUPPLEMENT DAY CARE PROJECTS COMMISSION ON AGING INFORMATION TECHNOLOGY SERVICES HUSKY PROGRAM VOCATIONAL REHABILITATION MEDICAID LIFESTAR HELICOPTER	249,826 50,522 1,000 301,348 1,265,549,976 47,044,264 1,881,771 35,000,000 83,926,035 83,926,035 113,182,331 49,370,968 1,000 56,786 5,475,060 2,600,000 24,388 227,016 218,484 1,370,502 490,533 266,970 48,939,996 17,991,470 7,068,478 2,454,317,778 1,000,000	(29,200,000) (1,881,771) (143,201) (31,224,972) (31,224,972) (5,241,260) 3,273,119 (7,560) (135,275) (2,256,670) (272,901) 93,544,540 (100,000)	250,142 50,522 1,000 301,664 1,229,505,994 17,844,264 34,856,799 52,701,063 52,701,063 107,941,071 52,644,087 1,000 56,786 5,475,060 2,600,000 24,388 227,016 210,924 1,235,227 490,533 266,970 46,682,926 17,718,569 7,068,478 2,547,862,318 900,000	247,739 47,537 1,000 296,276 1,198,334,861 2,796,472 34,856,799 37,653,271 37,653,271 37,653,271 106,917,671 49,346,000 1,000 52,308 4,444,181 1,260,986 23,764 215,665 184,837 1,158,162 466,006 202,450 46,349,584 17,711,522 7,066,274 2,547,092,318 900,000	1,023,400 1,678,223 4,478 1,030,879 104,014 624 11,351 26,087 77,065 24,527 64,520 333,342 7,047 2,204	15,047,792 15,047,792 15,047,792 15,047,792
PSYCHIATRIC SECURITY REVIEW BOARD PERSONAL SERVICES OTHER EXPENSES EQUIPMENT AGENCY TOTAL TOTAL HEALTH AND HOSPITALS TRANSPORTATION DEPARTMENT OF TRANSPORTATION TRANSPORTATION STRATEGY BOARD DIAL-A-RIDE/JOBS TRANSPORTATION TOWN AID ROAD GRANTS AGENCY TOTAL TOTAL TRANSPORTATION HUMAN SERVICES DEPARTMENT OF SOCIAL SERVICES PERSONAL SERVICES OTHER EXPENSES EQUIPMENT FINANCIAL MANAGEMENT REPORTING HUSKY OUTREACH AND DATA COLLECTION WORK PERFORMANCE BONUS INDEPENDENT LIVING CENTER - ADMINISTRATION ANTI-HUNGER PROGRAMS GENETIC TESTS IN PATERNITY ACTIONS STATE FOOD STAMP SUPPLEMENT DAY CARE PROJECTS COMMISSION ON AGING INFORMATION TECHNOLOGY SERVICES HUSKY PROGRAM VOCATIONAL REHABILITATION MEDICAID LIFESTAR HELICOPTER OLD AGE ASSISTANCE	249,826 50,522 1,000 301,348 1,265,549,976 47,044,264 1,881,771 35,000,000 83,926,035 83,926,035 113,182,331 49,370,968 1,000 56,786 5,475,060 2,600,000 24,388 227,016 218,484 1,370,502 490,533 266,970 48,939,596 17,991,470 7,068,478 2,454,317,778 1,000,000 30,324,996	(36,043,982) (29,200,000) (1,881,771) (143,201) (31,224,972) (31,224,972) (5,241,260) 3,273,119 	250,142 50,522 1,000 301,664 1,229,505,994 17,844,264 34,856,799 52,701,063 52,701,063 52,701,063 20,604,087 1,000 24,388 227,016 210,924 1,235,227 490,533 266,970 46,682,926 17,718,569 7,068,478 2,547,862,318 900,000 29,646,152	247,739 47,537 1,000 296,276 1,198,334,861 2,796,472 34,856,799 37,653,271 37,653,271 37,653,271 106,917,671 49,346,000 1,000 52,308 4,444,181 1,260,986 23,764 215,665 184,837 1,158,162 466,006 202,450 46,349,584 17,711,522 7,066,274 2,547,092,318 900,000 29,539,600	1,023,400 1,678,223 4,478 1,030,879 104,014 624 11,351 26,087 77,065 24,527 64,520 333,342 7,047 2,204	15,047,792 15,047,792 15,047,792 15,047,792
PSYCHIATRIC SECURITY REVIEW BOARD PERSONAL SERVICES OTHER EXPENSES EQUIPMENT AGENCY TOTAL TOTAL HEALTH AND HOSPITALS TRANSPORTATION DEPARTMENT OF TRANSPORTATION TRANSPORTATION STRATEGY BOARD DIAL-A-RIDE/JOBS TRANSPORTATION TOWN AID ROAD GRANTS AGENCY TOTAL TOTAL TRANSPORTATION HUMAN SERVICES DEPARTMENT OF SOCIAL SERVICES PERSONAL SERVICES OTHER EXPENSES EQUIPMENT FINANCIAL MANAGEMENT REPORTING HUSKY OUTREACH AND DATA COLLECTION WORK PERFORMANCE BONUS INDEPENDENT LIVING CENTER - ADMINISTRATION ANTI-HUNGER PROGRAMS GENETIC TESTS IN PATERNITY ACTIONS STATE FOOD STAMP SUPPLEMENT DAY CARE PROJECTS COMMISSION ON AGING INFORMATION TECHNOLOGY SERVICES HUSKY PROGRAM VOCATIONAL REHABILITATION MEDICAID LIFESTAR HELICOPTER OLD AGE ASSISTANCE AID TO THE BLIND	249,826 50,522 1,000 301,348 1,265,549,976 47,044,264 1,881,771 35,000,000 83,926,035 83,926,035 113,182,331 49,370,968 1,000 56,786 5,475,060 2,600,000 24,388 227,016 218,484 1,370,502 490,533 266,970 48,939,996 17,991,470 7,068,478 2,454,317,778 1,000,000 30,324,996 511,952	(36,043,982) (29,200,000) (1,881,771) (143,201) (31,224,972) (31,224,972) (5,241,260) 3,273,119 - - (7,560) (135,275) - (2,256,670) (272,901) - 93,544,540 (100,000) (678,844) 85,020	250,142 50,522 1,000 301,664 1,229,505,994 17,844,264 34,856,799 52,701,063 52,701,063 52,701,063 107,941,071 52,644,087 1,000 56,786 5,475,060 2,600,000 24,388 227,016 210,924 1,235,227 490,533 266,970 46,682,926 17,718,569 7,068,478 2,547,862,318 900,000 29,646,152 596,972	247,739 47,537 1,000 296,276 1,198,334,861 2,796,472 34,856,799 37,653,271 37,653,271 37,653,271 106,917,671 49,346,000 1,000 52,308 4,444,181 1,260,986 23,764 215,665 184,837 1,158,162 466,006 202,450 46,349,584 17,711,522 7,066,274 2,547,092,318 900,000 29,539,600 589,778	1,023,400 1,678,223 4,478 1,030,879 104,014 624 11,351 26,087 77,065 24,527 64,520 333,342 7,047 2,204	15,047,792 15,047,792 15,047,792 15,047,792
PSYCHIATRIC SECURITY REVIEW BOARD PERSONAL SERVICES OTHER EXPENSES EQUIPMENT AGENCY TOTAL TOTAL HEALTH AND HOSPITALS TRANSPORTATION DEPARTMENT OF TRANSPORTATION TRANSPORTATION STRATEGY BOARD DIAL-A-RIDEJ/OBS TRANSPORTATION TOWN AID ROAD GRANTS AGENCY TOTAL TOTAL TRANSPORTATION HUMAN SERVICES DEPARTMENT OF SOCIAL SERVICES PERSONAL SERVICES OTHER EXPENSES EQUIPMENT FINANCIAL MANAGEMENT REPORTING HUSKY OUTREACH AND DATA COLLECTION WORK PERFORMANCE BONUS INDEPENDENT LIVING CENTER - ADMINISTRATION ANTI-HUNGER PROGRAMS GENETIC TESTS IN PATERNITY ACTIONS STATE FOOD STAMP SUPPLEMENT DAY CARE PROJECTS COMMISSION ON AGING INFORMATION TECHNOLOGY SERVICES HUSKY PROGRAM VOCATIONAL REHABILITATION MEDICAID LIFESTAR HELICOPTER OLD AGE ASSISTANCE AID TO THE BLIND AID TO THE DISABLED	249,826 50,522 1,000 301,348 1,265,549,976 47,044,264 1,881,771 35,000,000 83,926,035 83,926,035 113,182,331 49,370,968 1,000 56,786 5,475,060 2,600,000 24,388 227,016 218,484 1,370,502 490,533 266,970 48,939,596 17,991,470 7,068,478 2,454,317,778 1,000,000 30,324,996 511,952 58,759,409	(36,043,982) (29,200,000) (1,881,771) (143,201) (31,224,972) (31,224,972) (5,241,260) 3,273,119 - (7,560) (135,275) - (2,256,670) (272,901) 93,544,540 (100,000) (678,844) 85,020 (2,351,517)	250,142 50,522 1,000 301,664 1,229,505,994 17,844,264 34,856,799 52,701,063 52,701,063 52,701,063 107,941,071 52,644,087 1,000 56,786 5,475,060 2,600,000 24,388 227,016 210,924 1,235,227 490,533 266,970 46,682,926 17,718,569 7,068,478 2,547,862,318 900,000 29,646,152 596,972 56,407,892	247,739 47,537 1,000 296,276 1,198,334,861 2,796,472 34,856,799 37,653,271 37,653,271 37,653,271 106,917,671 49,346,000 1,000 52,308 4,444,181 1,260,986 23,764 215,665 184,837 1,158,162 466,006 202,450 46,349,584 17,711,522 7,066,274 2,547,092,318 900,000 29,539,600 589,778 56,021,503	1,023,400 1,678,223 4,478 1,030,879 104,014 624 11,351 26,087 77,065 24,527 64,520 333,342 7,047 2,204	15,047,792 15,047,792 15,047,792 15,047,792 1,619,864
PSYCHIATRIC SECURITY REVIEW BOARD PERSONAL SERVICES OTHER EXPENSES EQUIPMENT AGENCY TOTAL TOTAL HEALTH AND HOSPITALS TRANSPORTATION DEPARTMENT OF TRANSPORTATION TRANSPORTATION STRATEGY BOARD DIAL-A-RIDE/JOBS TRANSPORTATION TOWN AID ROAD GRANTS AGENCY TOTAL TOTAL TRANSPORTATION HUMAN SERVICES DEPARTMENT OF SOCIAL SERVICES PERSONAL SERVICES OTHER EXPENSES EQUIPMENT FINANCIAL MANAGEMENT REPORTING HUSKY OUTREACH AND DATA COLLECTION WORK PERFORMANCE BONUS INDEPENDENT LIVING CENTER - ADMINISTRATION ANTI-HUNGER PROGRAMS GENETIC TESTS IN PATERNITY ACTIONS STATE FOOD STAMP SUPPLEMENT DAY CARE PROJECTS COMMISSION ON AGING INFORMATION TECHNOLOGY SERVICES HUSKY PROGRAM VOCATIONAL REHABILITATION MEDICAID LIFESTAR HELICOPTER OLD AGE ASSISTANCE AID TO THE BLIND	249,826 50,522 1,000 301,348 1,265,549,976 47,044,264 1,881,771 35,000,000 83,926,035 83,926,035 113,182,331 49,370,968 1,000 56,786 5,475,060 2,600,000 24,388 227,016 218,484 1,370,502 490,533 266,970 48,939,996 17,991,470 7,068,478 2,454,317,778 1,000,000 30,324,996 511,952	(36,043,982) (29,200,000) (1,881,771) (143,201) (31,224,972) (31,224,972) (5,241,260) 3,273,119 - - (7,560) (135,275) - (2,256,670) (272,901) - 93,544,540 (100,000) (678,844) 85,020	250,142 50,522 1,000 301,664 1,229,505,994 17,844,264 34,856,799 52,701,063 52,701,063 52,701,063 107,941,071 52,644,087 1,000 56,786 5,475,060 2,600,000 24,388 227,016 210,924 1,235,227 490,533 266,970 46,682,926 17,718,569 7,068,478 2,547,862,318 900,000 29,646,152 596,972	247,739 47,537 1,000 296,276 1,198,334,861 2,796,472 34,856,799 37,653,271 37,653,271 37,653,271 106,917,671 49,346,000 1,000 52,308 4,444,181 1,260,986 23,764 215,665 184,837 1,158,162 466,006 202,450 46,349,584 17,711,522 7,066,274 2,547,092,318 900,000 29,539,600 589,778	1,023,400 1,678,223 1,030,879 104,014 624 11,351 26,087 77,065 24,527 64,520 333,342 7,047 2,204	15,047,792 15,047,792 15,047,792 15,047,792

MERCENCY ASSISTANCE **COLOS TAME PLANNING ASSISTANCE** **COLOS TAME PLANNING ASSISTANCE** **COLOS TAME PLANNING ASSISTANCE** **COLOS TAME PLANNING ASSISTANCE** **COLOS TAME PLANNING TRANSPORT OF THE ELDERLY** **ASSISTANCE** **COLOS TAME PLANNING TRANSPORT OF THE ELDERLY** **COLOS TAME PLAN	the same of the sa	CONTINUED AND INITIAL	APPROPRIATION	ON TOTAL		APPROPRIATIONS	
MEDIORICA SASSTANCE 500 500 500 500 500 500 500 500 500 500 500 500 500 500 500 500 500 500 500 500 500 500 500 500 500 500 500 500 500 500 500 500 500 500 500 500 500 500 500 500 500 500 500 500 500 500 500 500 500 500 500 500 500 500 500 500 500 500 500 500 500 500 500 500 500 500 500 500 500 500 500 500 500 500 500 500 500 500 500 500 500 500 500 500 500 500 500 500 500 500 500 500 500 500 500 500 500 500 500 500 500 500 500 500 500 500 500 500 500 500 500 500 500 500 500 500 500 500 500 500 500 500 500 500 500 500 500 500 500 500 500 500 500 500 500 500 500 500 500 500 500 500 500 500 500 500 500 500 500 500 500 500 500 500 500 500 500 500 500 500 500 500 500 500 500 500 500 500 500 500 500 500 500 500 500 500 500 500 500 500 500 500 500 500 500 500 500 500 500 500 500 500 500 500 500 500 500 500 500 500 500 500 500 500 500 500 500 500 500 500 500 500 500 500 500 500 500 500 500 500 500 500 500 500 500 500 500 500 500 500 500 500 500 500 500 500 500 500 500 500 500 500 500 500 500 500 500 500 500 500 500 500 500 500 500 500 500 500 500 500 500 500 500 500 500 500 500 500 500 500 500 500 500 500 500 500 500 500 500 500 500 500 500 500 500 500 500 500 500 500 500 500 500 500 500 500 500 500 500 500 500 500 500 500 500 500 500 500 500 500 500 500 500 500 500 500 500 500 500 500 500 500 500 500 500 500 500 500 500 500 500 500 500 500 500 500 500					EXPENDITURES		CONTINUED
COOD PINAME PLANESS 10,000 10,000 10,000 10,000 10,000 10,000 10,000 10,000 10,000 10,000 10,000 10,000 10,000 10,000 10,000 10,000 10,000 10,000 10,000 10,000 10,000 10,000 10,000 10,000 10,000 10,000 10,000 10,000 10,000 10,000 10,000 10,000 10,000 10,000 10,000 10,000 10,000 10,000 10,000 10,000 10,000 10,000 10,000 10,000 10,000 10,000 10,000 10,000 10,000 10,000 10,000 10,000 10,000 10,000 10,000 10,000 10,000 10,000 10,000 10,000 10,000 10,000 10,000 10,000 10,000 10,000 10,000 10,000 10,000 10,000 10,000 10,000 10,000 10,000 10,000 10,000 10,000 10,000 10,000 10,000 10,000 10,000 10,000 10,000 10,000 10,000 10,000 10,000 10,000 10,000 10,000 10,000 10,000 10,000 10,000 10,000 10,000 10,000 10,000 10,000 10,000 10,000 10,000 10,000 10,000 10,000 10,000 10,000 10,000 10,000 10,000 10,000 10,000 10,000 10,000 10,000 10,000 10,000 10,000 10,000 10,000 10,000 10,000 10,000 10,000 10,000 10,000 10,000 10,000 10,000 10,000 10,000 10,000 10,000 10,000 10,000 10,000 10,000 10,000 10,000 10,000 10,000 10,000 10,000 10,000 10,000 10,000 10,000 10,000 10,000 10,000 10,000 10,000 10,000 10,000 10,000 10,000 10,000 10,000 10,000 10,000 10,000 10,000 10,000 10,000 10,000 10,000 10,000 10,000 10,000 10,000 10,000 10,000 10,000 10,000 10,000 10,000 10,000 10,000 10,000 10,000 10,000 10,000 10,000 10,000 10,000 10,000 10,000 10,000 10,000 10,000 10,000 10,000 10,000 10,000 10,000 10,000 10,000 10,000 10,000 10,000 10,000 10,000 10,000 10,000 10,000 10,000 10,000 10,000 10,000 10,000 10,000 10,000 10,000 10,000 10,000 10,000 10,000 10,000 10,000 10,000 10,000 10,000 10,000 10,000	EMERGENCY ASSISTANCE						
COMP FRANKEEDITICAL ASSISTANCE CONTRACT TO THE ELDELY			(130,800)	300	• -	. 500	
MINAS MERICAD DESPROYRENCATE SHARE 105,915,000 105,915,000 105,915,000 105,915,000 105,915,000 105,915,000 105,915,000 105,915,000 105,915,000 105,915,000 105,915,000 105,915,000 105,915,000 105,915,000 105,915,000 105,915,000 105,915,000 105,915,000 105,915,000 105,915,000 105,915,000 105,915,000 105,915,000 105,915,000 105,915,000 105,915,000 105,915,000 105,915,000 105,915,000 105,915,000 105,915,000 105,915,000 105,915,000 105,915,000 105,915,000 105,915,000 105,915,000 105,915,000 105,915,000 105,915,000 105,915,000 105,915,000 105,915,000 105,915,000 105,915,000 105,915,000 105,915,000 105,915,000 105,915,000 105,915,000 105,915,000 105,915,000 105,915,000 105,915,000 105,915,000 105,915,000 105,915,000 105,915,000 105,915,000 105,915,000 105,915,000 105,915,000 105,915,000 105,915,000 105,915,000 105,915,000 105,915,000 105,915,000 105,915,000 105,915,000 105,915,000 105,915,000 105,915,000 105,915,000 105,915,000 105,915,000 105,915,000 105,915,000 105,915,000 105,915,000 105,915,000 105,915,000 105,915,000 105,915,000 105,915,000 105,915,000 105,915,000 105,915,000 105,915,000 105,915,000 105,915,000 105,915,000 105,915,000 105,915,000 105,915,000 105,915,000 105,915,000 105,915,000 105,915,000 105,915,000 105,915,000 105,915,000 105,915,000 105,915,000 105,915,000 105,915,000 105,915,000 105,915,000 105,915,000 105,915,000 105,915,000 105,915,000 105,915,000 105,915,000 105,915,000 105,915,000 105,915,000 105,915,000 105,915,000 105,915,000 105,915,000 105,915,000 105,915,000 105,915,000 105,915,000 105,915,000 105,915,000 105,915,000 105,915,000 105,915,000 105,915,000 105,915,000 105,915,000 105,915,000 105,915,000 105,915,000 105,915,000 105,915,000 105,915,000 105,915,000 105,915,000 105,915,000 105,915,000 105,915,000 105,915,000 105,915,000 105,915,000 105,915,000 105,915,000 105,915,000 105,915,000 105,915,000 105,915,000 105,915,000 105,915,				42 752 719	41 895 923	856 706	
	DMHAS MEDICAID DISPROPORTIONATE SHARE		(3,032,30.)			050,750	• • • •
RIMAN RECORDED DYKLOMBET - 1987-AND PROGRAMS	CONNECTICUT HOME CARE PROGRAM		(3,328,899)			-	
1699THALASSISTANCE PROCEAM	HUMAN RESOURCE DEVELOPMENT - HISPANIC PROGRAMS	105,506	•			10,479	
MARTY NETSEAVICES 1,246,240 2,246,400 2,246,400 2,246,400 2,246,400 2,246,400 2,246,400 2,246,400 2,246,400 2,246,400 2,246,400 2,246,400 2,246,400 2,246,400 2,246,400 2,246,400 2,246,400 1,461,100 2,246,400 1,461,100 2,246,400 1,461,100 2,246,400 1,461,100 2,246,400 1,461,100 2,246,400 1,461,100 2,246,400 1,461,100 2,246,400 1,461,100 2,246,400 1,461,100 2,246,400 1,461,100 2,246,400 1,461,100 2,246,400 1,461,100 2,246,400 1,461,100 2,246,400 1,461,100 2,246,400 1,461,100 2,246,400 1,461,100 2,246,400 1,461,100 2,246,400 1,461,100 2,246,400 1,461,100 2,246,400 1,461,100 2,246,400 1,461,100 2,246,400 1,461,100 2,246,400 1,461,100 2,246,400 1,461,100 2,246,400 1,461,100 1,461,100 1,461,100 1,461,100 1,461,100 1,461,100 1,461,100 1,461,100 1,461,100 1,461,100 1,461,100 1,461,100 1,461,100 1,461,100 1,461,100 1,461,100 1,461,100 1,461,100 1,461,100 1,461,100 1,461,100 1,461,100 1,461,100 1,461,100 1,461,100 1,461,100 1,461,100 1,461,100 1,461,100 1,461,100 1,461,100 1,461,100 1,461,100 1,461,100 1,461,100 1,461,100 1,461,100 1,461,100 1,461,100 1,461,100 1,461,100 1,461,100 1,461,100 1,461,100 1,461,100 1,461,100 1,461,100 1,461,100 1,461,100 1,461,100 1,461,100 1,461,100 1,461,100 1,461,100 1,461,100 1,461,100 1,461,100 1,461,100 1,461,100 1,461,100 1,461,100 1,461,100 1,461,100 1,461,100 1,461,100 1,461,100 1,461,100 1,461,100 1,461,100 1,461,100 1,461,100 1,461,100 1,461,100 1,461,100 1,461,100 1,461,100 1,461,100 1,461,100 1,461,100 1,461,100 1,461,100 1,461,100 1,461,100 1,461,100 1,461,100 1,461,100 1,461,100 1,461,100 1,461,100 1,461,100 1,461,100 1,461,100 1,461,100 1,461,100 1,461,100 1,461,100 1,461,100 1,461,100 1,461,100 1,461,100 1,461,100 1,461,100 1,461,100 1,461,10	SERVICES TO THE ELDERLY	6,498,623	72,298	6,570,921	6,119,421	451,500	•
RANSPORTATION FOR EMPLOYMENT DIDEPSORENCE PROGRAM 23-04-039 REMINISTOR COLLICETIONS 200,000 200,000 100,000 100,000 100,000 100,000 100,000 100,000 100,000 100,000 100,000 100,000 100,000 100,000 100,000 100,000 100,000 100,000 100,000 100,000 100,000 100,000 100,000 100,000 100,000 100,000 100,000 100,000 100,000 100,000 100,000 100,000 100,000 100,000 100,000 100,000 100,000 100,000 100,000 100,000 100,000 100,000 100,000 100,000 100,000 100,000 100,000 100,000 100,000 100,000 100,000 100,000 100,000 100,000 100,000 100,000 100,000 100,000 100,000 100,000 100,000 100,000 100,000 100,000 100,000 100,000 100,000 100,000 100,000 100,000 100,000 100,000 100,000 100,000 100,000 100,000 100,000 100,000 100,000 100,000 100,000 100,000 100,000 100,000 100,000 100,000 100,000 100,000 100,000 100,000 100,000 100,000 100,000 100,000 100,000 100,000 100,000 100,000 100,000 100,000 100,000 100,000 100,000 100,000 100,000 100,000 100,000 100,000 100,000 100,000 100,000 100,000 100,000 100,000 100,000 100,000 100,000 100,000 100,000 100,000 100,000 100,000 100,000 100,000 100,000 100,000 100,000 100,000 100,000 100,000 100,000 100,000 100,000 100,000 100,000 100,000 100,000 100,000 100,000 100,000 100,000 100,000 100,000 100,000 100,000 100,000 100,000 100,000 100,000 100,000 100,000 100,000 100,000 100,000 100,000 100,000 100,000 100,000 100,000 100,000 100,000 100,000 100,000 100,000 100,000 100,000 100,000 100,000 100,000 100,000 100,000 100,000 100,000 100,000 100,000 100,000 100,000 100,000 100,000 100,000 100,000 100,000 100,000 100,000 100,000 100,000 100,000 100,000 100,000 100,000 100,000 100,000 100,000 100,000 100,000 100,000 100,000 100,000 100,000 100,000 100,000 100,000 100,000 100,000 100,000 100,000 100,000 100,000 100,000 100,000 100,000 100,000 100,000 100,000 100,000 100,000 100,000 100,000 100,000 100,000 100,000 100,000 100,000 100,000 100,000 100,000 100,000 100,000 100,000 100,000 100,000 100,000 100,000 100,000 100,000 100,000 100,000 100,000 100,000 100,000 100,000 100,000 100,000 100,000 100,000 10			. •	14	•		14
TRANSPIROANY REPARL ASSISTANCE 19.00 (20.00) (10.00) (11.175) (13.181) (11.181) (11.181) (11.181) (11.181) (11.181) (11.181) (11.181) (11.181) (11.181) (11.181) (11.181) (11.181) (11.181) (11.181) (11.181) (11.181) (11.181) (11.181) (11.181) (11.181) (11.181) (11.181) (11.181) (11.181) (11.181) (11.181) (11.181) (11.181) (11.181) (11.181) (11.181) (11.181) (11.181) (11.181) (11.181) (11.181) (11.181) (11.181) (11.181) (11.181) (11.181) (11.181) (11.181) (11.181) (11.181) (11.181) (11.181) (11.181) (11.181) (11.181) (11.181) (11.181) (11.181) (11.181) (11.181) (11.181) (11.181) (11.181) (11.181) (11.181) (11.181) (11.181) (11.181) (11.181) (11.181) (11.181) (11.181) (11.181) (11.181) (11.181) (11.181) (11.181) (11.181) (11.181) (11.181) (11.181) (11.181) (11.181) (11.181) (11.181) (11.181) (11.181) (11.181) (11.181) (11.181) (11.181) (11.181) (11.181) (11.181) (11.181) (11.181) (11.181) (11.181) (11.181) (11.181) (11.181) (11.181) (11.181) (11.181) (11.181) (11.181) (11.181) (11.181) (11.181) (11.181) (11.181) (11.181) (11.181) (11.181) (11.181) (11.181) (11.181) (11.181) (11.181) (11.181) (11.181) (11.181) (11.181) (11.181) (11.181) (11.181) (11.181) (11.181) (11.181) (11.181) (11.181) (11.181) (11.181) (11.181) (11.181) (11.181) (11.181) (11.181) (11.181) (11.181) (11.181) (11.181) (11.181) (11.181) (11.181) (11.181) (11.181) (11.181) (11.181) (11.181) (11.181) (11.181) (11.181) (11.181) (11.181) (11.181) (11.181) (11.181) (11.181) (11.181) (11.181) (11.181) (11.181) (11.181) (11.181) (11.181) (11.181) (11.181) (11.181) (11.181) (11.181) (11.181) (11.181) (11.181) (11.181) (11.181) (11.181) (11.181) (11.181) (11.181) (11.181) (11.181) (11.181) (11.181) (11.181) (11.181) (11.181) (11.181) (11.181) (11.181) (11.181) (11.181) (11.181) (11.181) (11.181) (11.181) (11.181) (11.181) (11.181) (11.181) (11.181) (11.181) (11.181) (11.181) (11.181) (11.181) (11.181) (11.181) (11.181) (11.181) (11.181) (11.181) (11.181) (11.181) (11.181) (11.181) (11.181) (11.181) (11.181) (11.181) (11.181) (11.181) (11.181) (11.181) (11			-		, ,		
REENROS OFCOLLECTIONS 20,000 (0,000) 119,000 119,000 119,000 119,000 119,000 119,000 119,000 119,000 119,000 119,000 119,000 119,000 119,000 119,000 119,000 119,000 119,000 119,000 119,000 119,000 119,000 119,000 119,000 119,000 119,000 119,000 119,000 119,000 119,000 119,000 119,000 119,000 119,000 119,000 119,000 119,000 119,000 119,000 119,000 119,000 119,000 119,000 119,000 119,000 119,000 119,000 119,000 119,000 119,000 119,000 119,000 119,000 119,000 119,000 119,000 119,000 119,000 119,000 119,000 119,000 119,000 119,000 119,000 119,000 119,000 119,000 119,000 119,000 119,000 119,000 119,000 119,000 119,000 119,000 119,000 119,000 119,000 119,000 119,000 119,000 119,000 119,000 119,000 119,000 119,000 119,000 119,000 119,000 119,000 119,000 119,000 119,000 119,000 119,000 119,000 119,000 119,000 119,000 119,000 119,000 119,000 119,000 119,000 119,000 119,000 119,000 119,000 119,000 119,000 119,000 119,000 119,000 119,000 119,000 119,000 119,000 119,000 119,000 119,000 119,000 119,000 119,000 119,000 119,000 119,000 119,000 119,000 119,000 119,000 119,000 119,000 119,000 119,000 119,000 119,000 119,000 119,000 119,000 119,000 119,000 119,000 119,000 119,000 119,000 119,000 119,000 119,000 119,000 119,000 119,000 119,000 119,000 119,000 119,000 119,000 119,000 119,000 119,000 119,000 119,000 119,000 119,000 119,000 119,000 119,000 119,000 119,000 119,000 119,000 119,000 119,000 119,000 119,000 119,000 119,000 119,000 119,000 119,000 119,000 119,000 119,000 119,000 119,000 119,000 119,000 119,000 119,000 119,000 119,000 119,000 119,000 119,000 119,000 119,000 119,000 119,000 119,000 119,000 119,000 119,000 119,000 119,000 119,000 119,000 119,000 119,000 119,000 119,000 119,000 119,000 119,000 119,000 119,000 119,000 119,000 119,000 119,000 119,000 119,000 119,000 119,000 119,000 119,000 119,000 119,000 119,000 119,000 119,000 119,000 119,000 119,000 119,000 119,000 119,000 119,000 119,000 119,000 119,000 119,000 119,000 119,000 119,000 119,000 119,000 119,000 119,000 119,000 119,000 119,000 119,000 119,000			-				
SHEROY ASSITANCE 2,041,170 1,041,170 1,741,170 1,741,170 1,741,170 1,741,170 1,741,170 1,741,170 1,741,170 1,741,170 1,741,170 1,741,170 1,741,170 1,741,170 1,741,170 1,741,170 1,741,170 1,741,170 1,741,170 1,741,170 1,741,170 1,741,170 1,741,170 1,741,170 1,741,170 1,741,170 1,741,170 1,741,170 1,741,170 1,741,170 1,741,170 1,741,170 1,741,170 1,741,170 1,741,170 1,741,170 1,741,170 1,741,170 1,741,170 1,741,170 1,741,170 1,741,170 1,741,170 1,741,170 1,741,170 1,741,170 1,741,170 1,741,170 1,741,170 1,741,170 1,741,170 1,741,170 1,741,170 1,741,170 1,741,170 1,741,170 1,741,170 1,741,170 1,741,170 1,741,170 1,741,170 1,741,170 1,741,170 1,741,170 1,741,170 1,741,170 1,741,170 1,741,170 1,741,170 1,741,170 1,741,170 1,741,170 1,741,170 1,741,170 1,741,170 1,741,170 1,741,170 1,741,170 1,741,170 1,741,170 1,741,170 1,741,170 1,741,170 1,741,170 1,741,170 1,741,170 1,741,170 1,741,170 1,741,170 1,741,170 1,741,170 1,741,170 1,741,170 1,741,170 1,741,170 1,741,170 1,741,170 1,741,170 1,741,170 1,741,170 1,741,170 1,741,170 1,741,170 1,741,170 1,741,170 1,741,170 1,741,170 1,741,170 1,741,170 1,741,170 1,741,170 1,741,170 1,741,170 1,741,170 1,741,170 1,741,170 1,741,170 1,741,170 1,741,170 1,741,170 1,741,170 1,741,170 1,741,170 1,741,170 1,741,170 1,741,170 1,741,170 1,741,170 1,741,170 1,741,170 1,741,170 1,741,170 1,741,170 1,741,170 1,741,170 1,741,170 1,741,170 1,741,170 1,741,170 1,741,170 1,741,170 1,741,170 1,741,170 1,741,170 1,741,170 1,741,170 1,741,170 1,741,170 1,741,170 1,741,170 1,741,170 1,741,170 1,741,170 1,741,170 1,741,170 1,741,170 1,741,170 1,741,170 1,741,170 1,741,170 1,741,170 1,741,170 1,741,170 1,741,170 1,741,170 1,741,170 1,741,170 1,741,170 1,741,170					,		
ERENCES FOR PESSONS WITH DIS-BAILUTIES 49,3139 (8,184) (8,184) 4,470,58 374,596 (19,184) CARE SERVICES - 1349,177 (19,184) 17,944 (19,184) 17,944 (19,184) 17,944 (19,184) 17,944 (19,184) 17,944 (19,184) 17,944 (19,184) 17,944 (19,184) 17,944 (19,184) 17,944 (19,184) 17,944 (19,184) 17,944 (19,184) 17,944 (19,184) 17,944 (19,184) 17,944 (19,184) 17,944 (19,184) 17,944 (19,184) 17,944 (19,184) 17,944 (19,184) 17,944 (19,184) 17,944 (19,184) 17,944 (19,184) 17,944 (19,184) 17,944 (19,184) 17,944 (19,184) 17,944 (19,184) 17,944 (19,184) 17,944 (19,184) 17,944 (19,184) 17,944 (19,184) 17,944 (19,184) 17,944 (19,184) 17,944 (19,184) 17,944 (19,184) 17,944 (19,184) 17,944 (19,184) 17,944 (19,184) 17,944 (19,184) 17,944 (19,184) 17,944 (19,184) 17,944 (19,184) 17,944 (19,184) 17,944 (19,184) 17,944 (19,184) 17,944 (19,184) 17,944 (19,184) 17,944 (19,184) 17,944 (19,184) 17,944 (19,184) 17,944 (19,184) 17,944 (19,184) 17,944 (19,184) 17,944 (19,184) 17,944 (19,184) 17,944 (19,184) 17,944 (19,184) 17,944 (19,184) 17,944 (19,184) 17,944 (19,184) 17,944 (19,184) 17,944 (19,184) 17,944 (19,184) 17,944 (19,184) 17,944 (19,184) 17,944 (19,184) 17,944 (19,184) 17,944 (19,184) 17,944 (19,184) 17,944 (19,184) 17,944 (19,184) 17,944 (19,184) 17,944 (19,184) 17,944 (19,184) 17,944 (19,184) 17,944 (19,184) 17,944 (19,184) 17,944 (19,184) 17,944 (19,184) 17,944 (19,184) 17,944 (19,184) 17,944 (19,184) 17,944 (19,184) 17,944 (19,184) 17,944 (19,184) 17,944 (19,184) 17,944 (19,184) 17,944 (19,184) 17,944 (19,184) 17,944 (19,184) 17,944 (19,184) 17,944 (19,184) 17,944 (19,184) 17,944 (19,184) 17,944 (19,184) 17,944 (19,184) 17,944 (19,184) 17,944 (19,184) 17,944 (19,184) 17,944 (19,184) 17,944 (19,184) 17,944 (19,184) 17,944 (19,184) 17,944 (19,184) 17,944 (19,184) 17,944 (19,184) 17,944 (19,184) 17,944 (19,184) 17,944 (19,184) 17,944 (19,184) 17,944 (19,184) 17,944 (19,184) 17,944 (19,184) 17,944 (19,184) 17,944 (19,184) 17,944 (19,184) 17,944 (19,184) 17,944 (19,184) 17,944 (19,184) 17,944 (19,184) 17,944 (19,184) 17,944 (19,184) 17,	· · · · · · · · · · · · · · · · · · ·					30,215	•
PRILID CASE SERVICES - TANYFOCKORG 123-141,48 123-154,84 123-154,84 123-154,857 129-154,175 123-154,185 129-154,175 123-154,185 129-154,175 123-154,185 129-154,175 123-154,185 129-154,175 123-154,185 129-154,175 123-154,185 129-154,175 123-154,185 129-154,175 123-154,185 129-154,175 123-154,185 129-154,185 129-154,185 129-154,185 129-154,185 129-154,185 129-154,185 129-154,185 129-154,185 129-154,185 129-154,185 129-154,185 129-154,185 129-154,185 129-154,185 129-154,185 129-154,185 129-154,185 129-154,185 129-154,185 129-154,185 129-154,185 129-154,185 129-154,185 129-154,185 129-154,185 129-154,185 129-154,185 129-154,185 129-154,185 129-154,185 129-154,185 129-154,185 129-154,185 129-154,185 129-154,185 129-154,185 129-154,185 129-154,185 129-154,185 129-154,185 129-154,185 129-154,185 129-154,185 129-154,185 129-154,185 129-154,185 129-154,185 129-154,185 129-154,185 129-154,185 129-154,185 129-154,185 129-154,185 129-154,185 129-154,185 129-154,185 129-154,185 129-154,185 129-154,185 129-154,185 129-154,185 129-154,185 129-154,185 129-154,185 129-154,185 129-154,185 129-154,185 129-154,185 129-154,185 129-154,185 129-154,185 129-154,185 129-154,185 129-154,185 129-154,185 129-154,185 129-154,185 129-154,185 129-154,185 129-154,185 129-154,185 129-154,185 129-154,185 129-154,185 129-154,185 129-154,185 129-154,185 129-154,185 129-154,185 129-154,185 129-154,185 129-154,185 129-154,185 129-154,185 129-154,185 129-154,185 129-154,185 129-154,185 129-154,185 129-154,185 129-154,185 129-154,185 129-154,185 129-154,185 129-154,185 129-154,185 129-154,185 129-154,185 129-154,185 129-154,185 129-154,185 129-154,185 129-154,185 129-154,185 129-154,185 129-154,185 129-154,185 129-154,185 129-154,185 129-154,185 129-154,185 129-154,						374 536	
#URIPRION ASSISTANCE 09,617 99,677 99,677 99,677 299,277 2311,91 70,0000 10,000,000 11,000 11,000 11,000 11,000 11,000 11,000 11,000 11,000 11,000 11,000 11,000 11,000 11,000 11,000 11,000 11,000 11,000 11,000 11,000 11,000 11,000 11,000 11,000 11,000 11,000 11,000 11,000 11,000 11,000 11,000 11,000 11,000 11,000 11,000 11,000 11,000 11,000 11,000 11,000 11,000 11,000 11,000 11,000 11,000 11,000 11,000 11,000 11,000 11,000 11,000 11,000 11,000 11,000 11,000 11,000 11,000 11,000 11,000 11,000 11,000 11,000 11,000 11,000 11,000 11,000 11,000 11,000 11,000 11,000 11,000 11,000 11,000 11,000 11,000 11,000 11,000 11,000 11,000 11,000 11,000 11,000 11,000 11,000 11,000 11,000 11,000 11,000 11,000 11,000 11,000 11,000 11,000 11,000 11,000 11,000 11,000 11,000 11,000 11,000 11,000 11,000 11,000 11,000 11,000 11,000 11,000 11,000 11,000 11,000 11,000 11,000 11,000 11,000 11,000 11,000 11,000 11,000 11,000 11,000 11,000 11,000 11,000 11,000 11,000 11,000 11,000 11,000 11,000 11,000 11,000 11,000 11,000 11,000 11,000 11,000 11,000 11,000 11,000 11,000 11,000 11,000 11,000 11,000 11,000 11,000 11,000 11,000 11,000 11,000 11,000 11,000 11,000 11,000 11,000 11,000 11,000 11,000 11,000 11,000 11,000 11,000 11,000 11,000 11,000 11,000 11,000 11,000 11,000 11,000 11,000 11,000 11,000 11,000 11,000 11,000 11,000 11,000 11,000 11,000 11,000 11,000 11,000 11,000 11,000 11,000 11,000 11,000 11,000 11,000 11,000 11,000 11,000 11,000 11,000 11,000 11,000 11,000 11,000 11,000 11,000 11,000 11,000 11,000 11,000 11,000 11,000 11,000 11,000 11,000 11,000 11,000 11,000 11,000 11,000 11,000 11,000	CHILD CARE SERVICES - TANF/CCDBG						1 391 443
MEMOMENTO PROPERTURNIES #1,135	NUTRITION ASSISTANCE		•				*,****
NUMAY RESOURCE DEVELOPMENT 3,27,566 400,00 4,27,676 3,364,211 41,365 400,00 4,27,676 3,364,211 41,365 400,00 4,27,673,130 3,364,211 41,365 400,00 4,000,00 4,000,00 4,000,00 4,000,00 4,000,00 4,000,00 4,000,00 4,000,00 4,000,00 4,000,00 4,000,00 4,000,00 4,000,00 4,000,00 4,000,00 4,000,00 4,000,00 4,000,00 4,000,00 4,000,00 4,000,00 4,000,00 4,000,00 4,000,00 4,000,00 4,000,00 4,000,00 4,000,00 4,000,00 4,000,00 4,000,00 4,000,00 4,000,00 4,000,00 4,000,00 4,000,00 4,000,00 4,000,00 4,000,00 4,000,00 4,000,00 4,000,00 4,000,00 4,000,00 4,000,00 4,000,00 4,000,00 4,000,00 4,000,00 4,000,00 4,000,00 4,000,00 4,000,00 4,000,00 4,000,00 4,000,00 4,000,00 4,000,00 4,000,00 4,000,00 4,000,00 4,000,00 4,000,00 4,000,00 4,000,00 4,000,00 4,000,00 4,000,00 4,000,00 4,000,00 4,000,00 4,000,00 4,000,00 4,000,00 4,000,00 4,000,00 4,000,00 4,000,00 4,000,00 4,000,00 4,000,00 4,000,00 4,000,00 4,000,00 4,000,00 4,000,00 4,000,00 4,000,00 4,000,00 4,000,00 4,000,00 4,000,00 4,000,00 4,000,00 4,000,00 4,000,00 4,000,00 4,000,00 4,000,00 4,000,00 4,000,00 4,000,00 4,000,00 4,000,00 4,000,00 4,000,00 4,000,00 4,000,00 4,000,00 4,000,00 4,000,00 4,000,00 4,000,00 4,000,00 4,000,00 4,000,00 4,000,00 4,000,00 4,000,00 4,000,00 4,000,00 4,000,00 4,000,00 4,000,00 4,000,00 4,000,00 4,000,00 4,000,00 4,000,00 4,000,00 4,000,00 4,000,00 4,000,00 4,000,00 4,000,00 4,000,00 4,000,00 4,000,00 4,000,00 4,000,00 4,000,00 4,000,00 4,000,00 4,000,00 4,000,00 4,000,00 4,000,00 4,000,00 4,000,00 4,000,00 4,000,00 4,000,00 4,000,00 4,000,00 4,000,00 4,000,00 4,000,00 4,000,00 4,000,00 4,000,00 4,000,00 4,000,00 4,000,00 4,000,00 4,000,00 4,000,00 4,000,00 4,000,00 4,000,00 4,000,00	HOUSING/HOMELESS SERVICES	26,327,940	(3,000,000)	23,327,940	20,959,217	. 2,311,191	57,532
SHILD DAY CARE 3,877,359 3,871,350 3,871,361 3,891,381 3,891,381 3,891,381 3,891,381 3,891,381 3,891,381 3,891,381 3,891,381 3,891,381 3,891,381 3,891,381 3,891,381 3,891,381 3,891,381 3,891,381 3,891,381 3,891,381 3,891,381 3,891,381 3,891,381 3,891,381 3,891,381 3,891,381 3,991,381 3,991,381 3,991,381 3,991,381 3,991,381 3,991,381 3,991,381 3,991,381 3,991,381 3,991,381 3,991,381 3,991,381 3,991,381 3,991,381 3,991,381 3,991,381 3,991,381 3,991,381 3,991,381 3,991,381 3,991,381 3,991,381 3,991,381 3,991,381 3,991,381 3,991,381 3,991,381 3,991,381 3,991,381 3,991,381 3,991,381 3,991,381 3,991,381 3,991,381 3,991,381 3,991,381 3,991,381 3,991,381 3,991,381 3,991,381 3,991,381 3,991,381 3,991,381 3,991,381 3,991,381 3,991,381 3,991,381 3,991,381 3,991,381 3,991,381 3,991,381 3,991,381 3,991,381 3,991,381 3,991,381 3,991,381 3,991,381 3,991,381 3,991,381 3,991,381 3,991,381 3,991,381 3,991,381 3,991,381 3,991,381 3,991,381 3,991,381 3,991,381 3,991,381 3,991,381 3,991,381 3,991,381 3,991,381 3,991,381 3,991,381 3,991,381 3,991,381 3,991,381 3,991,381 3,991,381 3,991,381 3,991,381 3,991,381 3,991,381 3,991,381 3,991,381 3,991,381 3,991,381 3,991,381 3,991,381 3,991,381 3,991,381 3,991,381 3,991,381 3,991,381 3,991,381 3,991,381 3,991,381 3,991,381 3,991,381 3,991,381 3,991,381 3,991,381 3,991,381 3,991,381 3,991,381 3,991,381 3,991,381 3,991,381 3,991,381 3,991,381 3,991,381 3,991,381 3,991,381 3,991,381 3,991,381 3,991,381 3,991,381 3,991,381 3,991,381 3,991,381 3,991,381 3,991,381 3,991,381 3,991,381 3,991,381 3,991,381 3,991,381 3,991,381 3,991,381 3,991,381 3,991,381 3,991,381 3,991,381 3,991,381 3,991,381 3,991,381 3,991,381 3,991,381 3,991,381 3,991,381 3,991,381 3,991,381	EMPLOYMENT OPPORTUNITIES	871,135	•	871,135	871,135	•	
NODER NODER NODER NOTE Company Com	· ·		400,000			441,385	400,000
MIS DELO ASSISTANCE 615,917			-				
DISPROPORTIONATE SHAREH MEDICAL EMERGENCY ASSISTANCE \$3,000,000			-			36,472	
1500.000 15.000.000 15.000.000 15.000.000 15.000.000 15.000.000 15.000.000 15.000.000 15.000.000 15.000.000 15.000.000 15.000.000 15.000.000 15.000.000 15.000.000 15.000.000 15.000.000 15.000.000 15.000.000 15.000.000 15.000.000 15.000.000 15.000.000 15.000.000 15.000.000 15.000.000 15.000.000 15.000.000 15.000.000 15.000.000 15.000.000 15.000.000 15.000.000 15.000.000 15.000.000 15.000.000 15.000.000 15.000.000 15.000.000 15.000.000 15.000.000 15.000.000 15.000.000 15.000.000 15.000.000 15.000.000 15.000.000 15.000.000 15.000.000 15.000.000 15.000.000 15.000.000 15.000.000 15.000.000 15.000.000 15.000.000 15.000.000 15.000.000 15.000.000 15.000.000 15.000.000 15.000.000 15.000.000 15.000.000 15.000.000 15.000.000 15.000.000 15.000.000 15.000.000 15.000.000 15.000.000 15.000.000 15.000.000 15.000.000 15.000.000 15.000.000 15.000.000 15.000.000 15.000.000 15.000.000 15.000.000 15.000.000 15.000.000 15.000.000 15.000.000 15.000.000 15.000.000 15.000.000 15.000.000 15.000.000 15.000.000 15.000.000 15.000.000 15.000.000 15.000.000 15.000.000 15.000.000 15.000.000 15.000.000 15.000.000 15.000.000 15.000.000 15.000.000 15.000.000 15.000.000 15.000.000 15.000.000 15.000.000 15.000.000 15.000.000 15.000.000 15.000.000 15.000.000 15.000.000 15.000.000 15.000.000 15.000.000 15.000.000 15.000.000 15.000.000 15.000.000 15.000.000 15.000.000 15.000.000 15.000.000 15.000.000 15.000.000 15.000.000 15.000.000 15.000.000 15.000.000 15.000.000 15.000.000 15.000.000 15.000.000 15.000.000 15.000.000 15.000.000 15.000.000 15.000.000 15.000.000 15.000.000 15.000.000 15.000.000 15.000.000 15.000.000 15.000.000 15.000.000 15.000.000 15.000.000 15.000.000 15.000.000 15.000.000 15.000.000 15.000.000 15.000.000 15.000.000 15.00		•	•				
TATE ADMINISTERED GENERAL ASSISTANCE		• •	•			•	. 4.
CHOOL READNESS (AS 50,000 3,000,000 4,048,402 311,008 300,000 3,000,000 4,048,402 311,008 300,000 3,000,000 3,000,000 3,000,000 3,000,000 3,000,000 3,000,000 3,000,000 3,000,000 3,000,000 3,000,000 3,000,000 3,000,000 3,000,000 3,000,000 3,000,000 3,000,000 3,000,000 3,000,000 3,000,000 3,000,000 3,000,000 3,000,000 3,000,000 3,000,000 3,000,000 3,000,000 3,000,000 3,000,000 3,000,000 3,000,000 3,000,000 3,000,000 3,000,000 3,000,000 3,000,000 3,000,000 3,000,000 3,000,000 3,000,000 3,000,000 3,000,000 3,000,000 3,000,000 3,000,000 3,000,000 3,000,000 3,000,000 3,000,000 3,000,000 3,000,000 3,000,000 3,000,000 3,000,000 3,000,000 3,000,000 3,000,000 3,000,000 3,000,000 3,000,000 3,000,000 3,000,000 3,000,000 3,000,000 3,000,000 3,000,000 3,000,000 3,000,000 3,000,000 3,000,000 3,000,000 3,000,000 3,000,000 3,000,000 3,000,000 3,000,000 3,000,000 3,000,000 3,000,000 3,000,000 3,000,000 3,000,000 3,000,000 3,000,000 3,000,000 3,000,000 3,000,000 3,000,000 3,000,000 3,000,000 3,000,000 3,000,000 3,000,000 3,000,000 3,000,000 3,000,000 3,000,000 3,000,000 3,000,000 3,000,000 3,000,000 3,000,000 3,000,000 3,000,000 3,000,000 3,000,000 3,000,000 3,000,000 3,000,000 3,000,000 3,000,000 3,000,000 3,000,000 3,000,000 3,000,000 3,000,000 3,000,000 3,000,000 3,000,000 3,000,000 3,000,000 3,000,000 3,000,000 3,000,000 3,000,000 3,000,000 3,000,000 3,000,000 3,000,000 3,000,000 3,000,000 3,000,000 3,000,000 3,000,000 3,000,000 3,000,000 3,000,000 3,000,000 3,000,000 3,000,000 3,000,000 3,000,000 3,000,000 3,000,000 3,000,000 3,000,000 3,000,000 3,000,000 3,000,000 3,000,000 3,000,000 3,000,000 3,000,000 3,000,000 3,000,000 3,000,000 3,000,000 3,000,000 3,000,000 3,000,000 3,000,000 3,000,000	STATE ADMINISTERED GENERAL ASSISTANCE		6.254.361			. 5	
	SCHOOL READINESS					351.508	200,000
150,000 50,018 150,000 50,187 50,48 190,000 190,000 190,000 190,000 190,000 190,000 190,000 190,000 190,000 190,000 190,000 190,000 190,000 190,000 190,000 190,000 190,000 190,000 190,000 190,000 190,000 190,000 190,000 190,000 190,000 190,000 190,000 190,000 190,000 190,000 190,000 190,000 190,000 190,000 190,000 190,000 190,000 190,000 190,000 190,000 190,000 190,000 190,000 190,000 190,000 190,000 190,000 190,000 190,000 190,000 190,000 190,000 190,000 190,000 190,000 190,000 190,000 190,000 190,000 190,000 190,000 190,000 190,000 190,000 190,000 190,000 190,000 190,000 190,000 190,000 190,000 190,000 190,000 190,000 190,000 190,000 190,000 190,000 190,000 190,000 190,000 190,000 190,000 190,000 190,000 190,000 190,000 190,000 190,000 190,000 190,000 190,000 190,000 190,000 190,000 190,000 190,000 190,000 190,000 190,000 190,000 190,000 190,000 190,000 190,000 190,000 190,000 190,000 190,000 190,000 190,000 190,000 190,000 190,000 190,000 190,000 190,000 190,000 190,000 190,000 190,000 190,000 190,000 190,000 190,000 190,000 190,000 190,000 190,000 190,000 190,000 190,000 190,000 190,000 190,000 190,000 190,000 190,000 190,000 190,000 190,000 190,000 190,000 190,000 190,000 190,000 190,000 190,000 190,000 190,000 190,000 190,000 190,000 190,000 190,000 190,000 190,000 190,000 190,000 190,000 190,000 190,000 190,000 190,000 190,000 190,000 190,000 190,000 190,000 190,000 190,000 190,000 190,000 190,000 190,000 190,000 190,000 190,000 190,000 190,000 190,000 190,000 190,000 190,000 190,000 190,000 190,000 190,000 190,000 190,000 190,000 190,000 190,000 190,000 190,000 190,000 190,000 190,000 190,000 190,000	CONNECTICUT CHILDREN'S MEDICAL CENTER						,
TRA SUPPORTIVE EMPLOYMENT PRESERVAL ASSISTANCE MANAGED CARE START-UP ##RISTIANC COMMUNITY ACTIONABILL COOPERATIVE ##RISTIANC COMMUNITY ACTIONABILL COOPERATIVE FROM COMMUNITY ACTIONABILL COOPERATI	COMMUNITY SERVICES		150,000	504,187	•	354,187	150,000
EMERAIL ASSISTANCE MANAGED CARE START-UP 479,443				•	• .	-	
HIRISTIAN COMMUNITY ACTIONAIIIL COOPERATIVE 150,000 150,000 168,14,678 16,814,678 16,814,678 16,814,678 16,814,678 16,814,678 16,814,678 16,814,678 16,814,678 16,814,678 16,814,678 16,814,678 16,814,678 16,814,678 16,814,678 16,814,678 16,814,678 16,814,678 16,814,678 16,814,678 16,814,678 16,814,678 16,814,678 16,814,678 16,814,678 16,814,678 16,814,678 16,814,678 16,814,678 16,814,678 16,814,678 16,814,678 16,814,678 16,814,678 16,814,678 16,814,678 16,814,678 16,814,678 16,814,678 16,814,678 16,814,678 16,814,678 16,814,678 16,814,678 16,814,678 16,814,678 16,814,678 16,814,678 16,814,678 16,814,678 16,814,678 16,814,678 16,814,678 16,814,678 16,814,678 16,814,678 16,814,678 16,814,678 16,814,678 16,814,678 16,814,678 16,814,678 16,814,678 16,814,678 16,814,678 16,814,678 16,814,678 16,814,678 16,814,678 16,814,678 16,814,678 16,814,678 16,814,678 16,814,678 16,814,678 16,814,678 16,814,678 16,814,678 16,814,678 16,814,678 16,814,678 16,814,678 16,814,678 16,814,678 16,814,678 16,814,678 16,814,678 16,814,678 16,814,678 16,814,678 16,814,678 16,814,678 16,814,678 16,814,678 16,814,678 16,814,678 16,814,678 16,814,678 16,814,678 16,814,678 16,814,678 16,814,678 16,814,678 16,814,678 16,814,678 16,814,678 16,814,678 16,814,678 16,814,678 16,814,678 16,814,678 16,814,678 16,814,678 16,814,678 16,814,678 16,814,678 16,814,678 16,814,678 16,814,678 16,814,678 16,814,678 16,814,678 16,814,678 16,814,678 16,814,678 16,814,678 16,814,678 16,814,678 16,814,678 16,814,678 16,814,678 16,814,678 16,814,678 16,814,678 16,814,678 16,814,678 16,814,678 16,814,678 16,814,678 16,814,678 16,814,678 16,814,678 16,814,678 16,814,678 16,814,678 16,814,678 16,814,678 16,814,678 16,814,678 16,814,678 16,814,678 16,814,678 16		•		•			·
SOSPITAL FINANCE RESTRUCTURING FUNDING 2,946,225 (10,389,347) 1,881,70 1 2,000 1,000 2,000 2,000 2,000 2,000 2,000 2,000 2,000 2,000 2,000 2,000 2,000 2,000 2,000 2,000 2,000 2,000 2,000 2,000 2,000 2,000 2,000 2,000 2,000 2,000 2,000 2,000 2,000 2,000 2,000 2,000 2,000 2,000 2,000 2,000 2,000 2,000 2,000 2,000 2,000 2,000 2,000 2,000 2,000 2,000 2,000 2,000 2,000 2,000 2,000 2,000 2,000 2,000 2,000 2,000 2,000 2,000 2,000 2,000 2,000 2,000 2,000 2,000 2,000 2,000 2,000 2,000 2,000 2,000 2,000 2,000 2,000 2,000 2,000 2,000 2,000 2,000 2,000 2,000 2,000 2,000 2,000 2,000 2,000 2,000 2,000 2,000 2,000 2,000 2,000 2,000 2,000 2,000 2,000 2,000 2,000 2,000 2,000 2,000 2,000 2,000 2,000 2,000 2,000 2,000 2,000 2,000 2,000 2,000 2,000 2,000 2,000 2,000 2,000 2,000 2,000 2,000 2,000 2,000 2,000 2,000 2,000 2,000 2,000 2,000 2,000 2,000 2,000 2,000 2,000 2,000 2,000 2,000 2,000 2,000 2,000 2,000 2,000 2,000 2,000 2,000 2,000 2,000 2,000 2,000 2,000 2,000 2,000 2,000 2,000 2,000 2,000 2,000 2,000 2,000 2,000 2,000 2,000 2,000 2,000 2,000 2,000 2,000 2,000 2,000 2,000 2,000 2,000 2,000 2,000 2,000 2,000 2,000 2,000 2,000 2,000 2,000 2,000 2,000 2,000 2,000 2,000 2,000 2,000 2,000 2,000 2,000 2,000 2,000 2,000 2,000 2,000 2,000 2,000 2,000 2,000 2,000 2,000 2,000 2,000 2,000 2,000 2,000 2,000 2,000 2,000 2,000 2,000 2,000 2,000 2,000 2,000 2,000 2,000 2,000 2,000 2,000 2,000 2,000 2,000 2,000 2,000 2,000 2,000 2,000 2,000 2,000 2,000 2,000 2,000 2,000 2,000 2,000 2,000 2,000 2,000 2,000 2,000 2,000 2,000 2,000 2,000 2,000 2,000 2				•	:		• •
MEDICAID CHN 1,881,771		·		16 914 679	16 914 679	•	
NIMANCED FUNDING FOR GRIFFIN HOSPITAL 200000 2000000 2000000 2500000 2500000 2500000 2500000 2500000 25000000 25000000 25000000 25000000 25000000 25000000 25000000 25000000 25000000 25000000 25000000 25000000 25000000 25000000 25000000 25000000 25000000 25000000 25000000 25000000 25000000 25000000 25000000 25000000 25000000 25000000 25000000 25000000 25000000 25000000 25000000 25000000 25000000 25000000 25000000 25000000 25000000 25000000 250000000 250000000 250000000 250000000 250000000 250000000 250000000 250000000000			(10,565,547)				·
STAMPORD HOSPITAL	ENHANCED FUNDING FOR GRIFFIN HOSPITAL		200,000		.,,.	•	200,000
MINISTRA 1,200,000 1,200,000 1,200,000 1,200,000 1,200,000 1,200,000 1,200,000 1,200,000 1,200,000 1,200,000 1,200,000 1,200,000 1,200,000 1,200,000 1,200,000 1,200,000 1,200,000 1,200,000 1,200,000 1,200,000 1,200,000 1,200,000 1,200,000 1,200,000 1,200,000 1,200,000 1,200,000 1,200,000 1,200,000 1,200,000 1,200,000 1,200,000 1,200,000 1,200,000 1,200,000 1,200,000 1,200,000 1,200,000 1,200,000 1,200,000 1,200,000 1,200,000 1,200,000 1,200,000 1,200,000 1,200,000 1,200,000 1,200,000 1,200,000 1,200,000 1,200,000 1,200,000 1,200,000 1,200,000 1,200,000 1,200,000 1,200,000 1,200,000 1,200,000 1,200,000 1,200,000 1,200,000 1,200,000 1,200,000 1,200,000 1,200,000 1,200,000 1,200,000 1,200,000 1,200,000 1,200,000 1,200,000 1,200,000 1,200,000 1,200,000 1,200,000 1,200,000 1,200,000 1,200,000 1,200,000 1,200,000 1,200,000 1,200,000 1,200,000 1,200,000 1,200,000 1,200,000 1,200,000 1,200,000 1,200,000 1,200,000 1,200,000 1,200,000 1,200,000 1,200,000 1,200,000 1,200,000 1,200,000 1,200,000 1,200,000 1,200,000 1,200,000 1,200,000 1,200,000 1,200,000 1,200,000 1,200,000 1,200,000 1,200,000 1,200,000 1,200,000 1,200,000 1,200,000 1,200,000 1,200,000 1,200,000 1,200,000 1,200,000 1,200,000 1,200,000 1,200,000 1,200,000 1,200,000 1,200,000 1,200,000 1,200,000 1,200,000 1,200,000 1,200,000 1,200,000 1,200,000 1,200,000 1,200,000 1,200,000 1,200,000 1,200,000 1,200,000 1,200,000 1,200,000 1,200,000 1,200,000 1,200,000 1,200,000 1,200,000 1,200,000 1,200,000 1,200,000 1,200,000 1,200,000 1,200,000 1,200,000 1,200,000 1,200,000 1,200,000 1,200,000 1,200,000 1,200,000 1,200,000 1,200,000 1,200,000 1,200,000 1,200,000 1,200,000 1,200,000 1,200,000 1,200,000 1,200,000 1,200,000 1,200,000 1,200	STAMFORD HOSPITAL		•		٠,		2,500,000
NURSING HOME STAFFING 2,000,000 2,000,000 2,000,000 1,000,000 1,000,000 1,000,000 1,000,000 1,000,000 1,000,000 1,000,000 1,000,000 1,000,000 1,000,000 1,000,000 1,000,000 1,000,000 1,000,000 1,000,000 1,000,000 1,000,000 1,000,000 1,000,000 1,000,000 1,000,000 1,000,000 1,000,000 1,000,000 1,000,000 1,000,000 1,000,000 1,000,000 1,000,000 1,000,000 1,000,000 1,000,000 1,000,000 1,000,000 1,000,000 1,000,000 1,000,000 1,000,000 1,000,000 1,000,000 1,000,000 1,000,000 1,000,000 1,000,000 1,000,000 1,000,000 1,000,000 1,000,000 1,000,000 1,000,000 1,000,000 1,000,000 1,000,000 1,000,000 1,000,000 1,000,000 1,000,000 1,000,000 1,000,000 1,000,000 1,000,000 1,000,000 1,000,000 1,000,000 1,000,000 1,000,000 1,000,000 1,000,000 1,000,000 1,000,000 1,000,000 1,000,000 1,000,000 1,000,000 1,000,000 1,000,000 1,000,000 1,000,000 1,000,000 1,000,000 1,000,000 1,000,000 1,000,000 1,000,000 1,000,000 1,000,000 1,000,000 1,000,000 1,000,000 1,000,000 1,000,000 1,000,000 1,000,000 1,000,000 1,000,000 1,000,000 1,000,000 1,000,000 1,000,000 1,000,000 1,000,000 1,000,000 1,000,000 1,000,000 1,000,000 1,000,000 1,000,000 1,000,000 1,000,000 1,000,000 1,000,000 1,000,000 1,000,000 1,000,000 1,000,000 1,000,000 1,000,000 1,000,000 1,000,000 1,000,000 1,000,000 1,000,000 1,000,000 1,000,000 1,000,000 1,000,000 1,000,000 1,000,000 1,000,000 1,000,000 1,000,000 1,000,000 1,000,000 1,000,000 1,000,000 1,000,000 1,000,000 1,000,000 1,000,000 1,000,000 1,000,000 1,000,000 1,000,000 1,000,000 1,000,000 1,000,000 1,000,000 1,000,000 1,000,000 1,000,000 1,000,000 1,000,000 1,000,000 1,000,000 1,000,000 1,000,000 1,000,000 1,000,000 1,000,000 1,000,000 1,000,000 1,000,000 1,000,000 1,000,000 1,000,000 1,00	YALĖ-NEW HAVEN HOSPITAL	-	3,300,000	3,300,000			3,300,000
DELENY PROJECT 100,000	LEGAL IMMIGRANTS	-		1,200,000	•	, . -	1,200,000
ELDERLY NEALTH SCREENING		•				. . .	2,000,000
EIDERLY EXPRESS 8,000 8,000 8,000 9,000 9,000 1,000 1,000 1,000 1,000 1,000 1,000 1,000 1,000 1,000 1,000 1,000 1,000 1,000 1,000 1,000 1,000 1,000 1,000 1,000 1,000 1,000 1,000 1,000 1,000 1,000 1,000 1,000 1,000 1,000 1,000 1,000 1,000 1,000 1,000 1,000 1,000 1,000 1,000 1,000 1,000 1,000 1,000 1,000 1,000 1,000 1,000 1,000 1,000 1,000 1,000 1,000 1,000 1,000 1,000 1,000 1,000 1,000 1,000 1,000 1,000 1,000 1,000 1,000 1,000 1,000 1,000 1,000 1,000 1,000 1,000 1,000 1,000 1,000 1,000 1,000 1,000 1,000 1,000 1,000 1,000 1,000 1,000 1,000 1,000 1,000 1,000 1,000 1,000 1,000 1,000 1,000 1,000 1,000 1,000 1,000 1,000 1,000 1,000 1,000 1,000 1,000 1,000 1,000 1,000 1,000 1,000 1,000 1,000 1,000 1,000 1,000 1,000 1,000 1,000 1,000 1,000 1,000 1,000 1,000 1,000 1,000 1,000 1,000 1,000 1,000 1,000 1,000 1,000 1,000 1,000 1,000 1,000 1,000 1,000 1,000 1,000 1,000 1,000 1,000 1,000 1,000 1,000 1,000 1,000 1,000 1,000 1,000 1,000 1,000 1,000 1,000 1,000 1,000 1,000 1,000 1,000 1,000 1,000 1,000 1,000 1,000 1,000 1,000 1,000 1,000 1,000 1,000 1,000 1,000 1,000 1,000 1,000 1,000 1,000 1,000 1,000 1,000 1,000 1,000 1,000 1,000 1,000 1,000 1,000 1,000 1,000 1,000 1,000 1,000 1,000 1,000 1,000 1,000 1,000 1,000 1,000 1,000 1,000 1,000 1,000 1,000 1,000 1,000 1,000 1,000 1,000 1,000 1,000 1,000 1,000 1,000 1,000 1,000 1,000 1,000 1,000 1,000 1,000 1,000 1,000 1,000 1,000 1,000 1,000 1,000 1,000 1,000 1,000 1,000 1,000 1,000 1,000 1,000 1,000 1,000 1,000 1,000 1,000 1,000 1,000 1,000 1,000 1,000 1,000 1,000 1,000 1,000 1,000 1,00	• •	•				rita (n. 1	50,000
SERNATIC ASSESSMENT 30,000 30,000 30,000 30,000 30,000 30,000 30,000 30,000 30,000 30,000 30,000 30,000 30,000 30,000 30,000 30,000 30,000 30,000 30,000 30,000 30,000 30,000 30,000 30,000 30,000 30,000 30,000 30,000 30,000 30,000 30,000 30,000 30,000 30,000 30,000 30,000 30,000 30,000 30,000 30,000 30,000 30,000 30,000 30,000 30,000 30,000 30,000 30,000 30,000 30,000 30,000 30,000 30,000 30,000 30,000 30,000 30,000 30,000 30,000 30,000 30,000 30,000 30,000 30,000 30,000 30,000 30,000 30,000 30,000 30,000 30,000 30,000 30,000 30,000 30,000 30,000 30,000 30,000 30,000 30,000 30,000 30,000 30,000 30,000 30,000 30,000 30,000 30,000 30,000 30,000 30,000 30,000 30,000 30,000 30,000 30,000 30,000 30,000 30,000 30,000 30,000 30,000 30,000 30,000 30,000 30,000 30,000 30,000 30,000 30,000 30,000 30,000 30,000 30,000 30,000 30,000 30,000 30,000 30,000 30,000 30,000 30,000 30,000 30,000 30,000 30,000 30,000 30,000 30,000 30,000 30,000 30,000 30,000 30,000 30,000 30,000 30,000 30,000 30,000 30,000 30,000 30,000 30,000 30,000 30,000 30,000 30,000 30,000 30,000 30,000 30,000 30,000 30,000 30,000 30,000 30,000 30,000 30,000 30,000 30,000 30,000 30,000 30,000 30,000 30,000 30,000 30,000 30,000 30,000 30,000 30,000 30,000 30,000 30,000 30,000 30,000 30,000 30,000 30,000 30,000 30,000 30,000 30,000 30,000 30,000 30,000 30,000 30,000 30,000 30,000 30,000 30,000 30,000 30,000 30,000 30,000 30,000 30,000 30,000 30,000 30,000 30,000 30,000 30,000 30,000 30,000 30,000 30,000 30,000 30,000 30,000 30,000 30,000 30,000 30,000 30,000 30,000 30,000 30,000 30,000 30,000 30,000 30,000 30,000 30,000		-					80,000
THILD DAY CARE 3,879,725 3,629,725 3,629,725 7,666 7,7666 7,7666 7,7666 7,7666 7,7666 7,7666 7,7666 7,7666 7,7666 7,7666 7,7666 7,7666 7,7666 7,7666 7,7666 7,7666 7,7666 7,7666 7,7666 7,7666 7,7666 7,7666 7,7666 7,7666 7,7666 7,7666 7,7666 7,7666 7,7666 7,7666 7,7666 7,7666 7,7666 7,7666 7,7666 7,7666 7,7666 7,7666 7,7666 7,7666 7,7666 7,7666 7,7666 7,7666 7,7666 7,7666 7,7666 7,7666 7,7666 7,7666 7,7666 7,7666 7,7666 7,7666 7,7666 7,7666 7,7666 7,7666 7,7666 7,7666 7,7666 7,7666 7,7666 7,7666 7,7666 7,7666 7,7666 7,7666 7,7666 7,7666 7,7666 7,7666 7,7666 7,7666 7,7666 7,7666 7,7666 7,7666 7,7666 7,7666 7,7666 7,7666 7,7666 7,7666 7,7666 7,7666 7,7666 7,7666 7,7666 7,7666 7,7666 7,7666 7,7666 7,7666 7,7666 7,7666 7,7666 7,7666 7,7666 7,7666 7,7666 7,7666 7,7666 7,7666 7,7666 7,7666 7,7666 7,7666 7,7666 7,7666 7,7666 7,7666 7,7666 7,7666 7,7666 7,7666 7,7666 7,7666 7,7666 7,7666 7,7666 7,7666 7,7666 7,7666 7,7666 7,7666 7,7666 7,7666 7,7666 7,7666 7,7666 7,7666 7,7666 7,7666 7,7666 7,7666 7,7666 7,7666 7,7666 7,7666 7,7666 7,7666 7,7666 7,7666 7,7666 7,7666 7,7666 7,7666 7,7666 7,7666 7,7666 7,7666 7,7666 7,7666 7,7666 7,7666 7,7666 7,7666 7,7666 7,7666 7,7666 7,7666 7,7666 7,7666 7,7666 7,7666 7,7666 7,7666 7,7666 7,7666 7,7666 7,7666 7,7666 7,7666 7,7666 7,7666 7,7666 7,7666 7,7666 7,7666 7,7666 7,7666 7,7666 7,7666 7,7666 7,7666 7,7666 7,7666 7,7666 7,7666 7,7666 7,7666 7,7666 7,7666 7,7666 7,7666 7,7666 7,7666 7,7666 7,7666 7,7666 7,7666 7,7666 7,7666 7,7666 7,7666 7,7666 7,7666 7,7666 7,7666 7,7666 7,7666 7,7666 7,7666 7,7666 7,7666 7,7666 7,7666 7,7666 7,7666 7,7	GERIATRIC ASSESSMENT	<u>,</u>		•			30,000
REAL PRESONAL SERVICES 1,194,200 1,2,150 1,2,150 1,2,150 1,2,150 1,2,150 1,2,150 1,2,150 1,2,150 1,2,150 1,2,150 1,2,150 1,2,150 1,2,150 1,2,150 1,2,150 1,2,150 1,2,150 1,2,150 1,2,150 1,2,150 1,2,150 1,2,150 1,2,150 1,2,150 1,2,150 1,2,150 1,2,150 1,2,150 1,2,150 1,2,150 1,2,150 1,2,150 1,2,150 1,2,150 1,2,150 1,2,150 1,2,150 1,2,150 1,2,150 1,2,150 1,2,150 1,2,150 1,2,150 1,2,150 1,2,150 1,2,150 1,2,150 1,2,150 1,2,150 1,2,150 1,2,150 1,2,150 1,2,150 1,2,150 1,2,150 1,2,150 1,2,150 1,2,150 1,2,150 1,2,150 1,2,150 1,2,150 1,2,150 1,2,150 1,2,150 1,2,150 1,2,150 1,2,150 1,2,150 1,2,150 1,2,150 1,2,150 1,2,150 1,2,150 1,2,150 1,2,150 1,2,150 1,2,150 1,2,150 1,2,150 1,2,150 1,2,150 1,2,150 1,2,150 1,2,150 1,2,150 1,2,150 1,2,150 1,2,150 1,2,150 1,2,150 1,2,150 1,2,150 1,2,150 1,2,150 1,2,150 1,2,150 1,2,150 1,2,150 1,2,150 1,2,150 1,2,150 1,2,150 1,2,150 1,2,150 1,2,150 1,2,150 1,2,150 1,2,150 1,2,150 1,2,150 1,2,150 1,2,150 1,2,150 1,2,150 1,2,150 1,2,150 1,2,150 1,2,150 1,2,150 1,2,150 1,2,150 1,2,150 1,2,150 1,2,150 1,2,150 1,2,150 1,2,150 1,2,150 1,2,150 1,2,150 1,2,150 1,2,150 1,2,150 1,2,150 1,2,150 1,2,150 1,2,150 1,2,150 1,2,150 1,2,150 1,2,150 1,2,150 1,2,150 1,2,150 1,2,150 1,2,150 1,2,150 1,2,150 1,2,150 1,2,150 1,2,150 1,2,150 1,2,150 1,2,150 1,2,150 1,2,150 1,2,150 1,2,150 1,2,150 1,2,150 1,2,150 1,2,150 1,2,150 1,2,150 1,2,150 1,2,150 1,2,150 1,2,150 1,2,150 1,2,150 1,2,150 1,2,150 1,2,150 1,2,150 1,2,150 1,2,150 1,2,150 1,2,150 1,2,150 1,2,150 1,2,150 1,2,150 1,2,150 1,2,150 1,2,150 1,2,150 1,2,150 1,2,150 1,2,150 1,2,150 1,2,150 1,2,150 1,2,150 1,2,150 1,2,150 1,2,150 1,2,150 1,2,150 1,2,150 1,2,150	CHILD DAY CARE	3,629,725		3,629,725	3,629,725		
TEEN PREGNANCY PREVENTION 1,192,420 25,000 1,217,220 1,029,958 162,462 25,668 25,668 25,668 25,068 25,068 25,068 25,068 25,068 25,068 25,068 25,068 25,068 25,068 25,068 25,068 25,068 25,068 25,068 25,068 25,068 25,068 25,068 25,068 25,068 25,068 25,068 25,068 25,068 25,068 25,068 25,068 25,068 25,068 25,068 25,068 25,068 25,068 25,068 25,068 25,068 25,068 25,068 25,068 25,068 25,068 25,068 25,068 25,068 25,068 25,068 25,068 25,068 25,068 25,068 25,068 25,068 25,068 25,068 25,068 25,068 25,068 25,068 25,068 25,068 25,068 25,068 25,068 25,068 25,068 25,068 25,068 25,068 25,068 25,068 25,068 25,068 25,068 25,068 25,068 25,068 25,068 25,068 25,068 25,068 25,068 25,068 25,068 25,068 25,068 25,068 25,068 25,068 25,068 25,068 25,068 25,068 25,068 25,068 25,068 25,068 25,068 25,068 25,068 25,068 25,068 25,068 25,068 25,068 25,068 25,068 25,068 25,068 25,068 25,068 25,068 25,068 25,068 25,068 25,068 25,068 25,068 25,068 25,068 25,068 25,068 25,068 25,068 25,068 25,068 25,068 25,068 25,068 25,068 25,068 25,068 25,068 25,068 25,068 25,068 25,068 25,068 25,068 25,068 25,068 25,068 25,068 25,068 25,068 25,068 25,068 25,068 25,068 25,068 25,068 25,068 25,068 25,068 25,068 25,068 25,068 25,068 25,068 25,068 25,068 25,068 25,068 25,068 25,068 25,068 25,068 25,068 25,068 25,068 25,068 25,068 25,068 25,068 25,068 25,068 25,068 25,068 25,068 25,068 25,068 25,068 25,068 25,068 25,068 25,068 25,068 25,068 25,068 25,068 25,068 25,068 25,068 25,068 25,068 25,068 25,068 25,068 25,068 25,068 25,068 25,068 25,068 25,068 25,068 25,068 25,068 25,068 25,068 25,068 25,068 25,068 25,068 25,068 25,068			-		•	:	
SERVICES TO THE ELDERLY 94 226 94 226 94 226 94 226 94 226 94 226 94 226 94 226 94 226 94 226 94 226 94 226 94 226 94 226 94 226 94 226 94 226 94 226 94 226 94 226 94 226 94 226 94 226 94 226 94 226 94 226 94 226 94 226 94 226 94 226 94 226 94 226 94 226 94 226 94 226 94 226 94 226 94 226 94 226 94 226 94 226 94 226 94 226 94 226 94 226 94 226 94 226 94 226 94 226 94 226 94 226 94 226 94 226 94 226 94 226 94 226 94 226 94 226 94 226 94 226 94 226 94 226 94 226 94 226 94 226 94 226 94 226 94 226 94 226 94 226 94 226 94 226 94 226 94 226 94 226 94 226 94 226 94 226 94 226 94 226 94 226 94 226 94 226 94 226 94 226 94 226 94 226 94 226 94 226 94 226 94 226 94 226 94 226 94 226 94 226 94 226 94 226 94 226 94 226 94 226 94 226 94 226 94 226 94 226 94 226 94 226 94 226 94 226 94 226 94 226 94 226 94 226 94 226 94 226 94 226 94 226 94 226 94 226 94 226 94 226 94 226 94 226 94 226 94 226 94 226 94 226 94 226 94 226 94 226 94 226 94 226 94 226 94 226 94 226 94 226 94 226 94 226 94 226 94 226 94 226 94 226 94 226 94 226 94 226 94 226 94 226 94 226 94 226 94 226 94 226 94 226 94 226 94 226 94 226 94 226 94 226 94 226 94 226 94 226 94 226 94 226 94 226 94 226 94 226 94 226 94 226 94 226 94 226 94 226 94 226 94 226 94 226 94 226 94 226 94 226 94 226 94 226 94 226 94 226 94 226 94 226 94 226 94 226 94 226 94 226 94 226 94 226 94 226 94 226 94 226 94 226 94 226 94 226 94 226 94 226 94 226 94 226 94 226 94 226 94 226 94 226 94 226 94 226 94 226 94 226 94 226 94 226 94 226 94 226 94 226 94 226 94 226 94 226 94 226 94 226 94 226 94 226 94 226 94 226 94 226 94 226 94 226 94 226 94 226 94			25.000			-	•
FOUNDRHOMELESS SERVICES 592,427 592,427 592,427 592,427 592,427 592,427 592,427 592,427 592,427 592,427 592,427 592,427 592,427 592,427 592,427 592,427 592,427 592,427 592,427 592,427 592,427 592,427 592,427 592,427 592,427 592,427 592,427 592,427 592,427 592,427 592,427 592,427 592,427 592,427 592,427 592,427 592,427 592,427 592,427 592,427 592,427 592,427 592,427 592,427 592,427 592,427 592,427 592,427 592,427 592,427 592,427 592,427 592,427 592,427 592,427 592,427 592,427 592,427 592,427 592,427 592,427 592,427 592,427 592,427 592,427 592,427 592,427 592,427 592,427 592,427 592,427 592,427 592,427 592,427 592,427 592,427 592,427 592,427 592,427 592,427 592,427 592,427 592,427 592,427 592,427 592,427 592,427 592,427 592,427 592,427 592,427 592,427 592,427 592,427 592,427 592,427 592,427 592,427 592,427 592,427 592,427 592,427 592,427 592,427 592,427 592,427 592,427 592,427 592,427 592,427 592,427 592,427 592,427 592,427 592,427 592,427 592,427 592,427 592,427 592,427 592,427 592,427 592,427 592,427 592,427 592,427 592,427 592,427 592,427 592,427 592,427 592,427 592,427 592,427 592,427 592,427 592,427 592,427 592,427 592,427 592,427 592,427 592,427 592,427 592,427 592,427 592,427 592,427 592,427 592,427 592,427 592,427 592,427 592,427 592,427 592,427 592,427 592,427 592,427 592,427 592,427 592,427 592,427 592,427 592,427 592,427 592,427 592,427 592,427 592,427 592,427 592,427 592,427 592,427 592,427 592,427 592,427 592,427 592,427 592,427 592,427 592,427 592,427 592,427 592,427 592,427 592,427 592,427 592,427 592,427 592,427 592,427 592,427 592,427 592,427 592,427 592,427 592,427 592,427 592,427 592,427 592,427			25,000			162,462	25,000
TOTAL HUMAN SERVICES 3,555,552,266 62,275,373 3,617,827,603 3,589,653,137 12,635,614 15,538, 10 10,538, 10 1,635,614 15,538, 10 10,538, 10 10,538, 10 10,538, 10 10,538, 10 10,538, 10 10,538, 10 10,538, 10 10,538, 10 10,538, 10 10,538, 10 10,538, 10 10,538, 10 10,538, 10 10,538, 10 10,538, 10 10,538, 10 10,538, 10 10,538, 10 10,538, 10 10,538, 10 10,538, 10 10,538, 10 10,538, 10 10,538, 10 10,538, 10 10,538, 10 10,538, 10 10,538, 10 10,538, 10 10,538, 10 10,538, 10 10,538, 10 10,538, 10 10,538, 10 10,538, 10 10,538, 10 10,538, 10 10,538, 10 10,538, 10 10,538, 10 10,538, 10 10,538, 10 10,538, 10 10,538, 10 10,538, 10 10,538, 10 10,538, 10 10,538, 10 10,538, 10 10,538, 10 10,538, 10 10,538, 10 10,538, 10 10,538, 10 10,538, 10 10,538, 10 10,538, 10 10,538, 10 10,538, 10 10,538, 10 10,538, 10 10,538, 10 10,538, 10 10,538, 10 10,538, 10 10,538, 10 10,538, 10 10,538, 10 10,538, 10 10,538, 10 10,538, 10 10,538, 10 10,538, 10 10,538, 10 10,538, 10 10,538, 10 10,538, 10 10,538, 10 10,538, 10 10,538, 10 10,538, 10 10,538, 10 10,538, 10 10,538, 10 10,538, 10 10,538, 10 10,538, 10 10,538, 10 10,538, 10 10,538, 10 10,538, 10 10,538, 10 10,538, 10 10,538, 10 10,538, 10 10,538, 10 10,538, 10 10,538, 10 10,538, 10 10,538, 10 10,538, 10 10,538, 10 10,538, 10 10,538, 10 10,538, 10 10,538, 10 10,538, 10 10,538, 10 10,538, 10 10,538, 10 10,538, 10 10,538, 10 10,538, 10 10,538, 10 10,538, 10 10,538, 10 10,538, 10 10,538, 10 10,538, 10 10,538, 10 10,538, 10 10,538, 10 10,538, 10 10,538, 10 10,538, 10 10,538, 10 10,538, 10 10,538, 10 10,538, 10 10,538, 10 10,538, 10 10,538, 10 10,538, 10 10,538, 10 10,538, 10 10,538, 10 10,538, 10 10,538, 10 10,538, 10 10,538, 10 10,538, 10 10,538, 10 10,538, 10 10,538, 10 10,538, 10 10,538, 10			-				
DEPARTMENT OF EDUCATION PERSONAL SERVICES 118,277,088 1,441,188 13,268,246 13,208,369 - 59, 20UPMENT 141,000 - 141,000 141,000 141,000 INSTITUTES FOR EDUCATORS 305,600 - 305,600 290,318 15,282 SASIC SKILLS EXAM TEACHERS IN TRAINING 1,179,513 1,179,513 1,179,513 1,179,513 1,179,513 1,179,513 1,179,513 1,179,513 1,179,513 1,179,513 1,179,513 1,179,513 1,179,513 1,179,513 1,179,513 1,179,513 1,179,513 1,179,513 1,179,513 1,179,513 1,179,513 1,179,513 1,179,513 1,179,513 1,179,513 1,179,513 1,179,513 1,179,513 1,179,513 1,179,513 1,179,513 1,179,513 1,179,513 1,179,513 1,179,513 1,179,513 1,179,513 1,179,513 1,179,513 1,179,513 1,179,513 1,179,513 1,179,513 1,179,513 1,179,513 1,179,513 1,179,513 1,179,513 1,179,513 1,179,513 1,179,513 1,179,513 1,179,513 1,179,513 1,179,513 1,179,513 1,179,513 1,179,513 1,179,513 1,179,513 1,179,513 1,179,513 1,179,513 1,179,513 1,179,513 1,179,513 1,179,513 1,179,513 1,179,513 1,179,513 1,179,513 1,179,513 1,179,513 1,179,513 1,179,513 1,179,513 1,179,513 1,179,513 1,179,513 1,179,513 1,179,513 1,179,513 1,179,513 1,179,513 1,179,513 1,179,513 1,179,513 1,179,513 1,179,513 1,179,513 1,179,513 1,179,513 1,179,513 1,179,513 1,179,513 1,179,513 1,179,513 1,179,513 1,179,513 1,179,513 1,179,513 1,179,513 1,179,513 1,179,513 1,179,513 1,179,513 1,179,513 1,179,513 1,179,513 1,179,513 1,179,513 1,179,513 1,179,513 1,179,513 1,179,513 1,179,513 1,179,513 1,179,513 1,179,513 1,179,513 1,179,513 1,179,513 1,179,513 1,179,513 1,179,513 1,179,513 1,179,513 1,179,513 1,179,513 1,179,513 1,179,513 1,179,513 1,179,513 1,179,513 1,179,513 1,179,513 1,179,513 1,179,513 1,179,513 1,179,513 1,179,513 1,179,513 1,179,513 1,179,513 1,179,513 1,179,513 1,179,513 1,179,513 1,179,513 1,179,513 1,179,513 1,179,513 1,179,513 1,179,513 1,179,513 1,179,513 1,179,513 1,179,513 1,179,513 1,179,513 1,179,513 1,179,513 1,179,513 1,179,513 1,179,513 1,179,513 1,179,513 1,179,513 1,179,513 1,179,513 1,179,513 1,179,513 1,179,513 1,179,513 1,179,513 1,179,513 1,179,513 1,179,513 1,179,513 1,179,513 1,179,513			62,275,337			12,635,614	. 15,538,852
DEPARTMENT OF EDUCATION PERSONAL SERVICES 110,470,655 2,407,368 112,878,023 111,959,685 918,338 170,470,655 111,470,0855 111,470,0855 111,470,0855 111,470,0855 111,208,369 - 59,500 141,000 141,000 141,000 141,000 141,000 141,000 141,000 141,000 141,000 141,000 141,000 141,000 141,000 141,000 141,000 141,000 141,000 141,000 141,000 141,000 141,000 141,000 141,000 141,000 141,000 141,000 141,000 141,000 141,000 141,000 141,000 141,000 141,000 141,000 141,000 141,000 141,000 141,000 141,000 141,000 141,000 141,000 141,000 141,000 141,000 141,000 141,000 141,000 141,000 141,000 141,000 141,000 141,000 141,000 141,000 141,000 141,000 141,000 141,000 141,000 141,000 141,000 140,000 140,000 140,000 140,000 140,000 140,000 140,000 140,000 140,000 140,000 140,000 140,000 140,000 140,000 140,000 140,000 140,000 140,000 140,000 140,000 140,000 140,000 140,000 140,000 140,000 140,000 140,000 140,000 140,000 140,000 140,000 140,000 140,000 140,000 140,000 140,000 140,000 140,000 140,000 140,000 140,000 140,000 140,000 140,000 140,000 140,000 140,000 140,000 140,000 140,000 140,000 140,000 140,000 140,000 140,000 140,000 140,000 140,000 140,000 140,000 140,000 140,000 140,000 140,000 140,000 140,000 140,000 140,000 140,000 140,000 140,000 140,000 140,000 140,000 140,000 140,000 140,000 140,000 140,000 140,000 140,000 140,000 140,000 140,000 140,000 140,000 140,000 140,000 140,000 140,000 140,000 140,000 140,000 140,000 140,000 140,000 140,000 140,000 140,000 140,000 140,000 140,000 140,000 140,000 140,000 140,000 140,000 140,000 140,000 140,000 140,000 140,000 140,000 140,000 140,000 140,000 140,000 140,000 140,000 140,000 140,000 140,0	TOTAL HUMAN SERVICES	3,555,552,266	62,275,337	3,617,827,603	3,589,653,137	12,635,614	15,538,852
DEPARTMENT OF EDUCATION PERSONAL SERVICES 110,470,655 2,407,368 112,878,023 111,959,685 918,338 170,470,655 111,470,0855 111,470,0855 111,470,0855 111,470,0855 111,208,369 - 59,500 141,000 141,000 141,000 141,000 141,000 141,000 141,000 141,000 141,000 141,000 141,000 141,000 141,000 141,000 141,000 141,000 141,000 141,000 141,000 141,000 141,000 141,000 141,000 141,000 141,000 141,000 141,000 141,000 141,000 141,000 141,000 141,000 141,000 141,000 141,000 141,000 141,000 141,000 141,000 141,000 141,000 141,000 141,000 141,000 141,000 141,000 141,000 141,000 141,000 141,000 141,000 141,000 141,000 141,000 141,000 141,000 141,000 141,000 141,000 141,000 141,000 141,000 140,000 140,000 140,000 140,000 140,000 140,000 140,000 140,000 140,000 140,000 140,000 140,000 140,000 140,000 140,000 140,000 140,000 140,000 140,000 140,000 140,000 140,000 140,000 140,000 140,000 140,000 140,000 140,000 140,000 140,000 140,000 140,000 140,000 140,000 140,000 140,000 140,000 140,000 140,000 140,000 140,000 140,000 140,000 140,000 140,000 140,000 140,000 140,000 140,000 140,000 140,000 140,000 140,000 140,000 140,000 140,000 140,000 140,000 140,000 140,000 140,000 140,000 140,000 140,000 140,000 140,000 140,000 140,000 140,000 140,000 140,000 140,000 140,000 140,000 140,000 140,000 140,000 140,000 140,000 140,000 140,000 140,000 140,000 140,000 140,000 140,000 140,000 140,000 140,000 140,000 140,000 140,000 140,000 140,000 140,000 140,000 140,000 140,000 140,000 140,000 140,000 140,000 140,000 140,000 140,000 140,000 140,000 140,000 140,000 140,000 140,000 140,000 140,000 140,000 140,000 140,000 140,000 140,000 140,000 140,000 140,000 140,0	2010 - T-01 - MIONING - MDD - DVD	•		•	* * * * * * * * * * * * * * * * * * * *	وه في المراجعين. المحاسبين	Si ta in the
PERSONAL SERVICES 110,470,655 2,407,368 112,878,023 111,959,685 918,338 171 111,959,685 918,338 171 111,959,685 918,338 171 111,959,685 918,338 171 111,959,685 918,338 171 111,951 13,208,246 13,208,369 5,59 141,100 141,000 141,000 141,000 141,000 141,000 141,000 141,000 141,000 141,000 141,000 141,000 141,000 141,000 141,000 141,000 141,000 141,000 141,000 141,000 141,000 141,000 141,000 141,000 141,000 141,000 141,000 141,000 141,000 141,000 141,000 141,000 141,000 141,000 141,000 141,000 141,000 141,000 141,000 141,000 141,000 141,000 141,000 141,000 141,000 141,000 141,000 141,000 141,000 141,000 141,000 141,000 141,000 141,000 141,000 141,000 141,000 141,000 141,000 141,000 141,000 141,000 141,000 141,000 141,000 141,000 141,000 141,000 141,000 141,000 141,000 141,000 141,000 141,000 141,000 141,000 141,000 141,000 141,000 141,000 141,000 141,000 141,000 141,000 141,000 141,000 141,000 141,000 141,000 141,000 141,000 141,000 141,000 141,000 141,000 141,000 141,000 141,000 141,000 141,000 141,000 141,000 141,000 141,000 141,000 141,000 141,000 141,000 141,000 141,000 141,000 141,000 141,000 141,000 141,000 141,000 141,000 141,000 141,000 141,000 141,000 141,000 141,000 141,000 141,000 141,000 141,000 141,000 141,000 141,000 141,000 141,000 141,000 141,000 141,000 141,000 141,000 141,000 141,000 141,000 141,000 141,000 141,000 141,000 141,000 141,000 141,000 141,000 141,000 141,000 141,000 141,000 141,000 141,000 141,000 141,000 141,000 141,000 141,000 141,000 141,000 141,000 141,000 141,000 141,000 141,000 141,000 141,000 141,000 141,000 141,000 141,000 141,000 141,000 141,000 141,000 141,000 141,000 141,000 1		*					It t
1,827,058 1,441,188 13,268,246 13,208,369							
141,000						918,338	
NSTITUTES FOR EDUCATORS 305,600 305,600 305,600 305,600 305,600 305,600 305,600 305,600 305,600 305,600 305,600 305,600 305,600 305,600 305,600 305,600 305,600 305,600 305,600 305,600 305,600 305,600 305,600 305,600 305,600 305,600 305,600 305,600 305,600 305,600 305,600 305,600 305,600 305,600 305,600 305,600 305,600 305,600 305,600 305,600 305,600 305,600 305,600 305,600 305,600 305,600 305,600 305,600 305,600 305,600 305,600 305,600 305,600 305,600 305,600 305,600 305,600 305,600 305,600 305,600 305,600 305,600 305,600 305,600 305,600 305,600 305,600 305,600 305,600 305,600 305,600 305,600 305,600 305,600 305,600 305,600 305,600 305,600 305,600 305,600 305,600 305,600 305,600 305,600 305,600 305,600 305,600 305,600 305,600 305,600 305,600 305,600 305,600 305,600 305,600 305,600 305,600 305,600 305,600 305,600 305,600 305,600 305,600 305,600 305,600 305,600 305,600 305,600 305,600 305,600 305,600 305,600 305,600 305,600 305,600 305,600 305,600 305,600 305,600 305,600 305,600 305,600 305,600 305,600 305,600 305,600 305,600 305,600 305,600 305,600 305,600 305,600 305,600 305,600 305,600 305,600 305,600 305,600 305,600 305,600 305,600 305,600 305,600 305,600 305,600 305,600 305,600 305,600 305,600 305,600 305,600 305,600 305,600 305,600 305,600 305,600 305,600 305,600 305,600 305,600 305,600 305,600 305,600 305,600 305,600 305,600 305,600 305,600 305,600 305,600 305,600 305,600 305,600 305,600 305,600 305,600 305,600 305,600 305,600 305,600 305,600 305,600 305,600 305,600 305,600 305,600 305,600 305,600 305,600 305,600 305,600 305,600 305,600 305,600 305,600 305,600 305,600 305,600 305,600 305,600 305,600 305,600 305,600 305,600 305,600 305,600 305,600 305,600 305,600 305,600 305,600 305,600 305,600 305,600 305,600 305,600 305,600 305,600 305,600 305,600 305,600 305,600 305,600 305,600 305,600 305,600 305,600 305,600 305,600 305,600 305,600 305,600 305,600 305,600 305,600 305,600 305,600 305,600 305,600 305,600 305,600 305,600 305,600 305,600 305,600 305,600 305,600 305,600 305,600 305,600 305,600 305,600 305,60			1,441,188				59,87
BASIC SKILLS EXAM TEACHERS IN TRAINING 1,179,513 1,120,537 58,976 7 7 7 7 7 7 7 7 7 7 7 7 7 7 7 7 7 7	•	·	-			15 707	
TEACHERS' STANDARDS IMPLEMENTATION PROGRAM 3,521,372 2,816,547 2,806,0730 215,817 2,816,547 2,806,0730 215,817 2,816,547 2,806,0730 215,817 2,816,547 2,806,0730 215,817 2,816,547 2,816,547 2,816,547 2,816,547 2,816,547 2,816,547 2,816,547 2,816,547 2,816,547 2,816,547 2,816,547 2,816,547 2,816,547 2,816,547 2,816,547 2,816,547 2,816,547 2,816,547 2,816,547 2,816,547 2,816,547 2,816,547 2,816,547 2,816,547 2,816,547 2,816,547 2,816,547 2,816,547 2,816,547 2,816,547 2,816,547 2,816,547 2,816,547 2,816,547 2,816,547 2,816,547 2,816,547 2,816,547 2,816,547 2,816,547 2,816,547 2,816,547 2,816,547 2,816,547 2,816,547 2,816,547 2,816,547 2,816,547 2,816,547 2,816,547 2,816,547 2,816,547 2,816,547 2,816,547 2,816,547 2,816,547 2,816,547 2,816,547 2,816,547 2,816,547 2,816,547 2,816,547 2,816,547 2,816,547 2,816,547 2,816,547 2,816,547 2,816,547 2,816,547 2,816,547 2,816,547 2,816,547 2,816,547 2,816,547 2,816,547 2,816,547 2,816,547 2,816,547 2,816,547 2,816,547 2,816,547 2,816,547 2,816,547 2,816,547 2,816,547 2,816,547 2,816,547 2,816,547 2,816,547 2,816,547 2,816,547 2,816,547 2,816,547 2,816,547 2,816,547 2,816,547 2,816,547 2,816,547 2,816,547 2,816,547 2,816,547 2,816,547 2,816,547 2,816,547 2,816,547 2,816,547 2,816,547 2,816,547 2,816,547 2,816,547 2,816,547 2,816,547 2,816,547 2,816,547 2,816,547 2,816,547 2,816,547 2,816,547 2,816,547 2,816,547 2,816,547 2,816,547 2,816,547 2,816,547 2,816,547 2,816,547 2,816,547 2,816,547 2,816,547 2,816,547 2,816,547 2,816,547 2,816,547 2,816,547 2,816,547 2,816,547 2,816,547 2,816,547 2,816,547 2,816,547 2,816,547 2,816,547 2,816,547 2,816,547 2,816,547 2,816,547 2,816,547 2,816,547 2,816,547 2,816,547 2,816,547 2,816,547 2,816,547 2,816,547 2,816,547 2,816,547 2,816,547 2,816,547 2,816,547 2,816,547 2,816,547 2,816,547 2,816,547 2,816,547 2,816,547 2,816,547 2,816,547 2,816,547 2,816,547 2,816,547 2,816,547 2,816,547 2,816,547 2,816,547 2,816,547 2,816,547 2,816,547 2,816,547 2,816,547 2,816,547 2,816,547 2,816,547 2,816,547 2,816,547 2,816,547 2,816,547 2,816,547 2,816,5	BASIC SKILLS EXAM TEACHERS IN TRAINING						2. 25
EARLY CHILDHOOD PROGRAM 2,816,547 - 2,816,547 - 2,816,547 - 2,816,547 - 2,816,547 - 2,816,547 - 2,816,547 - 2,816,547 - 2,816,547 - 2,816,547 - 2,816,547 - 2,816,547 - 2,816,547 - 2,816,547 - 2,816,547 - 2,816,547 - 2,816,547 - 2,816,547 - 2,816,547 - 2,816,547 - 2,816,547 - 2,816,547 - 2,816,547 - 2,816,547 - 2,816,547 - 2,816,547 - 2,816,547 - 2,816,547 - 2,816,547 - 2,816,547 - 2,816,547 - 2,816,547 - 2,816,547 - 2,816,547 - 2,816,547 - 2,816,547 - 2,816,547 - 2,816,547 - 2,816,547 - 2,816,547 - 2,816,547 - 2,816,547 - 2,816,547 - 2,816,547 - 2,816,547 - 2,816,547 - 2,816,547 - 2,816,547 - 2,816,547 - 2,816,547 - 2,816,547 - 2,816,547 - 2,816,547 - 2,816,547 - 2,816,547 - 2,816,547 - 2,816,547 - 2,816,547 - 2,816,547 - 2,816,547 - 2,816,547 - 2,816,547 - 2,816,547 - 2,816,547 - 2,816,547 - 2,816,547 - 2,816,547 - 2,816,547 - 2,816,547 - 2,816,547 - 2,816,547 - 2,816,547 - 2,816,547 - 2,816,547 - 2,816,547 - 2,816,547 - 2,816,547 - 2,816,547 - 2,816,547 - 2,816,547 - 2,816,547 - 2,816,547 - 2,816,547 - 2,816,547 - 2,816,547 - 2,816,547 - 2,816,547 - 2,816,547 - 2,816,547 - 2,816,547 - 2,816,547 - 2,816,547 - 2,816,547 - 2,816,547 - 2,816,547 - 2,816,547 - 2,816,547 - 2,816,547 - 2,816,547 - 2,816,547 - 2,816,547 - 2,816,547 - 2,816,547 - 2,816,547 - 2,816,547 - 2,816,547 - 2,816,547 - 2,816,547 - 2,816,547 - 2,816,547 - 2,816,547 - 2,816,547 - 2,816,547 - 2,816,547 - 2,816,547 - 2,816,547 - 2,816,547 - 2,816,547 - 2,816,547 - 2,816,547 - 2,816,547 - 2,816,547 - 2,816,547 - 2,816,547 - 2,816,547 - 2,816,547 - 2,816,547 - 2,816,547 - 2,816,547 - 2,816,547 - 2,816,547 - 2,816,547 - 2,816,547 - 2,816,547 - 2,816,547 - 2,816,547 - 2,816,547 - 2,816,547 - 2,816,547 - 2,816,547 - 2,816,547 - 2,816,547 - 2,816,547 - 2,816,547 - 2,816,547 - 2,816,547 - 2,816,547 - 2,816,547 - 2,816,547 - 2,816,547 - 2,816,547 - 2,816,547 - 2,816,547 - 2,816,547 - 2,816,547 - 2,816,547 - 2,816,547 - 2,816,547 - 2,816,547 - 2,816,547 - 2,816,547 - 2,816,547 - 2,816,547 - 2,816,547 - 2,816,547 - 2,816,547 - 2,816,547 - 2,816,547 - 2,816,	TEACHERS' STANDARDS IMPLEMENTATION PROGRAM		-				F 3
ADMIN - MAGNET SCHOOLS - 333,412 333,412 311,177 22,235 ADMIN - EXTENDED SCHOOL HOURS - 79,718 79,718 76,222 3,496 ADMIN - EXTENDED SCHOOL HOURS - 79,718 79,718 76,222 3,496 ADMIN - EXTENDED SCHOOL HOURS - 79,718 79,718 76,222 3,496 ADMIN - EXTENDED SCHOOL HOURS - 885,000 885,000 885,000 - 865,000 885,000 - 62,71,931 - 62,71,931 - 62,71,931 6,71,930 1 - 62,71,931 - 62,71,931 6,72,930 1 - 62,71,931 - 62,71,931 6,72,930 1 - 62,71,931 - 62,71,931 6,72,930 1 - 62,71,931 - 62,71,931 6,72,930 1 - 62,71,931 - 62,71,931 6,72,930 1 - 62,71,931 - 62,71,931 6,72,930 1 - 62,71,931 - 62,71,931 6,72,930 1 - 62,71,931 - 62,71,931 6,72,930 1 - 62,71,931 - 62,71,931 6,72,930 1 - 62,71,931 - 62,71,931 6,72,930 1 - 62,71,931 - 62,71,931 6,72,930 1 - 62,71,931 - 62,71,931 6,72,930 1 - 62,71,931 - 62,71,931 6,72,930 1 - 62,71,931 - 62,71,931 6,72,930 1 - 62,71,931 - 62,71,931 6,72,930 1 - 62,71,931 - 62,71,931 6,72,930 1 - 62,71,931 - 62,71,931 6,72,930 1 - 62,71,931 - 62,71,931 6,72,930 1 - 62,71,931 - 62,71,931 6,72,930 1 - 62,71,931 - 62,71,931 6,72,930 1 - 62,71,931 - 62,71,931 6,72,930 1 - 62,71,931 - 62,71,931 6,72,930 1 - 62,71,931 - 62,71,931 6,72,930 1 - 62,71,931 - 62,71,931 6,72,930 1 - 62,71,931 - 62,71,931 6,72,930 1 - 62,71,931 - 62,71,931 6,72,930 1 - 62,71,931 - 62,71,931 6,72,930 1 - 62,71,931 - 62,71,931 6,72,930 1 - 62,71,931 - 62,71,931 6,72,930 1 - 62,71,931 - 62,71,931 6,72,930 1 - 62,71,931 - 62,71,931 6,72,930 1 - 62,71,931 - 62,71,931 6,72,930 1 - 62,71,931 - 62,71,931 6,72,930 1 - 62,71,931 - 62,71,931 6,72,930 1 - 62,71,931 - 62,71,931 6,72,930 1 - 62,71,931 - 62,71,931 6 - 62,71,931 - 62,71,931 6 - 62,71,931 - 62,71,931 6 - 62,71,931 - 62,71,931 6 - 62,71,931 - 62,71,931 6 - 62,71,931 - 62,71,931 6 - 62,71,931 - 62,71,931 6 - 62,71,931 - 62,71,931 6 - 62,71,931 - 62,71,931 6 - 62,71,931 - 62,71,931 6 - 62,71,931 - 62,71,931 6 - 62,71,931 - 62,71,931 6 - 62,71,931 - 62,71,931 6 - 62,71,931 - 62,71,931 6 - 62,71,931 - 62,71,931 6 - 62,71,931 - 62,71,931 6 - 62,71,931 - 62,71,931 6 - 62,71,931 - 62,71,931 6	EARLY CHILDHOOD PROGRAM		-				
ADMIN - EXTENDED SCHOOL HOURS ADMIN - TOTAL EDUCATION ADMINISTRATION	ADMIN - EARLY READING SUCCESS	-	203,554	203,554	203,554	*	
ADULT EDUCATION ADMINISTRATION	ADMIN - MAGNET SCHOOLS		333,412	333,412	311,177	22,235	
DEVELOPMENT OF MASTERY EXAMS - GRADES 4, 6 AND 8 ADMIN - INTERDISTRICT COOPERATIVE PROGRAM - 129,561 129,561 111,582 17,979 PRIMARY MENTAL HEALTH 500,762 - 500,762 500,762 - 500,762 - 58,522 58,522 53,231 5,291 ADMIN - YOUTH SERVICE BUREAUS - 58,500 - 285,000 285,000 - 285,000 285,000 - 285,000 285,000 - 285,000 5 285,000 5 285,000 5 285,000 5 285,000 5 285,000 5 285,000 5 285,000 5 285,000 5 285,000 5 285,000 5 285,000 5 285,000 5 285,000 5 285,000 5 285,000 5 285,000 5 285,000 5 285,000 5 285,000 5 285,000 5 285,000 5 285,000 5 285,000 5 285,000 5 285,000 5 285,000 5 285,000 5 285,000 5 285,000 5 285,000 5 285,000 5 285,000 5 285,000 5 285,000 5 285,000 5 285,000 5 285,000 5 285,000 5 285,000 5 285,000 5 285,000 5 285,000 5 285,000 5 285,000 5 285,000 5 285,000 5 285,000 5 285,000 5 285,000 5 285,000 5 285,000 5 285,000 5 285,000 5 285,000 5 285,000 5 285,000 5 285,000 5 285,000 5 285,000 5 285,000 5 285,000 5 285,000 5 285,000 5 285,000 5 285,000 5 285,000 5 285,000 5 285,000 5 285,000 5 285,000 5 285,000 5 285,000 5 285,000 5 285,000 5 285,000 5 285,000 5 285,000 5 285,000 5 285,000 5 285,000 5 285,000 5 285,000 5 285,000 5 285,000 5 285,000 5 285,000 5 285,000 5 285,000 5 285,000 5 285,000 5 285,000 5 285,000 5 285,000 5 285,000 5 285,000 5 285,000 5 285,000 5 285,000 5 285,000 5 285,000 5 285,000 5 285,000 5 285,000 5 285,000 5 285,000 5 285,000 5 285,000 5 285,000 5 285,000 5 285,000 5 285,000 5 285,000 5 285,000 5 285,000 5 285,000 5 285,000 5 285,000 5 285,000 5 285,000 5 285,000 5 285,000 5 285,000 5 285,000 5 285,000 5 285,000 5 285,000 5 285,000 5 285,000 5 285,000 5 285,000 5 285,000 5 285,000 5 285,000 5 285,000 5 285,000 5 285,000 5 285,000 5 285,000 5 285,000 5 285,000 5 285,000 5 285,000 5 285,000 5 285,000 5 285,000 5 285,000 5 285,000 5 285,000 5 285,000 5 285,000 5 285,000 5 285,000 5 285,000 5 285,000 5 285,000 5 285,000 5 285,000 5 285,000 5 285,000 5 285,000 5 285,000 5 285,000 5 285,000 5 285,000 5 285,000 5 285,000 5 285,000 5 285,000 5 285,000 5 285,000 5 285,000 5 285,000 5 285	ADMIN - EXTENDED SCHOOL HOURS	•	·	•		3,496	
ADMIN - INTERDISTRICT COOPERATIVE PROGRAM - 129,561 129,561 111,582 17,979 PRIMARY MENTAL HEALTH 500,762 - 500,762 500,762 - 500,762 ADMIN - YOUTH SERVICE BUREAUS - 58,522 58,522 53,231 5,291 ADULT EDUCATION ACTION 285,000 - 285,000 285,000 - 285,000 READING INSTITUTES 1,881,771 (940,885) 940,886 940,885 1 FEACHER TRAINING 564,531 (564,531) FEACHER TRAINING FOR ADMIN - TRAINING 564,531 (564,531) FOR ADMIN - TRAINING TRAINING 564,531 (564,531) FOR ADMIN - TRAINING TRAINING TRAINING	ADULT EDUCATION ADMINISTRATION		885,000				
PRIMARY MENTAL HEALTH 500,762 - 58,522 53,231 5,291 ADMIN - YOUTH SERVICE BUREAUS - 58,522 53,231 5,291 ADULT EDUCATION ACTION 285,000 - 285,000 285,000 - 285,000 - 285,000 - 285,000 - 285,000 - 285,000 - 285,000 - 285,000 - 285,000 - 285,000 - 285,000 - 285,000 - 285,000 - 285,000 - 285,000 - 285,000 - 285,000 - 285,000 - 285,000 - 285,000 - 285,000 - 285,000 - 285,000 - 285,000 - 285,000 - 285,000 - 285,000 - 285,000 - 285,000 - 285,000 - 285,000 - 285,000 - 285,000 - 285,000 - 285,000 - 285,000 - 285,000 - 285,000 - 285,000 - 285,000 - 285,000 - 285,000 - 285,000 - 285,000 - 285,000 - 285,000 - 285,000 - 285,000 - 285,000 - 285,000 - 285,000 - 285,000 - 285,000 - 285,000 - 285,000 - 285,000 - 285,000 - 285,000 - 285,000 - 285,000 - 285,000 - 285,000 - 285,000 - 285,000 - 285,000 - 285,000 - 285,000 - 285,000 - 285,000 - 285,000 - 285,000 - 285,000 - 285,000 - 285,000 - 285,000 - 285,000 - 285,000 - 285,000 - 285,000 - 285,000 - 285,000 - 285,000 - 285,000 - 285,000 - 285,000 - 285,000 - 285,000 - 285,000 - 285,000 - 285,000 - 285,000 - 285,000 - 285,000 - 285,000 - 285,000 - 285,000 - 285,000 - 285,000 - 285,000 - 285,000 - 285,000 - 285,000 - 285,000 - 285,000 - 285,000 - 285,000 - 285,000 - 285,000 - 285,000 - 285,000 - 285,000 - 285,000 - 285,000 - 285,000 - 285,000 - 285,000 - 285,000 - 285,000 - 285,000 - 285,000 - 285,000 - 285,000 - 285,000 - 285,000 - 285,000 - 285,000 - 285,000 - 285,000 - 285,000 - 285,000 - 285,000 - 285,000 - 285,000 - 285,000 - 285,000 - 285,000 - 285,000 - 285,000 - 285,000 - 285,000 - 285,000 - 285,000 - 285,000 - 285,000 - 285,000 - 285,000 - 285,000 - 285,000 - 285,000 - 285,000 - 285,000 - 285,000 - 285,000 - 285,000 - 285,000 - 285,000 - 285,000 - 285,000 - 285,000 - 285,000 - 285,000 - 285,000 - 285,000 - 285,000 - 285,000 - 285,000 - 285,000 - 285,000 - 285,000 - 285,000 - 285,000 - 285,000 - 285,000 - 285,000 - 285,000 - 285,000 - 285,000 - 285,000 - 285,000 - 285,000 - 285,000 - 285,000 - 285,000 - 285,000 - 285,000 - 285,000 - 285,000 - 285,000 - 285,000 - 285,000 - 2		6,27.1,931	*****				
ADMIN - YOUTH SERVICE BUREAUS ADULT EDUCATION ACTION 285,000 - 285,000 - 285,000 - 285,000 - 285,000 - 285,000 - 285,000 - 285,000 - 285,000 - 285,000 - 285,000 - 285,000 - 285,000 - 285,000 - 285,000 - 285,000 - 285,000 - 285,000 - 285,000 - 285,000 - 285,000 - 285,000 - 285,000 - 285,000 - 285,000 - 285,000 - 285,000 - 285,000 - 285,000 - 285,000 - 285,000 - 285,000 - 285,000 - 285,000 - 285,000 - 285,000 - 285,000 - 285,000 - 285,000 - 285,000 - 285,000 - 285,000 - 285,000 - 285,000 - 285,000 - 285,000 - 285,000 - 285,000 - 285,000 - 285,000 - 285,000 - 285,000 - 285,000 - 285,000 - 285,000 - 285,000 - 285,000 - 285,000 - 285,000 - 285,000 - 285,000 - 285,000 - 285,000 - 285,000 - 285,000 - 285,000 - 285,000 - 285,000 - 285,000 - 285,000 - 285,000 - 285,000 - 285,000 - 285,000 - 285,000 - 285,000 - 285,000 - 285,000 - 285,000 - 285,000 - 285,000 - 285,000 - 285,000 - 285,000 - 285,000 - 285,000 - 285,000 - 285,000 - 285,000 - 285,000 - 285,000 - 285,000 - 285,000 - 285,000 - 285,000 - 285,000 - 285,000 - 285,000 - 285,000 - 285,000 - 285,000 - 285,000 - 285,000 - 285,000 - 285,000 - 285,000 - 285,000 - 285,000 - 285,000 - 285,000 - 285,000 - 285,000 - 285,000 - 285,000 - 285,000 - 285,000 - 285,000 - 285,000 - 285,000 - 285,000 - 285,000 - 285,000 - 285,000 - 285,000 - 285,000 - 285,000 - 285,000 - 285,000 - 285,000 - 285,000 - 285,000 - 285,000 - 285,000 - 285,000 - 285,000 - 285,000 - 285,000 - 285,000 - 285,000 - 285,000 - 285,000 - 285,000 - 285,000 - 285,000 - 285,000 - 285,000 - 285,000 - 285,000 - 285,000 - 285,000 - 285,000 - 285,000 - 285,000 - 285,000 - 285,000 - 285,000 - 285,000 - 285,000 - 285,000 - 285,000 - 285,000 - 285,000 - 285,000 - 285,000 - 285,000 - 285,000 - 285,000 - 285,000 - 285,000 - 285,000 - 285,000 - 285,000 - 285,000 - 285,000 - 285,000 - 285,000 - 285,000 - 285,000 - 285,000 - 285,000 - 285,000 - 285,000 - 285,000 - 285,000 - 285,000 - 285,000 - 285,000 - 285,000 - 285,000 - 285,000 - 285,000 - 285,000 - 285,000 - 285,000 - 285,000 - 285,000 - 285,000 - 285,000 - 285,000 - 285			129.301			17,979	
ADULT EDUCATION ACTION READING INSTITUTES 1,881,771 (940,885) 940,886 940,885 1 FEACHER TRAINING 564,531 (564,531) VOCATIONAL TECHNICAL SCHOOL TEXTBOOKS 800,000 - 800,000 - 800,000 782,863 17,137 REPAIR OF INSTRUCTIONAL EQUIPMENT 737,500 (426,250) 311,250 225,817 85,433 MINOR REPAIRS TO PLANT 500,000 - 500,000 444,352 55,648 CONNECTICUT PRE-ENGINEERING PROGRAM 400,000 - 400,000 380,000 20,000 CONTRACTING INSTRUCTIONAL TV SERVICES 209,000 - 75,000 CONNECTICUT WRITING PROJECT - 75,000 75,000 75,000 75,000 75,000 75,000 75,000 75,000 75,000 75,000 75,000 75,000 75,000 75,000 75,000 75,000 75,000 75,000 75,000 75,000 75,000 75,000 75,000 75,000 75,000 75,000 75,000 75,000 75,000 75,000 75,000 75,000 75,000 75,000 75,000 75,000 75,000 75,000 75,000 75,000 75,000 75,000 75,000 75,000 75,000 75,000 75,000 75,000 75,000 75,000 75,000 75,000 75,000 75,000 75,000 75,000 75,000 75,000 75,000 75,000 75,000 75,000 75,000 75,000 75,000 75,000 75,000 75,000 75,000 75,000 75,000 75,000 75,000 75,000 75,000 75,000 75,000 75,000 75,000 75,000 75,000 75,000 75,000 75,000 75,000 75,000 75,000 75,000 75,000 75,000 75,000 75,000 75,000 75,000 75,000 75,000 75,000 75,000 75,000 75,000 75,000 75,000 75,000 75,000 75,000 75,000 75,000 75,000 75,000 75,000 75,000 75,000 75,000 75,000 75,000 75,000 75,000 75,000 75,000 75,000 75,000 75,000 75,000 75,000 75,000 75,000 75,000 75,000 75,000 75,000 75,000 75,000 75,000 75,000 75,000 75,000 75,000 75,000 75,000 75,000 75,000 75,000 75,000 75,000 75,000 75,000 75,000 75,000 75,000 75,000 75,000 75,000 75,000 75,000 75,000 75,000 75,000 75,000 75,000 75,000 75,000 75,000 75,000 75,000 75,000 75,000 75,000 75,000 75,000 75,000 75,000 75,000 75,000 75,000 75,000 75,000 75,000 75,000 75,000 75,000 75,000 75,000 75,000 75,000 75,000 75,000 75,000 75,000 75,000 75,000 75,000 75,000 75,000 75,000 75,000 75,000 75,000 75,000 75,000 75,000 75,000 75,000 75,000 75,000 75,000 75,000 75,000 75,000 75,000 75,000 75,000 75,000 75,000 75,000 75,000 75,000 75,000 75,000 75,000 75,000 75,000 75,000 75,000	· ·	500 762	,	500 7£7	300,702		4.0
READING INSTITUTES 1,881,771 (940,885) 940,886 940,885 1 FEACHER TRAINING 564,531 (564,531)	PRIMARY MENTAL HEALTH	500,762				5.291	
FEACHER TRAINING 564,531 (564,531)	PRIMARY MENTAL HEALTH ADMIN - YOUTH SERVICE BUREAUS			58,522	.53,231	5,291	
REPAIR OF INSTRUCTIONAL EQUIPMENT 737,500 (426,250) 311,250	· ·	285,000	58,522	58,522 285,000	.53,231 285,000	5,291	
MINOR REPAIRS TO PLANT 500,000 - 500,000 444,352 55,648 CONNECTICUT PRE-ENGINEERING PROGRAM 400,000 - 400,000 380,000 20,000 CONTRACTING INSTRUCTIONAL TV SERVICES 209,000 - 209,000 - 209,000 - 75,000 75,000 - 75,000 - 75,000 - 75,000 - 75,000 - 75,000 - 75,000 - 75,000 - 75,000 - 75,000 - 75,000 - 75,000 - 75,000 - 75,000 - 75,000 - 75,000 - 75,000 - 75,000 - 75,000 - 75,000 - 75,000 - 75,000 - 75,000 - 75,000 - 75,000 - 75,000 - 75,000 - 75,000 - 75,000 - 75,000 - 75,000 - 75,000 - 75,000 - 75,000 - 75,000 - 75,000 - 75,000 - 75,000 - 75,000 - 75,000 - 75,000 - 75,000 - 75,000 - 75,000 - 75,000 - 75,000 - 75,000 - 75,000 - 75,000 - 75,000 - 75,000 - 75,000 - 75,000 - 75,000 - 75,000 - 75,000 - 75,000 - 75,000 - 75,000 - 75,000 - 75,000 - 75,000 - 75,000 - 75,000 - 75,000 - 75,000 - 75,000 - 75,000 - 75,000 - 75,000 - 75,000 - 75,000 - 75,000 - 75,000 - 75,000 - 75,000 - 75,000 - 75,000 - 75,000 - 75,000 - 75,000 - 75,000 - 75,000 - 75,000 - 75,000 - 75,000 - 75,000 - 75,000 - 75,000 - 75,000 - 75,000 - 75,000 - 75,000 - 75,000 - 75,000 - 75,000 - 75,000 - 75,000 - 75,000 - 75,000 - 75,000 - 75,000 - 75,000 - 75,000 - 75,000 - 75,000 - 75,000 - 75,000 - 75,000 - 75,000 - 75,000 - 75,000 - 75,000 - 75,000 - 75,000 - 75,000 - 75,000 - 75,000 - 75,000 - 75,000 - 75,000 - 75,000 - 75,000 - 75,000 - 75,000 - 75,000 - 75,000 - 75,000 - 75,000 - 75,000 - 75,000 - 75,000 - 75,000 - 75,000 - 75,000 - 75,000 - 75,000 - 75,000 - 75,000 - 75,000 - 75,000 - 75,000 - 75,000 - 75,000 - 75,000 - 75,000 - 75,000 - 75,000 - 75,000 - 75,000 - 75,000 - 75,000 - 75,000 - 75,000 - 75,000 - 75,000 - 75,000 - 75,000 - 75,000 - 75,000 - 75,000 - 75,000 - 75,000 - 75,000 - 75,000 - 75,000 - 75,000 - 75,000 - 75,000 - 75,000 - 75,000 - 75,000 - 75,000 - 75,000 - 75,000 - 75,000 - 75,000 - 75,000 - 75,000 - 75,000 - 75,000 - 75,000 - 75,000 - 75,000 - 75,000 - 75,000 - 75,000 - 75,000 - 75,000 - 75,000 - 75,000 - 75,000 - 75,000 - 75,000 - 75,000 - 75,000 - 75,000 - 75,000 - 75,000 - 75,000 - 75,000 - 75,000 - 75,000 - 75,000 - 75,000 - 7	PRIMARY MENTAL HEALTH ADMIN - YOUTH SERVICE BUREAUS ADULT EDUCATION ACTION READING INSTITUTES TEACHER TRAINING	285,000 1,881,771 564,531	58,522 - (940,885)	58,522 285,000 940,886	.53,231 285,000 940,885	i	
CONNECTICUT PRE-ENGINEERING PROGRAM .400,000 - 400,000 380,000 20,000 CONTRACTING INSTRUCTIONAL TV SERVICES 209,000 - 209,000 209,000 - 75,000 CONNECTICUT WRITING PROJECT - 75,000 75,000 - 75,000 - 75,000 JOBS FOR CONNECTICUT GRADUATES 275,000 - 275,000 275,000 - 275,000 SCIENCE AND TECHNOLOGY - JASON PROJECT - 150,000 150,000 - 150,000 - 150,000 HARTFORD PUBLIC SCHOOL MONITORS 250,000 (198,808) 51,192 50,618 ,574 DEVELOPMENTALLY DISABLED SETTLEMENT 435,000 - 435,000 4,323 430,000	PRIMARY MENTAL HEALTH ADMIN - YOUTH SERVICE BUREAUS ADULT EDUCATION ACTION READING INSTITUTES TEACHER TRAINING VOCATIONAL TECHNICAL SCHOOL TEXTBOOKS	285,000 1,881,771 564,531 800,000	58,522 - (940,885) (564,531)	\$8,522 285,000 940,886 - 800,000	.53,231 285,000 940,885 - 782,863	17,137	
CONTRACTING INSTRUCTIONAL TV SERVICES 209,000 - 209,000 209,000 CONNECTICUT WRITING PROJECT - 75,000 75,000 - 75,000 OBS FOR CONNECTICUT GRADUATES 275,000 - 275,000 275,000 SCIENCE AND TECHNOLOGY - JASON PROJECT 150,000 150,000 - 150,000 HARTFORD PUBLIC SCHOOL MONITORS 250,000 (198,808) 51,192 50,618 574 DEVELOPMENTALLY DISABLED SETTLEMENT 435,000 - 435,000 4,323 430,000	PRIMARY MENTAL HEALTH ADMIN - YOUTH SERVICE BUREAUS ADULT EDUCATION ACTION READING INSTITUTES TEACHER TRAINING VOCATIONAL TECHNICAL SCHOOL TEXTBOOKS REPAIR OF INSTRUCTIONAL EQUIPMENT	285,000 1,881,771 564,531 800,000 737,500	58,522 - (940,885) (564,531)	58,522 285,000 940,886 800,000 311,250	53,231 285,000 940,885 782,863 	17,137 85,433	
CONNECTICUT WRITING PROJECT - 75,000 75,000 - 75,000 - 75,000 - 75,000 - 75,000 - 75,000 - 75,000 - 275,000 - 275,000 - 150,000 - 150,000 - 150,000 - 150,000 - 150,000 - 150,000 - 150,000 - 150,000 - 150,000 - 150,000 - 150,000 - 150,000 - 150,000 - 150,000 - 150,000 - 150,000 - 150,000 - 150,000 - 150,000 - 150,000 - 150,000 - 150,000 - 150,000 - 150,000 - 150,000 - 150,000 - 150,000 - 150,000 - 150,000 - 150,000 - 150,000 - 150,000 - 150,000 - 150,000 - 150,000 - 150,000 - 150,000 - 150,000 - 150,000 - 150,000 - 150,000 - 150,000 - 150,000 - 150,000 - 150,000 - 150,000 - 150,000 - 150,000 - 150,000 - 150,000 - 150,000 - 150,000 - 150,000 - 150,000 - 150,000 - 150,000 - 150,000 - 150,000 - 150,000 - 150,000 - 150,000 - 150,000 - 150,000 - 150,000	PRIMARY MENTAL HEALTH ADMIN - YOUTH SERVICE BUREAUS ADULT EDUCATION ACTION READING INSTITUTES TEACHER TRAINING VOCATIONAL TECHNICAL SCHOOL TEXTBOOKS REPAIR OF INSTRUCTIONAL EQUIPMENT MINOR REPAIRS TO PLANT	285,000 1,881,771 .564,531 800,000 737,500 500,000	58,522 - (940,885) (564,531)	58,522 285,000 940,886 800,000 311,250 500,000	.53,231 285,000 940,885 - 782,863 .225,817 444,352	17,137 85,433 55,648	
IOBS FOR CONNECTICUT GRADUATES 275,000 275,000 275,000 - 150,000 - 150,000 - 150,000 - 150,000 - 150,000 - 150,000 - 150,000 - 150,000 - 150,000 - 150,000 - 150,000 - 150,000 - 150,000 - 150,000 - 150,000 - 150,000 - 150,000 - 150,000 - 150,000 - 150,000 - 150,000 - 150,000 - 150,000 - 150,000 - 150,000 - 150,000 - 150,000 - 150,000 - 150,000 - 150,000 - 150,000 - 150,000 - 150,000 - 150,000 - 150,000 - 150,000 - 150,000 - 150,000 - 150,000 - 150,000 - 150,000 - 150,000 - 150,000 - 150,000 - 150,000 - 150,000 - 150,000 - 150	PRIMARY MENTAL HEALTH ADMIN - YOUTH SERVICE BUREAUS ADULT EDUCATION ACTION READING INSTITUTES TEACHER TRAINING VOCATIONAL TECHNICAL SCHOOL TEXTBOOKS REPAIR OF INSTRUCTIONAL EQUIPMENT MINOR REPAIRS TO PLANT CONNECTICUT PRE-ENGINEERING PROGRAM	285,000 1,881,771 564,531 800,000 737,500 500,000 400,000	58,522 - (940,885) (564,531)	58,522 285,000 940,886 800,000 311,250 500,000 400,000	.53,231 285,000 940,885 - 782,863 .225,817 444,352 380,000	17,137 85,433 55,648	
SCIENCE AND TECHNOLOGY - JASON PROJECT - 150,000 150,000 - 150,000 150,000 150,000 150,000 150,000 150,000 150,000 150,000 150,000 150,000 150,000 150,000 150,000 150,000 150,000 150,000 150,000 150,000 150,000 150,000 150,000 150,000 150,000 150,000 150,000 150,000 150,000 150,000 150,000 150,000 150,000 150,000 150,000 150,000 150,000 150,000 150,000 150,000 150,000 150,000 150,000 150,000 150,000 150,000 150,000 150,000 150,000 150,000 150,000 150,000 150,000 150,000 150,000 150,000 150,000 150,000 150,000 150,000 150,000 150,000 150,000 150,000 150,000 150,000 150,000 150,000 150,000 150,000 150,000 150,000 150,000 150,000 150,000 150,000 150,000 150,000 150,000 150,000 150,000 150,000 150,000 150,000 150,000 150,000 150,000 150,000 150,000 150,000 150,000 150,000 150,000 150,000 150,000 150,000 150,000 150,000 150,000 150,000 150,000 150,000 150,000 150,000 150,000 150,000 150,000 150,000 150,000 150,000 150,000 150,000 150,000 150,000 150,000 150,000 150,000 150,000 150,000 150,000 150,000 150,000 150,000 150,000 150,000 150,000 150,000 150,000 150,000 150,000 150,000 150,000 150,000 150,000 150,000 150,000 150,000 150,000 150,000 150,000 150,000 150,000 150,000 150,000 150,000 150,000 150,000 150,000 150,000 150,000 150,000 150,000 150,000 150,000 150,000 150,000 150,000 150,000 150,000 150,000 150,000 150,000 150,000 150,000 150,000 150,000 150,000 150,000 150,000 150,000 150,000 150,000 150,000 150,000 150,000 150,000 150,000 150,000 150,000 150,000 150,000 150,000 150,000 150,000 150,000 150,000 150,000 150,000 150,000 150,000 150,000 150,000 150,000 150,000 150,000 150,000 150,000 150,000 150,000 150,000 150,000 150,000 150,000 150,000 150,000 150,000 150,000 150,000 150,000 150,000 150,000 150,000 150,000 150,000 150,000 150,000 150,000 150,000 150,000 150,000 150,000 150,000 150,000 150,000 150,000 150,000 150,000 150,000 150,000 150,000 150,000 150,000 150,000 150,000 150,000 150,000 150,000 150,000 150,000 150,000 150,000 150,000 150,000 150,000 150,000 150,000 150,000 150,000 150,000 150,000 150	PRIMARY MENTAL HEALTH ADMIN - YOUTH SERVICE BUREAUS ADULT EDUCATION ACTION READING INSTITUTES TEACHER TRAINING VOCATIONAL TECHNICAL SCHOOL TEXTBOOKS REPAIR OF INSTRUCTIONAL EQUIPMENT MINOR REPAIRS TO PLANT CONNECTICUT PRE-ENGINEERING PROGRAM CONTRACTING INSTRUCTIONAL TV SERVICES	285,000 1,881,771 564,531 800,000 737,500 500,000 400,000	58,522 (940,885) (564,531) (426,250)	58,522 285,000 940,886 800,000 311,250 500,000 400,000 209,000	.53,231 285,000 940,885 - 782,863 .225,817 444,352 380,000	17,137 85,433 55,648	75.00
HARTFORD PUBLIC SCHOOL MONITORS 250,000 (198,808) 51,192 50,618 574 DEVELOPMENTALLY DISABLED SETTLEMENT 435,000 435,000 4,323 430,000	PRIMARY MENTAL HEALTH ADMIN - YOUTH SERVICE BUREAUS ADULT EDUCATION ACTION READING INSTITUTES TEACHER TRAINING VOCATIONAL TECHNICAL SCHOOL TEXTBOOKS REPAIR OF INSTRUCTIONAL EQUIPMENT MINOR REPAIRS TO PLANT CONNECTICUT PRE-ENGINEERING PROGRAM CONTRACTING INSTRUCTIONAL TV SERVICES CONNECTICUT WRITING PROJECT JOBS FOR CONNECTICUT GRADUATES	285,000 1,881,771 564,531 800,000 737,500 500,000 400,000 209,000	58,522 (940,885) (564,531) (426,250)	58,522 285,000 940,886 800,000 311,250 500,000 400,000 209,000 75,000	.53,231 285,000 940,885 782,863 .225,817 444,352 380,000 209,000	17,137 85,433 55,648	75,000
	PRIMARY MENTAL HEALTH ADMIN - YOUTH SERVICE BUREAUS ADULT EDUCATION ACTION READING INSTITUTES TEACHER TRAINING VOCATIONAL TECHNICAL SCHOOL TEXTBOOKS REPAIR OF INSTRUCTIONAL EQUIPMENT MINOR REPAIRS TO PLANT CONNECTICUT PRE-ENGINEERING PROGRAM CONTRACTING INSTRUCTIONAL TV SERVICES CONNECTICUT WRITING PROJECT JOBS FOR CONNECTICUT GRADUATES	285,000 1,881,771 564,531 800,000 737,500 500,000 400,000 209,000	58,522 (940,885) (564,531) (426,250)	58,522 285,000 940,886 800,000 311,250 500,000 400,000 209,000 75,000 275,000	.53,231 285,000 940,885 782,863 .225,817 444,352 380,000 209,000	17,137 85,433 55,648	124
AMERICAN SCHOOL FOR THE DEAF 7,456,295 - 7,456,295 - 7,456,295 - 7,456,295	PRIMARY MENTAL HEALTH ADMIN - YOUTH SERVICE BUREAUS ADULT EDUCATION ACTION READING INSTITUTES TEACHER TRAINING VOCATIONAL TECHNICAL SCHOOL TEXTBOOKS REPAIR OF INSTRUCTIONAL EQUIPMENT MINOR REPAIRS TO PLANT CONNECTICUT PRE-ENGINEERING PROGRAM CONTRACTING INSTRUCTIONAL TV SERVICES CONNECTICUT WRITING PROJECT	285,000 1,881,771 564,531 800,000 737,500 500,000 400,000 209,000	58,522 	58,522 285,000 940,886 800,000 311,250 500,000 400,000 209,000 75,000 275,000 150,000	.53,231 285,000 940,885 	17,137 85,433 55,648 20,000	124
	PRIMARY MENTAL HEALTH ADMIN - YOUTH SERVICE BUREAUS ADULT EDUCATION ACTION READING INSTITUTES TEACHER TRAINING VOCATIONAL TECHNICAL SCHOOL TEXTBOOKS REPAIR OF INSTRUCTIONAL EQUIPMENT MINOR REPAIRS TO PLANT CONNECTICUT PRE-ENGINEERING PROGRAM CONTRACTING INSTRUCTIONAL TV SERVICES CONNECTICUT WRITING PROJECT JOBS FOR CONNECTICUT GRADUATES SCIENCE AND TECHNOLOGY - JASON PROJECT HARTFORD PUBLIC SCHOOL MONITORS DEVELOPMENTALLY DISABLED SETTLEMENT	285,000 1,881,771 564,531 800,000 737,500 500,000 400,000 209,000 	58,522 	58,522 285,000 940,886 800,000 311,250 500,000 400,000 209,000 75,000 275,000 150,000 51,192	53,231 285,000 940,885 782,863 .225,817 444,352 380,000 209,000 - 275,000 50,618 4,323	17,137 85,433 55,648 20,000	75,000 150,000 430,677

CONTINUED

3. 17 美统元 11 元

	CONTINUED					
	AND INITIAL	APPROPRIATION	TOTAL		APPROPR	
	APPROPRIATIONS	ADJUSTMENTS	APPROPRIATIONS	EXPENDITURES	LAPSED	CONTINUED
RESC LEASES	2,200,000	(600,000)	1,600,000	1,556,441	43,559	_
REGIONAL EDUCATION SERVICES	3,297,384		3,297,384	3,132,515	164,869	•
OMNIBUS EDUCATION GRANTS STATE SUPPORTED SCHOOLS HEAD START SERVICES	2,829,000	165,000	2,994,000	2,989,278	4,722	. 7
HEAD START SERVICES HEAD START ENHANCEMENT	3,100,000 2,000,000		3,100,000 2,000,000	2,970,750 1,874,250	129,250 125,750	-
FAMILY RESOURCE CENTERS	6,132,500	-	6,132,500	6,132,000	500	- [
NUTMEG GAMES ·	50,000	-	50,000	50,000	-	-
CHARTER SCHOOLS	14,742,000	-	14,742,000	14,166,799	575,201	
RESC BASED MAGNET SCHOOLS/INTERDISTRICTS	2,634,479	-	2,634,479	2,634,479	-	-
SCHOOL BUILDING GRANT AND INTEREST SUBSIDY SCHOOL CONSTRUCTION GRANTS	1,033	-	1,033	1,032	1	-
VOCATIONAL AGRICULTURE	121,803,990 2,816,700	(67,610,661)	54,193,329	48,075,961		6,117,368
SCHOOL WIRING	9,420,362	(9,408,853)	2,816,700 11,509	2,816,700	11,509	-
SAFE LEARNING GRANT	470,443	(>,100,022)	470,443	219,281	11,309	251,162
TRANSPORTATION OF SCHOOL CHILDREN	47,500,000	500,000	48,000,000	47,947,795	52,205	251,102
ADULT EDUCATION	17,700,000	(785,000)	16,915,000	16,853,083	61,917	_
HEALTH AND WELFARE SERVICES PUPILS PRIVATE SCHOOLS	3,775,000	255,116	4,030,116	4,030,116		-
EDUCATION EQUALIZATION GRANTS BILINGUAL EDUCATION	1,459,000,000	(4,393,866)	1,454,606,134	1,453,330,473	1,275,661	÷
PRIORITY SCHOOL DISTRICTS	2,303,796 82,274,351	(500,000)	2,303,796	2,303,796		.
YOUNG PARENTS PROGRAM	259,080	(500,000)	81,774,351 259,080	80,345,856 259,080	1,428,495	
INTERDISTRICT COOPERATION	12,956,111	99,239	13,055,350	13,037,560	17,790	
SCHOOL BREAKFAST PROGRAM	1,559,805	1,655	1,561,460	1,557,556	3,904	-
EXCESS COST - STUDENT BASED	59,500,000	7,400,000	66,900,000	66,819,641	80,359	•
EXCESS COST - EQUITY	8,500,000	-	8,500,000	8,500,000	-	-
NON-PUBLIC SCHOOL TRANSPORTATION SCHOOL TO WORK OPPORTUNITIES	5,025,000	(1,655)	5,023,345	4,639,132	384,213	-
EXTENDED SCHOOL HOURS AND SUPPORT PROGRAMS	250,000 79,718	(79,718)	250,000	250,000	-	
YOUTH SERVICE BUREAUS	2,926,109	(43,522)	2,882,587	2,860,525	7,062	15 000
OPEN CHOICE PROGRAM	7,100,000	(200,800)	6,899,200	6,899,200	7,002	15,000
LIGHTHOUSE SCHOOLS	300,000	•	300,000	300,000	•	
TRANSITIONAL SCHOOL DISTRICTS	1,000,000	-	1,000,000	1,000,000		-
EARLY READING SUCCESS MAGNET SCHOOLS	2,235,544	(203,554)	2,031,990	2,031,990	•	-
SUPPLEMENTAL EDUCATION AID	33,341,170 9,000,000	178,588	33,519,758 9,000,000	. 32,568,168	39,590	912,000
SCHOOL ACCOUNTABILITY	1,881,771	(940,885)	940,886	9,000,000 940,885	ī	
POOR PERFORMING SCHOOLS	2,634,479	(1,317,240)	1,317,239	1,317,239		-
YOUNG PARENTS PROGRAM - THE BRIDGE	•	25,000	25,000		-	25,000
AGENCY TOTAL	2,083,428,360	(73,828,307)	2,009,600,053	1,995,545,134	6,018,835	8,036,084
BOARD OF EDUCATION AND SERVICES FOR THE BLIND						
PERSONAL SERVICES	5,156,580	(201.046)	4 976 626	4 400 563		
OTHER EXPENSES	1,574,112	(281,045) 281,000	4,875,535 1,855,112	4,409,563 1,658,188	465,972 66,923	130,001
EQUIPMENT	1,000	45	1,045	1,045	00,923	130,001
SUPPLEMENTARY RELIEF AND SERVICES	123,350		123,350	123,350	_	-
EDUCATION OF HANDICAPPED BLIND CHILDREN	5,738,166	(615,187)	5,122,979	5,103,362	19,617	-
VOCATIONAL REHABILITATION EDUCATION OF PRE-SCHOOL BLIND CHILDREN	1,004,522	-	1,004,522	952,780	51,742	, -
SPECIAL TRAINING FOR THE DEAF BLIND	124,887 354,540	90,113	215,000	145,710	69,290	
CONNECTICUT RADIO INFORMATION SERVICE	44,477	-	354,540 44,477	341,343 44,477	13,197	•
SERVICES FOR PERSONS WITH IMPAIRED VISION	442,672	289,133	731,805	731,805	-	-
TUITION AND SERVICES - PUBLIC SCHOOL CHILDREN	1,171,220	235,941	1,407,161	1,406,216	945	-
AGENCY TOTAL	15,735,526	-	15,735,526	14,917,839	687,686	130,001
COMMISSION ON THE DEAF AND HEARING IMPAIRED						
PERSONAL SERVICES	204.045	(60.000)				
OTHER EXPENSES	784,962 165,686	(50,000)	734,962 165,686	603,895	131,067	•
EQUIPMENT	1,000	-	1,000	159,313	6,373 1,000	-
PART-TIME INTERPRETERS	363,789	-	363,789	297,098	1,000	66,691
AGENCY TOTAL	1,315,437	(50,000)	1,265,437	1,060,306	138,440	66,691
STATE LIBRARY						
PERSONAL SERVICES	< 000 ACT	-				
OTHER EXPENSES	6,233,097 914,215	-	6,233,097	6,152,608	80,489	-
EQUIPMENT	1,000	-	914,215 1,000	874,491 1,000	39,724	-
RELOCATION OF STATE LIBRARY ARCHIVES	1,165,856	-	1,165,856	1,013,894		151,962
STATEWIDE DIGITAL LIBRARY	2,903,552	(500,000)	2,403,552	2,403,552	-	151,902
INTERLIBRARY LOAN DELIVERY SERVICE	244,000	-	244,000	244,000	-	-
VOICES OF CHILDREN - PARENTS ACADEMY	50,000	•	50,000	50,000	·	-
LEGAL/LEGISLATIVE LIBRARY MATERIALS STATEWIDE DATA BASE PROGRAM	758,573	-	758,573	720,644	37,929	-
BASIC CULTURAL RESOURCES GRANT	758,969 2,903,311	80,000	758,969 2,983,311	721,021 2,563,145	37,948	120.000
SUPPORT COOPERATING LIBRARY SERVICE UNITS	778,971	39,000	2,983,311 817,971	2,363,145 817,971	290,166	130,000
GRANTS - LOCAL INSTITUTIONS IN HUMANITIES	-	205,000	205,000		· -	205,000
CONNECTICUT EDUCATIONAL TELECOMMUNICATIONS CORPORATION	753,045	-	753,045	753,045	-	205,000
GRANTS TO PUBLIC LIBRARIES CONDIECTICA DE DA MAGNITS	472,109	(25,000)	447,109	447,109	-	-
CONNECTICARD PAYMENTS AGENCY TOTAL	726,028	(50,000)	676,028	676,028	-	-
	18,662,726	(251,000)	18,411,726	17,438,508	486,256	486,962
DEPARTMENT OF HIGHER EDUCATION	,	_				
PERSONAL SERVICES	2,252,537	134,227	2,386,764	2,207,233	179,531	
OTHER EXPENSES	210,134	9,500	219,634	208,599	11,035	-
EQUIPMENT STATEWINE DIGITAL LIBRARY	1,000	(1,000)	-	•		-
STATEWIDE DIGITAL LIBRARY	2,106		2,106		2,106	_

	CONTINUED. AND INITIAL	APPROPRIATION	TOTAL		APPROPRI	ATIONS
	APPROPRIATIONS	ADJUSTMENTS	APPROPRIATIONS	EXPENDITURES		CONTINUED
MINORITY ADVANCEMENT PROGRAM	3,507,932	514,865	4,022,797	3,233,610		789,187
ALTERNATE ROUTE TO CERTIFICATION	27,033	•	27,033	27,033	-	-
NATIONAL SERVICE ACT	672,185	•	672,185	531,004	141,181	•
INTERNATIONAL INITIATIVES MINORITY TEACHER INCENTIVE PROGRAM	425,000 621,500	•	425,000 621,500	239,389 510,709	185,611	•
HIGHER EDUCATION STATE MATCHING GRANT FUND	18,701,036	(9,973,384)	8,727,652	8,727,652	110,791	
ENERGY STUDIES CHAIR	470,443	-	470,443	470,443	•	
HIGHER EDUCATION ASSET PROTECTION PROGRAM	611,575	(171,793)	439,782	439,782	-	
EDUCATION AND HEALTH INITIATIVES	1,411,328	(132,270)	1,279,058	1,279,058	-	•
SATURDAY ACADEMY LOAN REIMBURSEMENT/SCHOLARSHIP PILOT	1,816,794	100,000	100,000 1,816,794	402,587	-	100,000
CAPITOL SCHOLARSHIP PROGRAM	5,685,941	115,000	5,800,941	5,505,865	24,317	1,414,207 270,759
AWARDS TO CHILDREN OF DECEASED/DISABLED VETERANS	6,000	·	6,000	2,800	3,200	
CONNECTICUT INDEPENDENT COLLEGE STUDENT GRANT	18,776,929	-	18,776,929	18,763,829	13,100	
CONNECTICUT AID FOR PUBLIC COLLEGE STUDENTS	19,759,261	-	19,759,261	19,759,261		-
NEW ENGLAND BOARD OF HIGHER EDUCATION CONNECTICUT FUTURES FUND	399,707 2,352,213	•	399,707 2,352,213	387,574	12,133	2 262 212
AGENCY TOTAL	77,710,654	(9,404,855)	68,305,799	62,696,428	683,005	2,352,213 4,926,366
		,,,,,,,,,	, , , , , , , , , , , , , , , , , , , ,	,,	,	1,520,200
CHARTER OAK COLLEGE						
OPERATING EXPENSES	1,313,358	62,806	1,376,164	1,339,398	36,766	•
DISTANCE LEARNING CONSORTIUM OPERATING RESERVES	2,418,840 23,509	-	2,418,840	2,365,188	53,652	-
AGENCY TOTAL	3,755,707	62,806	23,509 3,818,513	23,509 3,728,095	90,418	, •
	0,100,101	02,000	0,010,010	3,720,073	70,410	•
UNIVERSITY OF CONNECTICUT						
OPERATING EXPENSES	182,441,260	(424,960)	182,016,300	177,558,914	4,457,386	-
TUITION FREEZE	4,991,458		4,991,458	4,991,458	-	-
REGIONAL CAMPUS ENHANCEMENT OPERATING RESERVES	4,000,000 4,219,218	(9,500)	3,990,500 4,219,218	3,790,500 4,219,218	200,000	-
VETERINARY DIAGNOSTIC LABORATORY	4,217,216	50,000	50,000	4,219,218	•	50,000
AGENCY TOTAL	195,651,936	(384,460)	195,267,476	190,560,090	4,657,386	50,000
UNIVERSITY OF CONNECTICUT HEALTH CENTER						
OPERATING EXPENSES AHEC FOR BRIDGEPORT	74,155,558 152,760	(183,658)	73,971,900 152,760	73,154,680	817,220	-
OPERATING RESERVES	1,746,916		1,746,916	141,831 1,746,916	10,929	-
COMPLETE GERIATRIC PARTNERSHIP	250,000	-	250,000	250,000	•	
AGENCY TOTAL .	76,305,234	(183,658)	76,121,576	75,293,427	828,149	-
TEACHEDS! DETIDEMENT DOADD						
TEACHERS' RETIREMENT BOARD PERSONAL SERVICES	1,603,647		1,603,647	1,503,453	100,194	
OTHER EXPENSES	736,415	-	736,415	699,788	36,627	
EQUIPMENT	1,000		1,000	864	136	-
COMPUTER SOFTWARE	995,448	•	995,448	560,058	-	435,390
RETIREMENT CONTRIBUTIONS RETIREES HEALTH SERVICE COST	204,511,460	-	204,511,460	204,511,460	467.604	-
MUNICIPAL RETIREE HEALTH INSURANCE COSTS	6,191,800 5,280,000		6,191,800 5,280,000	5,734,266 4,751,670	457,534 528,330	•
AGENCY TOTAL	219,319,770	-	219,319,770	217,761,559	1,122,821	435,390
REGIONAL COMMUNITY-TECHNICAL COLLEGES						
OPERATING EXPENSES	122,261,200	(119,810,852)	2,450,348	•	2,450,348	-
TUITION FREEZE OPERATING RESERVES	2,236,923 3,253,333	(2,236,923) (3,253,333)	-	-	-	-
BOARD OF TRUSTEES FOR COMMUNITY-TECHNICAL COLLEGES	3,223,333	(3,233,333)			-	•
PERSONAL SERVICES	4,273,942	4,953,459	9,227,401	9,227,401		
TUITION FREEZE	-	2,236,923	2,236,923	2,236,923	-	
OPERATING RESERVES MANCHESTER COMMUNITY-TECHNICAL COLLEGE	•	3,253,333	3,253,333	3,253,333	-	•
PERSONAL SERVICES	-	14,142,044	14,142,044	14,142,044		_
NORTHWESTERN COMMUNITY-TECHNICAL COLLEGE				,		
PERSONAL SERVICES	•	5,912,687	5,912,687	5,912,687	•	• -
NORWALK COMMUNITY-TECHNICAL COLLEGE		12 461 726	13,461,735	12 461 726		
PERSONAL SERVICES HOUSATONIC COMMUNITY- TECHNICAL COLLEGE	-	13,461,735	13,401,733	13,461,735	-	•
PERSONAL SERVICES	•	8,973,632	8,973,632	8,973,632	•	-
MIDDLESEX COMMUNITY-TECHNICAL COLLEGE					*	
PERSONAL SERVICES	-	6,619,175	6,619,175	6,619,175	-	-
CAPITAL COMMUNITY-TECHNICAL COLLEGE		0.450.740	0.450.740	0.450.740		
PERSONAL SERVICES NAUGATUCK VALLEY COMMUNITY COLLEGE	-	9,459,749	9,459,749	9,459,749	•	-
PERSONAL SERVICES	-	15,986,896	15,986,896	15,986,896		-
GATEWAY COMMUNITY-TECHNICAL COLLEGE		, , , , , , , ,- ,- ,- ,- ,- ,-	,,	.,,		
PERSONAL SERVICES	-	11,333,208	11,333,208	11,333,208	-	-
TUNXIS COMMUNITY-TECHNICAL COLLEGE		D 807 70*	0.800.00	0.000		
PERSONAL SERVICES THREE RIVERS COMMUNITY COLLEGE		8,796,693	8,796,693	8,796,693	-	•
PERSONAL SERVICES		10,452,819	10,452,819	10,452,819	-	
QUINEBAUG VALLEY COMMUNITY-TECHNICAL COLLEGE		, ,	, ,			
PERSONAL SERVICES	•	4,559,239	4,559,239	4,559,239	-	
ASNUNTUCK COMMUNITY-TECHNICAL COLLEGE	•	4,846,632	4,846,632	4,846,632		•
PERSONAL SERVICES AGENCY TOTAL	132,025,398	(312,884)	131,712,514	129,262,166	2,450,348	
	,,	(- 22,004)	,	,	_,,	

	CONTINUED				<u> </u>	<u> </u>
	AND INITIAL	APPROPRIATION	TOTAL		APPROPR	IATIONS
and the second s	APPROPRIATIONS	ADJUSTMENTS	APPROPRIATIONS	EXPENDITURES	LAPSED	CONTINUED
CONNECTICUT STATE UNIVERSITY						
OPERATING EXPENSES TUITION FREEZE	131,806,872	(325,651)	131,481,221	128,713,976	2,767,245	•
WATERBURY-BASED DEGREE PROGRAM	6,693,755 712,683	(1,693)	6,693,755 710,990	6,693,755 675,356	35,634	-
OPERATING RESERVES	3,193,008	(1,055)	3,193,008	3,193,008		-
AGENCY TOTAL	142,406,318	(327,344)	142,078,974	139,276,095	2,802,879	<u> </u>
TOTAL EDUCATION, MUSEUMS, LIBRARIES	2,966,317,066	(84,679,702)	2,881,637,364	2,847,539,647	19,966,223	14,131,494
CORRECTIONS						
CORRECTIONS						
DEPARTMENT OF CORRECTION					• •	
PERSONAL SERVICES OTHER EXPENSES	334,112,069 69,809,803	(4,044,997)	330,067,072	326,609,522	3,457,550	•
EQUIPMENT	289,246	(898,145)	68,911,658 289,246	64,747,832 289,161	4,163,826 85	-
OUT OF STATE BEDS	12,178,289	(200,000)	11,978,289	11,937,723	40,566	-
INMATE TRACKING SYSTEM	1,693,594	(693,594)	1,000,000			1,000,000
STRESS MANAGEMENT WORKERS' COMPENSATION CLAIMS	119,227		119,227	28,703	•	90,524
INMATE MEDICAL SERVICES	14,533,843 7 1,121,618	5,700,000 1,019,000	20,233,843 72,140,618	19,038,742 71,680,740	-	1,195,101
AID TO PAROLED AND DISCHARGED INMATES	50,000	-	50,000	6,750	43,250	459,878
LEGAL SERVICES TO PRISONERS	780,300	-	780,300	780,300	•	-
VOLUNTEER SERVICES	192,620		192,620	192,620	•	-
COMMUNITY RESIDENTIAL SERVICES COMMUNITY NON-RESIDENTIAL SERVICES	17,319,389 1,374,829	456,869 17,215	17,776,258	16,670,061	866,197	240,000
AGENCY TOTAL	523,574,827	1,356,348	1,392,044 524,931,175	1,391,884 513,374,03 8	160 8,571,634	2,985,503
	yy- - -	- 	1,2-2,213	2.2,27,4,000	0,071,004	.,,,,,,,,,,,,,,,,,,,,,,,,,,,,,,,,,,,,,,
BOARD OF PARDONS						
OTHER EXPENSES	34,141	-	34,141	29,619	4,522	-
EQUIPMENT AGENCY TOTAL	100 34,241	•	100	20 (10	100	-
	54,241	-	34,241	29,619	4,622	-
BOARD OF PAROLE						
PERSONAL SERVICES	4,881,403	-	4,881,403	4,655,074	226,329	- .
OTHER EXPENSES EQUIPMENT	1,241,729	-	1,241,729	1,172,923	68,806	•
COMMUNITY RESIDENTIAL SERVICES	17,400 1,844,766	61,640	17,400 1,906,406	17,400 1,866,406	-	40,000
COMMUNITY NON-RESIDENTIAL SERVICES	1,941,683	22,777	1,964,460	1,867,376	97,084	40,000
AGENCY TOTAL	9,926,981	84,417	10,011,398	9,579,179	392,219	40,000
DEPARTMENT OF CHILDREN AND FAMILIES						
PERSONAL SERVICES	204,325,867	(202,145,504)	2 190 272		2 100 262	
OTHER EXPENSES	32,571,311	(31,099,724)	2,180,363 1,471,587	-	2,180,363 1,471,587	
EQUIPMENT	237,000	(237,000)	•	-	-	•
SHORT-TERM RESIDENTIAL TREATMENT	639,647	(639,647)	•	•	-	• -
LONG LANE SCHOOL TRANSITION COMPUTERIZED CASE MANAGEMENT SYSTEM	1,470,885 752,708	(1,470,885)	-	-	-	•
SUBSTANCE ABUSE SCREENING	1,742,691	(752,708) (1,675,691)	67,000	•	67,000	-
WORKERS' COMPENSATION CLAIMS	2,840,827	(2,840,827)	-	•	-	
LOCAL SYSTEMS OF CARE	1,163,477	(1,163,477)	-	-	-	-
HEALTH ASSESSMENT AND CONSULTATION GRANTS FOR PSYCHIATRIC CLINICS FOR CHILDREN	320,139 13,471,530	(320,139)	•	-	-	-
DAY TREATMENT CENTERS FOR CHILDREN	5,609,764	(13,471,530) (5,602,896)	6,868		6,868	
JUVENILE JUSTICE OUTREACH SERVICE	1,825,355	(1,825,355)	-	-	0,808	
CHILD ABUSE AND NEGLECT INTERVENTION	5,470,463	(5,470,463)	•	-	-	-
COMMUNITY EMERGENCY SERVICES COMMUNITY BASED PREVENTION PROGRAMS	173,967 2,708,366	(173,967)	1.001	•		•
FAMILY VIOLENCE OUTREACH AND COUNSELING	491,743	(2,707,145) (491,743)	1,221	•	1,221	-
SUPPORT FOR RECOVERING FAMILIES	1,731,815	(1,731,815)		-	-	-
NO NEXUS SPECIAL EDUCATION FAMILY PRESERVATION SERVICES	6,092,364	(5,787,746)	304,618	•	304,618	-
FAMILY PRESERVATION SERVICES SUBSTANCE ABUSE TREATMENT	6,405,815	(6,405,815)	-	•	•	. •
CHILD WELFARE SUPPORT SERVICES	2,647,822 587,264	(2,647,822) (487,264)	100,000	<u>-</u>	100,000	•
BOARD AND CARE FOR CHILDREN - ADOPTION	38,149,690	(38,149,690)	,		100,000	-
BOARD AND CARE FOR CHILDREN - FOSTER	75,059,526	(75,059,526)	-	-	-	
BOARD AND CARE FOR CHILDREN - RESIDENTIAL INDIVIDUALIZED FAMILY SUPPORTS	134,234,493	(132,407,807)	1,826,686	-	1,826,686	-
COMMUNITY KIDCARE	3,702,330 8,280,500	(3,702,330) (7,280,500)	1,000,000	•	1,000,000	•
STAMFORD CHILD GUIDANCE CLINIC	•	10,000	10,000	-	1,000,000	10,000
FUND COVENANT TO CARE	•	150,000	150,000	-	_	150,000
FUND NEIGHBORHOOD CENTER DCF - CENTRAL OFFICE	•	90,000	90,000		-	90,000
PERSONAL SERVICES	15,025	27,892,383	27,907,408	27 045 577	961 921	
OTHER EXPENSES	1,579,799	11,489,034	13,068,833	27,045,577 12,381,869	861,831 686,964	-
EQUIPMENT	-	237,000	237,000	231,934	5,066	_
SHORT-TERM RESIDENTIAL TREATMENT SUBSTANCE ARUSE SCREENING	-	647,150	647,150	647,047	103	
SUBSTANCE ABUSE SCREENING WORKERS' COMPENSATION CLAIMS	-	1,696,133	1,696,133	1,696,133		•
LOCAL SYSTEMS OF CARE		5,340,827 382,903	5,340,827 382,903	5,082,331 4,067	258,496 378,836	•
HEALTH ASSESSMENT AND CONSULTATION	-	9,567	9,567	4,067 3,105	3 /8,836 6,462	-
GRANTS FOR PSYCHIATRIC CLINICS FOR CHILDREN	-	925,076	925,076	109,555	815,521	
DAY TREATMENT CENTERS FOR CHILDREN CHILD ABUSE AND NEGLECT INTERVENTION	-	169,644	169,644	-	169,644	•
	•	223,831	223,831	218,229	5,602	, . •
	22					

	CONTINUED				
	AND INITIAL	APPROPRIATION ADJUSTMENTS	TOTAL APPROPRIATIONS	EXPENDITURES	APPROPRIATIONS LAPSED CONTINUED
GOLD HAD UTTLY DUGGED AND ELECTRONIC AND GOD AND	APPROPRIATIONS			EXPENDITURES	
COMMUNITY BASED PREVENTION PROGRAMS HEALTH AND COMMUNITY SERVICES	5,572	27,198	27,198 5,572	260	. 27,198 - 5,312 -
SUPPORT FOR RECOVERING FAMILIES	-	877,122	877,122	877,122	3,312
NO NEXUS SPECIAL EDUCATION	•	7,359,211	7,359,211	6,766,014	593,197
SUBSTANCE ABUSE TREATMENT	•	463,195	463,195	. 383,390	79,805
CHILD WELFARE SUPPORT SERVICES BOARD AND CARE FOR CHILDREN - ADOPTION	-	215,646	215,646	214,274	1,372
BOARD AND CARE FOR CHILDREN - ADDOTTON	•	38,499,551 63,212,071	38,499,551 63,212,071	37,859,264 62,178,682	640,287 - , 1,033,389 -
BOARD AND CARE FOR CHILDREN - RESIDENTIAL	•	109,118,327	109,118,327	107,626,899	1,491,428
INDIVIDUALIZED FAMILY SUPPORTS	•	3,437,619	3,437,619	3,145,662	291,957
COMMUNITY KIDCARE	•	-3,209,726	3,209,726	2,735,448	474,278
CONNECTICUT JUVENILE TRAINING SCHOOL PERSONAL SERVICES	14,000	27,179,571	27,193,571	26,343,124	850,447
OTHER EXPENSES	37,702	5,616,133	5,653,835	5,635,127	18,708
LONG LANE SCHOOL TRANSITION	1,873,855	1,000,443	2,874,298	2,860,828	- , 13,470
JUVENILE JUSTICE OUTREACH SERVICE	-	1,443,850	1,443,850	1,443,850	
SUBSTANCE ABUSE TREATMENT JUVENILE CASE MANAGEMENT COLLABORATIVE	7,693	559,317	559,317 7,693	559,317	
BOARD AND CARE FOR CHILDREN - RESIDENTIAL	7,093	431,688	431,688	431,688	7,693
CONNECTICUT CHILDREN'S PLACE		,	,	751,500	•
PERSONAL SERVICES	3,000	6,999,112	7,002,112	7,001,515	- 597 · -
OTHER EXPENSES	9,305	784,790	794,095	. 786,107	7,988
HIGH MEADOWS PERSONAL SERVICES	33,864	7,601,624	7,635,488	7,527,093	108,395
OTHER EXPENSES	15,680	700,260	7,633,488	7,327,093. 677,977	37,963
RIVERVIEW HOSPITAL FOR CHILDREN AND YOUTH	,	,	,	0,	***************************************
PERSONAL SERVICES	98,785	20,986,176	21,084,961	20,256,004	828,957 -
OTHER EXPENSES	6,014	2,286,426	2,292,440	2,290,095	2,345 -
DCF - SOUTHWESTERN REGION PERSONAL SERVICES	67,892	14,521,118	14,589,010	14,553,872	35,138
OTHER EXPENSES	1,421	2,627,919	2,629,340	2,606,215	23,125
LOCAL SYSTEMS OF CARE	•	189,104	189,104	189,104	,
HEALTH ASSESSMENT AND CONSULTATION	-	50,000	50,000	50,000	- , -
GRANTS FOR PSYCHIATRIC CLINICS FOR CHILDREN	•	2,114,378	2,114,378	2,114,378	-
DAY TREATMENT CENTERS FOR CHILDREN JUVENILE JUSTICE OUTREACH SERVICE	•	702,000 33,371	702,000 33,371	702,000 . 33,370	
CHILD ABUSE AND NEGLECT INTERVENTION		883,194	883,194	883,192	2
COMMUNITY BASED PREVENTION PROGRAMS	•	284,338	284,338	284,335 .	3
FAMILY VIOLENCE OUTREACH AND COUNSELING	•	65,557	65,557	65,556	1 -
SUPPORT FOR RECOVERING FAMILIES FAMILY PRESERVATION SERVICES	·	185,388 609,562	185,388 609,562	185,386 609,561	2 -
SUBSTANCE ABUSE TREATMENT		207,814	207,814	207,812	
BOARD AND CARE FOR CHILDREN - FOSTER	•	1,325,464	1,325,464	1,272,941	52,523
BOARD AND CARE FOR CHILDREN - RESIDENTIAL	-	2,093,044	2,093,044	1,993,035	100,009 -
INDIVIDUALIZED FAMILY SUPPORTS COMMUNITY KIDCARE	•	188,769 558,838	188,769	188,769	36.074
DCF - SOUTHCENTRAL REGION	•	90,000	558,838	521,864	36,974
PERSONAL SERVICES	76,605	24,746,825	24,823,430	24,539,982	283,448 -
OTHER EXPENSES	123,310	2,600,121	2,723,431	2,662,357	61,074
LOCAL SYSTEMS OF CARE HEALTH ASSESSMENT AND CONSULTATION		404,350 105,182	404,350 105,182	404,350	10.027
GRANTS FOR PSYCHIATRIC CLINICS FOR CHILDREN		4,162,611	4,162,611	· 87,145 4,162,611	18,037
DAY TREATMENT CENTERS FOR CHILDREN	•	1,282,942	1,282,942	1,282,942	-
JUVENILE JUSTICE OUTREACH SERVICE		92,313	92,313	92,31,3	
CHILD ABUSE AND NEGLECT INTERVENTION	•	1,474,003	1,474,003	1,474,003	
COMMUNITY BASED PREVENTION PROGRAMS AFTERCARE FOR CHILDREN	4,397	446,726	446,726 4,397	446,726	4,397
FAMILY VIOLENCE OUTREACH AND COUNSELING	•	142,596	142,596	142,596	
HEALTH AND COMMUNITY SERVICES	27,198		27,198	•	27,198
SUPPORT FOR RECOVERING FAMILIES	-	173,016	173,016	173,016	
FAMILY PRESERVATION SERVICES SUBSTANCE ABUSE TREATMENT	•	1,918,581 321,368	1,918,581 321,368	1,918,581 321,368	
CHILD WELFARE SUPPORT SERVICES		254,826	254,826	254,826	
BOARD AND CARE FOR CHILDREN - FOSTER		4,488,400	4,488,400	4,446,493	41,907 -
BOARD AND CARE FOR CHILDREN - RESIDENTIAL	•	4,821,948	4,821,948	4,821,948	-
INDIVIDUALIZED FAMILY SUPPORTS	-	522,579	522,579	512,339	10,240
COMMUNITY KIDCARE DCF - EASTERN REGION	-	1,751,610	1,751,610	1,750,689	921 -
PERSONAL SERVICES	23,901	17,464,183	17,488,084	17,444,321	43,763
OTHER EXPENSES	10,292	1,942,877	1,953,169	1,951,951	1,218 -
LOCAL SYSTEMS OF CARE	•	100,000	100,000	100,000	
HEALTH ASSESSMENT AND CONSULTATION	-	50,000	50,000	50,000	
GRANTS FOR PSYCHIATRIC CLINICS FOR CHILDREN DAY TREATMENT CENTERS FOR CHILDREN	•	1,908,172 839,018	1,908,172 839,018	1,908,172 839,018	
JUVENILE JUSTICE OUTREACH SERVICE		49,809	49,809	49,809	
CHILD ABUSE AND NEGLECT INTERVENTION	•	733,930	733,930	733,930	
COMMUNITY EMERGENCY SERVICES		100,842	100,842	100,842	
COMMUNITY BASED PREVENTION PROGRAMS	-	708,009	708,009	708,009	
FAMILY VIOLENCE OUTREACH AND COUNSELING SUPPORT FOR RECOVERING FAMILIES	•	138,022 258,508	138,022 258,508	138,022 258,507	1
FAMILY PRESERVATION SERVICES		1,114,905	1,114,905	1,114,905	
SUBSTANCE ABUSE TREATMENT	-	305,295	305,295	305,295	·
BOARD AND CARE FOR CHILDREN - FOSTER	-	1,501,614	1,501,614	1,457,789	43,825 -
BOARD AND CARE FOR CHILDREN- RESIDENTIAL	•	3,755,836	3,755,836	3,755,835	<u> </u>

	CONTINUED					
	AND INITIAL	APPROPRIATION	TOTAL		APPROPR	HATIONS
	APPROPRIATIONS	ADJUSTMENTS	APPROPRIATIONS	EXPENDITURES	LAPSED	CONTINUED
INDIVIDUALIZED FAMILY SUPPORTS	-	290,646	290,646	280,572	10,074	· · · -
COMMUNITY KIDCARE	•	618,209	618,209	346,625	271,584	•
DCF - NORTHCENTRAL REGION						
PERSONAL SERVICES OTHER EXPENSES	64,142	34,403,233	34,467,375	34,341,793	125,582	
LOCAL SYSTEMS OF CARE	3,370	2,862,467 100,000	2,865,837	2,755,914	109,923	•
HEALTH ASSESSMENT AND CONSULTATION	-	51,350	100,000 51,350	100,000 51,080	270	
GRANTS FOR PSYCHIATRIC CLINICS FOR CHILDREN		2,962,910	2,962,910	2,962,910	270	٠
DAY TREATMENT CENTERS FOR CHILDREN		1,876,500	1,876,500	1,876,500	• -	
JUVENILE JUSTICE OUTREACH SERVICE	-	116,786	116,786	116,786		
CHILD ABUSE AND NEGLECT INTERVENTION	-	1,315,903	1,315,903	1,315,902	1	
COMMUNITY BASED PREVENTION PROGRAMS	-	836,328	836,328	836,326	2.	-
FAMILY VIOLENCE OUTREACH AND COUNSELING	•	127,090	127,090	127,090	. •	
SUPPORT FOR RECOVERING FAMILIES FAMILY PRESERVATION SERVICES	•	265,702	265,702	265,702	3	=
SUBSTANCE ABUSE TREATMENT	•	2,009,827 612,950	2,009,827 612,950	2,009,826 612,950	. 1	· · · • .
CHILD WELFARE SUPPORT SERVICES	-	25,000	25,000	25,000	-	•.
BOARD AND CARE FOR CHILDREN - FOSTER	_	3,356,131	3,356,131	3,277,522	78,609	_
BOARD AND CARE FOR CHILDREN - RESIDENTIAL	•	8,474,219	8,474,219	8,421,667	52,552	•
INDIVIDUALIZED FAMILY SUPPORTS	•	375,100	375,100	375,100		
COMMUNITY KIDCARE	-	733,182	733,182	731,395	1,787	-
DCF - NORTHWESTERN REGION						
PERSONAL SERVICES OTHER EXPENSES	19,783	15,992,943	16,012,726	15,883,131	129,595	-
LOCAL SYSTÉMS OF CARE	16	1,514,079	1,514,095	1,509,159	4,936	-
HEALTH ASSESSMENT AND CONSULTATION	-	768 79,000	768 79,000	768 70,972	8,028	:
GRANTS FOR PSYCHIATRIC CLINICS FOR CHILDREN		1,541,380	1,541,380	1,446,084	95,296	-
DAY TREATMENT CENTERS FOR CHILDREN	-	753,000	753,000	753,000		·
JUVENILE JUSTICE OUTREACH SERVICE	-	111,079	111,079	111,079		
CHILD ABUSE AND NEGLECT INTERVENTION	•	902,421	902,421	902,421	-	-
COMMUNITY EMERGENCY SERVICES COMMUNITY BASED PREVENTION PROGRAMS	•	75,166	75,166	75,165	1	
FAMILY VIOLENCE OUTREACH AND COUNSELING	-	387,537	387,537	. 386,834	703	-
FAMILY PRESERVATION SERVICES	•	51,379 839,365	51,379 839,365	51,378 839,364	. 1	•
SUBSTANCE ABUSE TREATMENT	•	208,943	208,943	208,943		-
CHILD WELFARE SUPPORT SERVICES		16,572	16,572	16,572	-	
BOARD AND CARE FOR CHILDREN - FOSTER	-	1,377,996	1,377,996	1,301,345	76,651	-
BOARD AND CARE FOR CHILDREN - RESIDENTIAL	-	3,050,118	3,050,118	3,022,805	27,313	
INDIVIDUALIZED FAMILY SUPPORTS COMMUNITY KIDCARE	•	326,940	326,940	299,635	27,305	-
AGENCY TOTAL	556,829,980	450,935 1,93 7 ,617	450,935 558,767,597	281,470 539,882,452	169,465	
	220,027,700	1,937,017	330,707,397	337,002,432	18,621,675	263,470
COUNCIL TO ADMINISTER THE CHILDREN'S TRUST FUND						
CHILDREN'S TRUST FUND	5,317,397	101,643	5,419,040	5,317,515	101,525	_
AGENCY TOTAL		,		, ,		
	5,317,397	101,643	5,419,040	5,317,515	101,525	_
00177710777	5,317,397	101,643	5,419,040	5,317,515		-
COUNTY SHERIFFS	5,317,397	101,643	5,419,040	5,317,515		-
PERSONAL SERVICES	7	101,643	7	2		- , -
PERSONAL SERVICES AGENCY TOTAL	7 7	<u>-</u>	7 7	2 2	101,525 5 5	· -
PERSONAL SERVICES	7	3,480,025	7	2	101,525	3,288,973
PERSONAL SERVICES AGENCY TOTAL TOTAL CORRECTIONS	7 7	<u>-</u>	7 7	2 2	101,525 5 5	3,288,973
PERSONAL SERVICES AGENCY TOTAL TOTAL CORRECTIONS JUDICIAL	7 7	<u>-</u>	7 7	2 2	101,525 5 5	3,288,973
PERSONAL SERVICES AGENCY TOTAL TOTAL CORRECTIONS JUDICIAL JUDICIAL DEPARTMENT	7 7 1,095,683,433	3,480,025	7 7	2 2	101,525 5 5	3,288,973
PERSONAL SERVICES AGENCY TOTAL TOTAL CORRECTIONS JUDICIAL JUDICIAL DEPARTMENT PERSONAL SERVICES	7 7 1,095,683,433 200,493,152	3,480,025	7 7	2 2 1,068,182,805	101,525 5 5	3,288,973
PERSONAL SERVICES AGENCY TOTAL TOTAL CORRECTIONS JUDICIAL JUDICIAL DEPARTMENT PERSONAL SERVICES OTHER EXPENSES	7 7 1,095,683,433 200,493,152 56,624,040	3,480,025	7 7 7 1,099,163,458 199,993,152 58,425,510	2 2 1,068,182,805	5 5 27,691,680	3,288,973
PERSONAL SERVICES AGENCY TOTAL TOTAL CORRECTIONS JUDICIAL JUDICIAL DEPARTMENT PERSONAL SERVICES	7 7 1,095,683,433 200,493,152 56,624,040 2,580,915	3,480,025 (500,000) 1,801,470	7 7 7 7 1,099,163,458 199,993,152 58,425,510 2,580,915	2 2 1,068,182,805 197,510,655 55,594,310 2,580,915	101,525 5 5 27,691,680 2,482,497 2,831,200	-
PERSONAL SERVICES AGENCY TOTAL TOTAL CORRECTIONS JUDICIAL JUDICIAL DEPARTMENT PERSONAL SERVICES OTHER EXPENSES EQUIPMENT	7 7 7 1,095,683,433 200,493,152 56,624,040 2,580,915 34,731,167	3,480,025 (500,000) 1,801,470 - 824,847	7 7 7 7 1,099,163,458 199,993,152 58,425,510 2,580,915 35,556,014	2 2 1,068,182,805 197,510,655 55,594,310 2,580,915 34,151,135	2,482,497 2,831,200 1,004,879	3,288,973
PERSONAL SERVICES AGENCY TOTAL TOTAL CORRECTIONS JUDICIAL JUDICIAL DEPARTMENT PERSONAL SERVICES OTHER EXPENSES EQUIPMENT ALTERNATIVE INCARCERATION PROGRAM	7 7 1,095,683,433 200,493,152 56,624,040 2,580,915	3,480,025 (500,000) 1,801,470	7 7 7 7 1,099,163,458 199,993,152 58,425,510 2,580,915	2 2 1,068,182,805 197,510,655 55,594,310 2,580,915 34,151,135 220,533	2,482,497 2,831,200 1,004,879 11,448	-
PERSONAL SERVICES AGENCY TOTAL TOTAL CORRECTIONS JUDICIAL JUDICIAL DEPARTMENT PERSONAL SERVICES OTHER EXPENSES EQUIPMENT ALTERNATIVE INCARCERATION PROGRAM JUSTICE EDUCATION CENTER, INC. JUVENILE ALTERNATIVE INCARCERATION JUVENILE JUSTICE CENTERS	7 7 1,095,683,433 200,493,152 56,624,040 2,580,915 34,731,167 228,967	3,480,025 (500,000) 1,801,470 - 824,847 3,014	7 7 7 7 7 1,099,163,458 199,993,152 58,425,510 2,580,915 35,556,014 231,981	2 2 1,068,182,805 197,510,655 55,594,310 2,580,915 34,151,135	2,482,497 2,831,200 1,004,879	-
PERSONAL SERVICES AGENCY TOTAL TOTAL CORRECTIONS JUDICIAL JUDICIAL DEPARTMENT PERSONAL SERVICES OTHER EXPENSES EQUIPMENT ALTERNATIVE INCARCERATION PROGRAM JUSTICE EDUCATION CENTER, INC. JUVENILE ALTERNATIVE INCARCERATION JUVENILE JUSTICE CENTERS PROBATE COURT	7 7 1,095,683,433 200,493,152 56,624,040 2,580,915 34,731,167 228,967 21,337,957 2,805,147 500,000	3,480,025 (500,000) 1,801,470 824,847 3,014 267,188 35,125	77 77 1,099,163,458 199,993,152 58,425,510 2,580,915 35,556,014 231,981 21,605,145 2,840,272 500,000	2 2 1,068,182,805 197,510,655 55,594,310 2,580,915 34,151,135 220,533 21,601,578	2,482,497 2,831,200 1,004,879 11,448	-
PERSONAL SERVICES AGENCY TOTAL TOTAL CORRECTIONS JUDICIAL JUDICIAL DEPARTMENT PERSONAL SERVICES OTHER EXPENSES EQUIPMENT ALTERNATIVE INCARCERATION PROGRAM JUSTICE EDUCATION CENTER, INC. JUVENILE ALTERNATIVE INCARCERATION JUVENILE JUSTICE CENTERS PROBATE COURT TRUANCY SERVICES	7 7 7 1,095,683,433 200,493,152 56,624,040 2,580,915 34,731,167 228,967 21,337,957 2,805,147 500,000 774,378	3,480,025 (500,000) 1,801,470 - 824,847 3,014 267,188 35,125 - 10,451	7 7 7 7 7 7 7 7 7 7 7 7 7 7 7 7 7 7 7	2 2 1,068,182,805 197,510,655 55,594,310 2,580,915 34,151,135 220,533 21,601,578 2,840,272 500,000 384,829	2,482,497 2,831,200 1,004,879 11,448 3,567	-
PERSONAL SERVICES AGENCY TOTAL TOTAL CORRECTIONS JUDICIAL JUDICIAL DEPARTMENT PERSONAL SERVICES OTHER EXPENSES EQUIPMENT ALTERNATIVE INCARCERATION PROGRAM JUSTICE EDUCATION CENTER, INC. JUVENILE ALTERNATIVE INCARCERATION JUVENILE JUSTICE CENTERS PROBATE COURT TRUANCY SERVICES SHERIFFS TRANSITION ACCOUNT	7 7 7 1,095,683,433 200,493,152 56,624,040 2,580,915 34,731,167 228,967 21,337,957 2,805,147 500,000 774,378 31,405,031	3,480,025 (500,000) 1,801,470 824,847 3,014 267,188 35,125	7 7 7 7 7 7 7 7 7 7 7 7 7 7 7 7 7 7 7	2 2 1,068,182,805 197,510,655 55,594,310 2,580,915 34,151,135 220,533 21,601,578 2,840,272 500,000 384,829 28,348,064	2,482,497 2,831,200 1,004,879 11,448 3,567	400,000
PERSONAL SERVICES AGENCY TOTAL TOTAL CORRECTIONS JUDICIAL JUDICIAL JUDICIAL DEPARTMENT PERSONAL SERVICES OTHER EXPENSES EQUIPMENT ALTERNATIVE INCARCERATION PROGRAM JUSTICE EDUCATION CENTER, INC. JUVENILE ALTERNATIVE INCARCERATION JUVENILE JUSTICE CENTERS PROBATE COURT TRUANCY SERVICES SHERIFFS TRANSITION ACCOUNT SPANISH LANGUAGE INTERPRETER CERTIFICATION	77 77 1,095,683,433 200,493,152 56,624,040 2,580,915 34,731,167 228,967 21,337,957 2,805,147 500,000 774,378 31,405,031 60,000	(500,000) 1,801,470 824,847 3,014 267,188 35,125 10,451 (395,000)	77 77 1,099,163,458 199,993,152 58,425,510 2,580,915 35,556,014 231,981 21,605,145 2,840,272 500,000 784,829 31,010,031 60,000	2 2 1,068,182,805 197,510,655 55,594,310 2,580,915 34,151,135 220,533 21,601,578 2,840,272 500,000 384,829 28,348,064 34,267	2,482,497 2,831,200 1,004,879 11,448 3,567 400,000	400,000 - - - - 2,661,967 25,733
PERSONAL SERVICES AGENCY TOTAL TOTAL CORRECTIONS JUDICIAL JUDICIAL JUDICIAL DEPARTMENT PERSONAL SERVICES OTHER EXPENSES EQUIPMENT ALTERNATIVE INCARCERATION PROGRAM JUSTICE EDUCATION CENTER, INC. JUVENILE ALTERNATIVE INCARCERATION JUVENILE JUSTICE CENTERS PROBATE COURT TRUANCY SERVICES SHERIFFS TRANSITION ACCOUNT	7 7 7 1,095,683,433 200,493,152 56,624,040 2,580,915 34,731,167 228,967 21,337,957 2,805,147 500,000 774,378 31,405,031	3,480,025 (500,000) 1,801,470 - 824,847 3,014 267,188 35,125 - 10,451	7 7 7 7 7 7 7 7 7 7 7 7 7 7 7 7 7 7 7	2 2 1,068,182,805 197,510,655 55,594,310 2,580,915 34,151,135 220,533 21,601,578 2,840,272 500,000 384,829 28,348,064	2,482,497 2,831,200 1,004,879 11,448 3,567	400,000
PERSONAL SERVICES AGENCY TOTAL TOTAL CORRECTIONS JUDICIAL JUDICIAL JUDICIAL DEPARTMENT PERSONAL SERVICES OTHER EXPENSES EQUIPMENT ALTERNATIVE INCARCERATION PROGRAM JUSTICE EDUCATION CENTER, INC. JUVENILE ALTERNATIVE INCARCERATION JUVENILE JUSTICE CENTERS PROBATE COURT TRUANCY SERVICES SHERIFFS TRANSITION ACCOUNT SPANISH LANGUAGE INTERPRETER CERTIFICATION	77 77 1,095,683,433 200,493,152 56,624,040 2,580,915 34,731,167 228,967 21,337,957 2,805,147 500,000 774,378 31,405,031 60,000	(500,000) 1,801,470 824,847 3,014 267,188 35,125 10,451 (395,000)	77 77 1,099,163,458 199,993,152 58,425,510 2,580,915 35,556,014 231,981 21,605,145 2,840,272 500,000 784,829 31,010,031 60,000	2 2 1,068,182,805 197,510,655 55,594,310 2,580,915 34,151,135 220,533 21,601,578 2,840,272 500,000 384,829 28,348,064 34,267	2,482,497 2,831,200 1,004,879 11,448 3,567 400,000	400,000 - - - - 2,661,967 25,733
PERSONAL SERVICES AGENCY TOTAL TOTAL CORRECTIONS JUDICIAL JUDICIAL DEPARTMENT PERSONAL SERVICES OTHER EXPENSES EQUIPMENT ALTERNATIVE INCARCERATION PROGRAM JUSTICE EDUCATION CENTER, INC. JUVENILE ALTERNATIVE INCARCERATION JUVENILE JUSTICE CENTERS PROBATE COURT TRUANCY SERVICES SHERIFFS TRANSITION ACCOUNT SPANISH LANGUAGE INTERPRETER CERTIFICATION AGENCY TOTAL	7 7 7 1,095,683,433 200,493,152 56,624,040 2,580,915 34,731,167 228,967 21,337,957 2,805,147 500,000 774,378 31,405,031 60,000 351,540,754	3,480,025 (500,000) 1,801,470 824,847 3,014 267,188 35,125 10,451 (395,000) 2,047,095	77 77 1,099,163,458 199,993,152 58,425,510 2,580,915 35,556,014 231,981 21,605,145 2,840,272 500,000 784,829 31,010,031 60,000 353,587,849	2 1,068,182,805 197,510,655 55,594,310 2,580,915 34,151,135 220,533 21,601,578 2,840,272 500,000 384,829 28,348,064 34,267 343,766,558	101,525 5 5 27,691,680 2,482,497 2,831,200 1,004,879 11,448 3,567 400,000 6,733,591	400,000 - - - - 2,661,967 25,733
PERSONAL SERVICES AGENCY TOTAL TOTAL CORRECTIONS JUDICIAL JUDICIAL JUDICIAL DEPARTMENT PERSONAL SERVICES OTHER EXPENSES EQUIPMENT ALTERNATIVE INCARCERATION PROGRAM JUSTICE EDUCATION CENTER, INC. JUVENILE ALTERNATIVE INCARCERATION JUVENILE JUSTICE CENTERS PROBATE COURT TRUANCY SERVICES SHERIFFS TRANSITION ACCOUNT SPANISH LANGUAGE INTERPRETER CERTIFICATION AGENCY TOTAL STATE MARSHAL COMMISSION PERSONAL SERVICES OTHER EXPENSES	77 77 1,095,683,433 200,493,152 56,624,040 2,580,915 34,731,167 228,967 21,337,957 2,805,147 500,000 774,378 31,405,031 60,000	(500,000) 1,801,470 824,847 3,014 267,188 35,125 10,451 (395,000)	7 7 7 7 7 7 7 7 7 7 7 7 7 7 7 7 7 7 7	2 1,068,182,805 197,510,655 55,594,310 2,580,915 34,151,135 220,533 21,601,578 2,840,272 500,000 384,829 28,348,064 34,267 343,766,558	2,482,497 2,831,200 1,004,879 11,448 3,567 400,000 6,733,591	400,000 - - - - 2,661,967 25,733
PERSONAL SERVICES AGENCY TOTAL TOTAL CORRECTIONS JUDICIAL JUDICIAL JUDICIAL DEPARTMENT PERSONAL SERVICES OTHER EXPENSES EQUIPMENT ALTERNATIVE INCARCERATION PROGRAM JUSTICE EDUCATION CENTER, INC. JUVENILE ALTERNATIVE INCARCERATION JUVENILE JUSTICE CENTERS PROBATE COURT TRUANCY SERVICES SHERIFFS TRANSITION ACCOUNT SPANISH LANGUAGE INTERPRETER CERTIFICATION AGENCY TOTAL STATE MARSHAL COMMISSION PERSONAL SERVICES OTHER EXPENSES EQUIPMENT	7 7 7 1,095,683,433 200,493,152 56,624,040 2,580,915 34,731,167 228,967 21,337,957 2,805,147 500,000 774,378 31,405,031 60,000 351,540,754	3,480,025 (500,000) 1,801,470 - 824,847 3,014 267,188 35,125 - 10,451 (395,000) - 2,047,095	77 77 1,099,163,458 199,993,152 58,425,510 2,580,915 35,556,014 231,981 21,605,145 2,840,272 500,000 784,829 31,010,031 60,000 353,587,849	2 1,068,182,805 197,510,655 55,594,310 2,580,915 34,151,135 220,533 21,601,578 2,840,272 500,000 384,829 28,348,064 34,267 343,766,558	101,525 5 5 27,691,680 2,482,497 2,831,200 1,004,879 11,448 3,567 400,000 6,733,591	400,000 - - - - 2,661,967 25,733
PERSONAL SERVICES AGENCY TOTAL TOTAL CORRECTIONS JUDICIAL JUDICIAL JUDICIAL DEPARTMENT PERSONAL SERVICES OTHER EXPENSES EQUIPMENT ALTERNATIVE INCARCERATION PROGRAM JUSTICE EDUCATION CENTER, INC. JUVENILE ALTERNATIVE INCARCERATION JUVENILE JUSTICE CENTERS PROBATE COURT TRUANCY SERVICES SHERIFFS TRANSITION ACCOUNT SPANISH LANGUAGE INTERPRETER CERTIFICATION AGENCY TOTAL STATE MARSHAL COMMISSION PERSONAL SERVICES OTHER EXPENSES	77 77 1,095,683,433 200,493,152 56,624,040 2,580,915 34,731,167 228,967 21,337,957 2,805,147 500,000 774,378 31,405,031 60,000 351,540,754	3,480,025 (500,000) 1,801,470 - 824,847 3,014 267,188 35,125 - 10,451 (395,000) - 2,047,095	77 77 1,099,163,458 199,993,152 58,425,510 2,580,915 35,556,014 231,981 21,605,145 2,840,272 500,000 784,829 31,010,031 60,000 353,587,849	2 2 1,068,182,805 197,510,655 55,594,310 2,580,915 34,151,135 220,533 21,601,578 2,840,272 500,000 384,829 28,348,064 34,267 343,766,558	2,482,497 2,831,200 1,004,879 11,448 3,567 400,000 6,733,591	400,000 - - - - 2,661,967 25,733
PERSONAL SERVICES AGENCY TOTAL TOTAL CORRECTIONS JUDICIAL JUDICIAL DEPARTMENT PERSONAL SERVICES OTHER EXPENSES EQUIPMENT ALTERNATIVE INCARCERATION PROGRAM JUSTICE EDUCATION CENTER, INC. JUVENILE ALTERNATIVE INCARCERATION JUVENILE JUSTICE CENTERS PROBATE COURT TRUANCY SERVICES SHERIFFS TRANSITION ACCOUNT SPANISH LANGUAGE INTERPRETER CERTIFICATION AGENCY TOTAL STATE MARSHAL COMMISSION PERSONAL SERVICES OTHER EXPENSES EQUIPMENT AGENCY TOTAL	77 77 1,095,683,433 200,493,152 56,624,040 2,580,915 34,731,167 228,967 21,337,957 2,805,147 500,000 774,378 31,405,031 60,000 351,540,754	3,480,025 (500,000) 1,801,470 - 824,847 3,014 267,188 35,125 - 10,451 (395,000) - 2,047,095	77 77 1,099,163,458 199,993,152 58,425,510 2,580,915 35,556,014 231,981 21,605,145 2,840,272 500,000 784,829 31,010,031 60,000 353,587,849	2 2 1,068,182,805 197,510,655 55,594,310 2,580,915 34,151,135 220,533 21,601,578 2,840,272 500,000 384,829 28,348,064 34,267 343,766,558	101,525 5 5 27,691,680 2,482,497 2,831,200 1,004,879 11,448 3,567 400,000 6,733,591	400,000 - - - - 2,661,967 25,733
PERSONAL SERVICES AGENCY TOTAL TOTAL CORRECTIONS JUDICIAL JUDICIAL JUDICIAL DEPARTMENT PERSONAL SERVICES OTHER EXPENSES EQUIPMENT ALTERNATIVE INCARCERATION PROGRAM JUSTICE EDUCATION CENTER, INC. JUVENILE JUSTICE CENTERS PROBATE COURT TRUANCY SERVICES SHERIFFS TRANSITION ACCOUNT SPANISH LANGUAGE INTERPRETER CERTIFICATION AGENCY TOTAL STATE MARSHAL COMMISSION PERSONAL SERVICES OTHER EXPENSES EQUIPMENT AGENCY TOTAL PUBLIC DEFENDER SERVICES COMMISSION	7 7 7 1,095,683,433 200,493,152 56,624,040 2,580,915 34,731,167 228,967 21,337,957 2,805,147 500,000 774,378 31,405,031 60,000 351,540,754 164,605 55,000 5,000 224,605	3,480,025 (500,000) 1,801,470 824,847 3,014 267,188 35,125 10,451 (395,000) - 2,047,095 3,300 (3,300)	77 77 1,099,163,458 199,993,152 58,425,510 2,580,915 35,556,014 231,981 21,605,145 2,840,272 500,000 784,829 31,010,031 60,000 353,587,849	2 2 1,068,182,805 197,510,655 55,594,310 2,580,915 34,151,135 220,533 21,601,578 2,840,272 500,000 384,829 28,348,064 34,267 343,766,558	101,525 5 5 27,691,680 2,482,497 2,831,200 1,004,879 11,448 3,567 400,000 6,733,591	400,000 - - - - 2,661,967 25,733
PERSONAL SERVICES AGENCY TOTAL TOTAL CORRECTIONS JUDICIAL JUDICIAL JUDICIAL DEPARTMENT PERSONAL SERVICES OTHER EXPENSES EQUIPMENT ALTERNATIVE INCARCERATION PROGRAM JUSTICE EDUCATION CENTER, INC. JUVENILE ALTERNATIVE INCARCERATION JUVENILE JUSTICE CENTERS PROBATE COURT TRUANCY SERVICES SHERIFFS TRANSITION ACCOUNT SPANISH LANGUAGE INTERPRETER CERTIFICATION AGENCY TOTAL STATE MARSHAL COMMISSION PERSONAL SERVICES OTHER EXPENSES EQUIPMENT AGENCY TOTAL PUBLIC DEFENDER SERVICES COMMISSION PERSONAL SERVICES	7 7 7 1,095,683,433 200,493,152 56,624,040 2,580,915 34,731,167 228,967 21,337,957 2,805,147 500,000 774,378 31,405,031 60,000 351,540,754 164,605 55,000 5,000 224,605	(500,000) 1,801,470 - 824,847 3,014 267,188 35,125 - 10,451 (395,000) - 2,047,095	77 77 1,099,163,458 199,993,152 58,425,510 2,580,915 35,556,014 231,981 21,605,145 2,840,272 500,000 784,829 31,010,031 60,000 353,587,849 167,905 51,700 5,000 224,605	2 1,068,182,805 197,510,655 55,594,310 2,580,915 34,151,135 220,533 21,601,578 2,840,272 500,000 384,829 28,348,064 34,267 343,766,558 167,895 35,764 5,000 208,659	101,525 5 5 27,691,680 2,482,497 2,831,200 1,004,879 11,448 3,567 400,000 6,733,591 10 15,936 15,946	400,000 - - - - 2,661,967 25,733
PERSONAL SERVICES AGENCY TOTAL TOTAL CORRECTIONS JUDICIAL JUDICIAL JUDICIAL DEPARTMENT PERSONAL SERVICES OTHER EXPENSES EQUIPMENT ALTERNATIVE INCARCERATION PROGRAM JUSTICE EDUCATION CENTER, INC. JUVENILE ALTERNATIVE INCARCERATION JUVENILE JUSTICE CENTERS PROBATE COURT TRUANCY SERVICES SHERIFFS TRANSITION ACCOUNT SPANISH LANGUAGE INTERPRETER CERTIFICATION AGENCY TOTAL STATE MARSHAL COMMISSION PERSONAL SERVICES OTHER EXPENSES EQUIPMENT AGENCY TOTAL PUBLIC DEFENDER SERVICES COMMISSION PERSONAL SERVICES OTHER EXPENSES	7 7 7 1,095,683,433 200,493,152 56,624,040 2,580,915 34,731,167 228,967 21,337,957 2,805,147 500,000 774,378 31,405,031 60,000 351,540,754 164,605 55,000 5,000 224,605	3,480,025 (500,000) 1,801,470 824,847 3,014 267,188 35,125 10,451 (395,000) - 2,047,095 3,300 (3,300)	7 7 7 7 7 7 7 7 7 7 7 7 7 7 7 7 7 7 7	2 2 1,068,182,805 197,510,655 55,594,310 2,580,915 34,151,135 220,533 21,601,578 2,840,272 500,000 384,829 28,348,064 34,267 343,766,558 167,895 35,764 5,000 208,659	101,525 5 27,691,680 2,482,497 2,831,200 1,004,879 11,448 3,567 400,000 6,733,591 10 15,936 15,946	400,000 - - - - 2,661,967 25,733
PERSONAL SERVICES AGENCY TOTAL TOTAL CORRECTIONS JUDICIAL JUDICIAL JUDICIAL DEPARTMENT PERSONAL SERVICES OTHER EXPENSES EQUIPMENT ALTERNATIVE INCARCERATION PROGRAM JUSTICE EDUCATION CENTER, INC. JUVENILE JUSTICE CENTERS PROBATE COURT TRUANCY SERVICES SHERIFFS TRANSITION ACCOUNT SPANISH LANGUAGE INTERPRETER CERTIFICATION AGENCY TOTAL STATE MARSHAL COMMISSION PERSONAL SERVICES OTHER EXPENSES EQUIPMENT AGENCY TOTAL PUBLIC DEFENDER SERVICES COMMISSION PERSONAL SERVICES OTHER EXPENSES EQUIPMENT OTHER EXPENSES EQUIPMENT	77 77 1,095,683,433 200,493,152 56,624,040 2,580,915 34,731,167 228,967 21,337,957 2,805,147 500,000 774,378 31,405,031 60,000 351,540,754 164,605 55,000 5,000 224,605	3,480,025 (500,000) 1,801,470 824,847 3,014 267,188 35,125 10,451 (395,000) 2,047,095 3,300 (3,300) (195,000) 194,950	77 77 1,099,163,458 199,993,152 58,425,510 2,580,915 35,556,014 231,981 21,605,145 2,840,272 500,000 784,829 31,010,031 60,000 353,587,849 167,905 51,700 5,000 224,605	2 2 1,068,182,805 197,510,655 55,594,310 2,580,915 34,151,135 220,533 21,601,578 2,840,272 500,000 384,829 28,348,064 34,267 343,766,558 167,895 35,764 5,000 208,659	101,525 5 27,691,680 2,482,497 2,831,200 1,004,879 11,448 3,567 400,000 6,733,591 10 15,936 15,946 257,132 62,496 231	400,000 - - - - 2,661,967 25,733
PERSONAL SERVICES AGENCY TOTAL TOTAL CORRECTIONS JUDICIAL JUDICIAL JUDICIAL DEPARTMENT PERSONAL SERVICES OTHER EXPENSES EQUIPMENT ALTERNATIVE INCARCERATION PROGRAM JUSTICE EDUCATION CENTER, INC. JUVENILE ALTERNATIVE INCARCERATION JUVENILE JUSTICE CENTERS PROBATE COURT TRUANCY SERVICES SHERIFFS TRANSITION ACCOUNT SPANISH LANGUAGE INTERPRETER CERTIFICATION AGENCY TOTAL STATE MARSHAL COMMISSION PERSONAL SERVICES OTHER EXPENSES EQUIPMENT AGENCY TOTAL PUBLIC DEFENDER SERVICES COMMISSION PERSONAL SERVICES OTHER EXPENSES	7 7 7 1,095,683,433 200,493,152 56,624,040 2,580,915 34,731,167 228,967 21,337,957 2,805,147 500,000 774,378 31,405,031 60,000 351,540,754 164,605 55,000 5,000 224,605	(500,000) 1,801,470 - 824,847 3,014 267,188 35,125 - 10,451 (395,000) - 2,047,095	77 77 1,099,163,458 199,993,152 58,425,510 2,580,915 35,556,014 231,981 21,605,145 2,840,272 500,000 784,829 31,010,031 60,000 353,587,849 167,905 51,700 5,000 224,605	2 2 1,068,182,805 197,510,655 55,594,310 2,580,915 34,151,135 220,533 21,601,578 2,840,272 500,000 384,829 28,348,064 34,267 343,766,558 167,895 35,764 5,000 208,659 25,341,699 1,500,270 114,232 2,059,969	101,525 5 5 27,691,680 2,482,497 2,831,200 1,004,879 11,448 3,567 400,000 6,733,591 10 15,936 15,946 257,132 62,496 231 31	400,000 - - - - 2,661,967 25,733
PERSONAL SERVICES AGENCY TOTAL TOTAL CORRECTIONS JUDICIAL JUDICIAL JUDICIAL DEPARTMENT PERSONAL SERVICES OTHER EXPENSES EQUIPMENT ALTERNATIVE INCARCERATION PROGRAM JUSTICE EDUCATION CENTER, INC. JUVENILE ALTERNATIVE INCARCERATION JUVENILE JUSTICE CENTERS PROBATE COURT TRUANCY SERVICES SHERIFFS TRANSITION ACCOUNT SPANISH LANGUAGE INTERPRETER CERTIFICATION AGENCY TOTAL STATE MARSHAL COMMISSION PERSONAL SERVICES OTHER EXPENSES EQUIPMENT AGENCY TOTAL PUBLIC DEFENDER SERVICES COMMISSION PERSONAL SERVICES OTHER EXPENSES EQUIPMENT SPECIAL PUBLIC DEFENDERS - CONTRACTUAL	77 77 1,095,683,433 200,493,152 56,624,040 2,580,915 34,731,167 228,967 21,337,957 2,805,147 500,000 774,378 31,405,031 60,000 351,540,754 164,605 55,000 5,000 224,605	3,480,025 (500,000) 1,801,470 - 824,847 3,014 267,188 35,125 - 10,451 (395,000) - 2,047,095 3,300 (3,300) - (195,000) 194,950	77 77 1,099,163,458 199,993,152 58,425,510 2,580,915 35,556,014 231,981 21,605,145 2,840,272 500,000 784,829 31,010,031 60,000 353,587,849 167,905 51,700 5,000 224,605	2 2 1,068,182,805 197,510,655 55,594,310 2,580,915 34,151,135 20,533 21,601,578 2,840,272 500,000 384,829 28,348,064 34,267 343,766,558 167,895 35,764 5,000 208,659 25,341,699 1,500,270 114,232 2,059,969 2,755,405	101,525 5 5 27,691,680 2,482,497 2,831,200 1,004,879 11,448 3,567 400,000 6,733,591 10 15,936 15,946 257,132 62,496 231 31 302,272	400,000 - - - - 2,661,967 25,733
PERSONAL SERVICES AGENCY TOTAL TOTAL CORRECTIONS JUDICIAL JUDICIAL JUDICIAL DEPARTMENT PERSONAL SERVICES OTHER EXPENSES EQUIPMENT ALTERNATIVE INCARCERATION PROGRAM JUSTICE EDUCATION CENTER, INC. JUVENILE JUSTICE CENTERS PROBATE COURT TRUANCY SERVICES SHERIFFS TRANSITION ACCOUNT SPANISH LANGUAGE INTERPRETER CERTIFICATION AGENCY TOTAL STATE MARSHAL COMMISSION PERSONAL SERVICES OTHER EXPENSES EQUIPMENT AGENCY TOTAL PUBLIC DEFENDER SERVICES COMMISSION PERSONAL SERVICES OTHER EXPENSES EQUIPMENT SPECIAL PUBLIC DEFENDERS - CONTRACTUAL SPECIAL PUBLIC DEFENDERS - NON-CONTRACTUAL EXPERT WITNESSES TRAINING AND EDUCATION	7 7 7 1,095,683,433 200,493,152 56,624,040 2,580,915 34,731,167 228,967 21,337,957 2,805,147 500,000 774,378 31,405,031 60,000 351,540,754 164,605 55,000 5,000 224,605 25,793,831 1,367,816 114,463 2,060,000 3,057,677	3,480,025 (500,000) 1,801,470 824,847 3,014 267,188 35,125 10,451 (395,000) 2,047,095 3,300 (3,300) (195,000) 194,950	77 77 1,099,163,458 199,993,152 58,425,510 2,580,915 35,556,014 231,981 21,605,145 2,840,272 500,000 784,829 31,010,031 60,000 353,587,849 167,905 51,700 5,000 224,605	2 2 1,068,182,805 197,510,655 55,594,310 2,580,915 34,151,135 220,533 21,601,578 2,840,272 500,000 384,829 28,348,064 34,267 343,766,558 167,895 35,764 5,000 208,659 25,341,699 1,500,270 114,232 2,059,969 2,755,405 984,922	101,525 5 5 27,691,680 2,482,497 2,831,200 1,004,879 11,448 3,567 400,000 6,733,591 10 15,936 15,946 257,132 62,496 231 31 302,272 11,463	400,000 - - - - 2,661,967 25,733
PERSONAL SERVICES AGENCY TOTAL TOTAL CORRECTIONS JUDICIAL JUDICIAL JUDICIAL DEPARTMENT PERSONAL SERVICES OTHER EXPENSES EQUIPMENT ALTERNATIVE INCARCERATION PROGRAM JUSTICE EDUCATION CENTER, INC. JUVENILE ALTERNATIVE INCARCERATION JUVENILE JUSTICE CENTERS PROBATE COURT TRUANCY SERVICES SHERIFFS TRANSITION ACCOUNT SPANISH LANGUAGE INTERPRETER CERTIFICATION AGENCY TOTAL STATE MARSHAL COMMISSION PERSONAL SERVICES OTHER EXPENSES EQUIPMENT AGENCY TOTAL PUBLIC DEFENDER SERVICES COMMISSION PERSONAL SERVICES OTHER EXPENSES EQUIPMENT SPECIAL PUBLIC DEFENDERS - CONTRACTUAL SPECIAL PUBLIC DEFENDERS - NON-CONTRACTUAL EXPERT WITNESSES TRAINING AND EDUCATION AGENCY TOTAL	77 77 1,095,683,433 200,493,152 56,624,040 2,580,915 34,731,167 228,967 21,337,957 2,805,147 500,000 774,378 31,405,031 60,000 351,540,754 164,605 55,000 5,000 224,605 25,793,831 1,367,816 114,463 2,060,000 3,057,677 1,096,335	3,480,025 (500,000) 1,801,470 - 824,847 3,014 267,188 35,125 - 10,451 (395,000) - 2,047,095 3,300 (3,300) - (195,000) 194,950	77 77 1,099,163,458 199,993,152 58,425,510 2,580,915 35,556,014 231,981 21,605,145 2,840,272 500,000 784,829 31,010,031 60,000 353,587,849 167,905 51,700 5,000 224,605	2 2 1,068,182,805 197,510,655 55,594,310 2,580,915 34,151,135 20,533 21,601,578 2,840,272 500,000 384,829 28,348,064 34,267 343,766,558 167,895 35,764 5,000 208,659 25,341,699 1,500,270 114,232 2,059,969 2,755,405	101,525 5 5 27,691,680 2,482,497 2,831,200 1,004,879 11,448 3,567 400,000 6,733,591 10 15,936 15,946 257,132 62,496 231 31 302,272	400,000 - - - - 2,661,967 25,733
PERSONAL SERVICES AGENCY TOTAL TOTAL CORRECTIONS JUDICIAL PERSONAL SERVICES OTHER EXPENSES EQUIPMENT ALTERNATIVE INCARCERATION PROGRAM JUSTICE EDUCATION CENTER, INC. JUVENILE JUSTICE CENTERS PROBATE COURT TRUANCY SERVICES SHERIFFS TRANSITION ACCOUNT SPANISH LANGUAGE INTERPRETER CERTIFICATION AGENCY TOTAL STATE MARSHAL COMMISSION PERSONAL SERVICES OTHER EXPENSES EQUIPMENT AGENCY TOTAL PUBLIC DEFENDER SERVICES COMMISSION PERSONAL SERVICES OTHER EXPENSES EQUIPMENT SPECIAL PUBLIC DEFENDERS - CONTRACTUAL SPECIAL PUBLIC DEFENDERS - NON-CONTRACTUAL EXPERT WITNESSES TRAINING AND EDUCATION	77 77 1,095,683,433 200,493,152 56,624,040 2,580,915 34,731,167 228,967 21,337,957 2,805,147 500,000 774,378 31,405,031 60,000 351,540,754 164,605 55,000 5,000 224,605 25,793,831 1,367,816 114,463 2,060,000 3,057,677 1,096,335 85,795	(500,000) 1,801,470 824,847 3,014 267,188 35,125 10,451 (395,000) 2,047,095 (195,000) 194,950 (99,950)	77 77 1,099,163,458 199,993,152 58,425,510 2,580,915 35,556,014 231,981 21,605,145 2,840,272 500,000 784,829 31,010,031 60,000 353,587,849 167,905 51,700 5,000 224,605 25,598,831 1,562,766 114,463 2,060,000 3,057,677 996,385 85,795	2 2 1,068,182,805 197,510,655 55,594,310 2,580,915 34,151,135 220,533 21,601,578 2,840,272 500,000 384,829 28,348,064 34,267 343,766,558 167,895 35,764 5,000 208,659 25,341,699 11,500,270 114,232 2,059,969 2,755,405 984,922 81,505	101,525 5 5 27,691,680 2,482,497 2,831,200 1,004,879 11,448 3,567 400,000 6,733,591 10 15,936 15,946 257,132 62,496 231 31 302,272 11,463 4,290	400,000 - - - - 2,661,967 25,733

•	CONTINUED					
	. AND INITIAL APPROPRIATIONS	APPROPRIATION - ADJUSTMENTS	TOTAL APPROPRIATIONS	EXPENDITURES	APPROPR LAPSED	IATIONS CONTINUED
NON-FUNCTIONAL	·				•	COMMINDED
GOVERNOR'S CONTINGENCY	17.100			:	4.7	
DEBT SERVICE	17,100 971,594,505	(11,477,000)	17,100 960,117,505	932,912,718	17,100 27,204,787	
UCONN 2000 DEBT SERVICE	57,320,733	(11,477,000)	57,320,733	56,818,919	501,814	
CHEFA DAY CARE SECURITY	2,500,000		2,500,000	2,339,423	160,577	
RESERVE FOR SALARY ADJUSTMENTS	49,420,013	(3,091,731)	46,328,282			46,328,282
TRANSFER CLAIMS LIABILITIES	28,226,559	(1,126,559)	27,100,000	27,100,000	•	
WORKERS' COMPENSATION CLAIMS	10,681,159	3,014,000	13,695,159	14,076,527	(381,368)	٠, -
JUDICIAL REVIEW COUNCIL						
PERSONAL SERVICES	119,315	3,000	122,315	111,006	11,309	•
OTHER EXPENSES EQUIPMENT	32,959	(3,000)	29,959	18,789	11,170	
REFUNDS OF ESCHEATED PROPERTY	1,000	10 117 463	1,000	10.117.403	1,000	
ADJUDICATED CLAIMS	-	10,117,462 13,598,849	10,117,462 13,598,849	10,117,462 13,598,849	•	
FIRE TRAINING SCHOOLS	•	13,390,049	13,370,047	13,370,049	•	•
WILLIMANTIC	81,650	_	81,650	81,650		
TORRINGTON	55,050	-	55,050	55,050		
NEW HAVEN	36,850	-	36,850	36,850	-	
DERBY	36,850	-	36,850	36,850		
WOLCOTT	48,300		48,300	48,300	•	
FAIRFIELD	36,850	•	36,850	36,850	•	
HARTFORD	. 65,230	•	65,230	65,230	-	• • • • •
MIDDLETOWN	28,610	•	28,610	28,610	÷	
MAINTENANCE OF COUNTY BASE FIRE RADIO NETWORK	21,850	-	21,850	21,850	•	,
MAINTENANCE OF STATE-WIDE FIRE RADIO NETWORK	14,570	٠	14,570	14,570	•, -	
GRANTS TO GENERAL HOSPITALS POLICE ASSOCIATION OF CONNECTICUT	169 100	•	160 100	- 106 303	- 3	
CONNECTICUT STATE FIREFIGHTERS ASSOCIATION	169,100 197,676	•	169,100 197,676	106,392 62,257	62,708 135,419	
INTERSTATE ENVIRONMENTAL COMMISSION	86,250	-	86,250	86,250	133,4,19	
REIMBURSE TOWNS - TAX LOSS ON STATE PROPERTY	66,059,215	-	66,059,215	66,059,215	· · · · · ·	,
GRANTS TO TOWNS	15,000,000	(15,000,000)	-	-		
REIMBURSE TOWNS - TAX LOSS ON PRIVATE TAX-EXEMPT PROPERTY	100,931,737	•	100,931,737	100,931,737	_	- •
UNEMPLOYMENT COMPENSATION	3,275,000	500,000	3,775,000	3,409,810	365,190	
EMPLOYEES RETIREMENT CONTRIBUTIONS	284,527,059	•	284,527,059	284,527,059	•	
HIGHER EDUCATION ALTERNATIVE RETIREMENT SYSTEM	16,707,476	-	16,707,476	15,888,026	819,450	٠
PENSION AND RETIREMENTS - OTHER STATUTORY	1,652,000	•	1,652,000	1,546,307	105,693	~
JUDGES & COMPENSATION COMMISSIONERS RETIREMENT	9,597,785	•	9,597,785	9,597,785	•	-
GROUP LIFE INSURANCE	4,166,914	2 100 600	4,166,914	4,094,166	72,748	
TUITION REIMBURSEMENT - TRAINING AND TRAVEL	7,918,399	2,109,500	10,027,899	2,457,325	2,500,000	5,070,574
EMPLOYERS SOCIAL SECURITY TAX STATE EMPLOYEES HEALTH SERVICE COST	175,317,781 251,201,944	(2,646,681)	172,671,100	171,696,571 261,698,327	974,529	1 010 264
RETIRED EMPLOYEES HEALTH SERVICE COST	205,632,200	12,406,637	263,608,581 204,532,200	202,612,607	1,919,593	1,910,254
INSURANCE RECOVERIES	211,216	243,473	454,689	218,864	1,515,555	235,825
TOTAL NON-FUNCTIONAL	2,262,990,939	7,547,950	2,270,538,889	2,182,512,232	34,481,722	53,544,935
TOTAL BUDGETED APPROPRIATIONS	12,710,230,985	(192,973,620)	12,517,257,365	12,187,025,858	161,607,579	168,623,928
			22,021,000	13,107,023,030	101,007,579	100,020,720
				12,107,023,030	101,007,579	
FEDERAL AND OTHER GRANTS				12,107,022,020	161,607,579	
FEDERAL AND OTHER GRANTS OTHER GRANTS AND RESTRICTED ACCOUNTS				13,107,033,030	161,607,579	
			22,000,000		101,007,579	
OTHER GRANTS AND RESTRICTED ACCOUNTS	4,442		4,442	18,207,080,000	101,007,579	4,442
OTHER GRANTS AND RESTRICTED ACCOUNTS LEGISLATIVE MANAGEMENT					101,007,379	4,442
OTHER GRANTS AND RESTRICTED ACCOUNTS LEGISLATIVE MANAGEMENT SECOND WOMEN'S CONGRESS CONFERENCE ON FAMILY AND THE WORKPLACE LEGISLATOR REUNION	4,442 2,530 1,600		4,442 2,530 1,600		101,007,579	4,442 2,530 1,600
OTHER GRANTS AND RESTRICTED ACCOUNTS LEGISLATIVE MANAGEMENT SECOND WOMEN'S CONGRESS CONFERENCE ON FAMILY AND THE WORKPLACE LEGISLATOR REUNION STUDY OF CRIMINAL JUSTICE & PUBLIC DEFENDER SYSTEM	4,442 2,530 1,600 1,849		4,442 2,530 1,600 1,849		101,007,579	4,442 2,530 1,600 1,849
OTHER GRANTS AND RESTRICTED ACCOUNTS LEGISLATIVE MANAGEMENT SECOND WOMEN'S CONGRESS CONFERENCE ON FAMILY AND THE WORKPLACE LEGISLATOR REUNION STUDY OF CRIMINAL JUSTICE & PUBLIC DEFENDER SYSTEM LRC DRUG POLICY SEMINARS	4,442 2,530 1,600 1,849 9,628		4,442 2,530 1,600 1,849 9,628	-	101,007,579	4,447 2,530 1,600 1,849 9,628
OTHER GRANTS AND RESTRICTED ACCOUNTS LEGISLATIVE MANAGEMENT SECOND WOMEN'S CONGRESS CONFERENCE ON FAMILY AND THE WORKPLACE LEGISLATOR REUNION STUDY OF CRIMINAL JUSTICE & PUBLIC DEFENDER SYSTEM LRC DRUG POLICY SEMINARS LRC DRUG POLICY STUDY	4,442 2,530 1,600 1,849 9,628 4,252		4,442 2,530 1,600 1,849 9,628 4,252	-	101,007,579	4,44; 2,53; 1,60; 1,84; 9,62; 4,25;
OTHER GRANTS AND RESTRICTED ACCOUNTS LEGISLATIVE MANAGEMENT SECOND WOMEN'S CONGRESS CONFERENCE ON FAMILY AND THE WORKPLACE LEGISLATOR REUNION STUDY OF CRIMINAL JUSTICE & PUBLIC DEFENDER SYSTEM LRC DRUG POLICY SEMINARS LRC DRUG POLICY STUDY ART AT THE CAPITOL	4,442 2,530 1,600 1,849 9,628	2,500	4,442 2,530 1,600 1,849 9,628 4,252 3,573	846	101,007,579	4,442 2,530 1,600 1,849 9,629 4,25; 2,72
OTHER GRANTS AND RESTRICTED ACCOUNTS LEGISLATIVE MANAGEMENT SECOND WOMEN'S CONGRESS CONFERENCE ON FAMILY AND THE WORKPLACE LEGISLATOR REUNION STUDY OF CRIMINAL JUSTICE & PUBLIC DEFENDER SYSTEM LRC DRUG POLICY SEMINARS LRC DRUG POLICY STUDY ART AT THE CAPITOL PRUDENCE CRANDALL STATUE PROJECT	4,442 2,530 1,600 1,849 9,628 4,252	2,500 957	4,442 2,530 1,600 1,849 9,628 4,252 3,573 957	846	101,007,579	4,44 2,53 1,60 1,84 9,62 4,25 2,72
OTHER GRANTS AND RESTRICTED ACCOUNTS LEGISLATIVE MANAGEMENT SECOND WOMEN'S CONGRESS CONFERENCE ON FAMILY AND THE WORKPLACE LEGISLATOR REUNION STUDY OF CRIMINAL JUSTICE & PUBLIC DEFENDER SYSTEM LRC DRUG POLICY SEMINARS LRC DRUG POLICY STUDY ART AT THE CAPITOL PRUDENCE CRANDALL STATUE PROJECT PRUDENCE CRANDALL STATUE GRANT	4,442 2,530 1,600 1,849 9,628 4,252	2,500 957 100,000	4,442 2,530 1,600 1,849 9,628 4,252 3,573 957	846 -	101,807,579	4,44; 2,53; 1,600 1,84; 9,62; 4,25; 2,72; 95;
OTHER GRANTS AND RESTRICTED ACCOUNTS LEGISLATIVE MANAGEMENT SECOND WOMEN'S CONGRESS CONFERENCE ON FAMILY AND THE WORKPLACE LEGISLATOR REUNION STUDY OF CRIMINAL JUSTICE & PUBLIC DEFENDER SYSTEM LRC DRUG POLICY SEMINARS LRC DRUG POLICY STUDY ART AT THE CAPITOL PRUDENCE CRANDALL STATUE PROJECT PRUDENCE CRANDALL STATUE GRANT OPERATIONAL SUPPORT OF CCDC	4,442 2,530 1,600 1,849 9,628 4,252	2,500 957 100,000 57,000	4,442 2,530 1,600 1,849 9,628 4,252 3,573 957 100,000 57,000	846 300 56,258	101,807,579	4,44 2,53 1,60 1,84 9,62 4,25 2,72 95,70 99,70
OTHER GRANTS AND RESTRICTED ACCOUNTS LEGISLATIVE MANAGEMENT SECOND WOMEN'S CONGRESS CONFERENCE ON FAMILY AND THE WORKPLACE LEGISLATOR REUNION STUDY OF CRIMINAL JUSTICE & PUBLIC DEFENDER SYSTEM LRC DRUG POLICY SEMINARS LRC DRUG POLICY STUDY ART AT THE CAPITOL PRUDENCE CRANDALL STATUE PROJECT PRUDENCE CRANDALL STATUE GRANT OPERATIONAL SUPPORT OF CCDC OFA ESLFOA CONFERENCE	4,442 2,530 1,600 1,849 9,628 4,252 1,073	2,500 957 100,000 57,000 5,500	4,442 2,530 1,600 1,849 9,628 4,252 3,573 957 100,000 57,000	846 - 300 56,258 1,750		4,442 2,530 1,600 1,844 9,621 4,255 2,722 95,700 744 3,750
OTHER GRANTS AND RESTRICTED ACCOUNTS LEGISLATIVE MANAGEMENT SECOND WOMEN'S CONGRESS CONFERENCE ON FAMILY AND THE WORKPLACE LEGISLATOR REUNION STUDY OF CRIMINAL JUSTICE & PUBLIC DEFENDER SYSTEM LRC DRUG POLICY SEMINARS LRC DRUG POLICY STUDY ART AT THE CAPITOL PRUDENCE CRANDALL STATUE PROJECT PRUDENCE CRANDALL STATUE GRANT OPERATIONAL SUPPORT OF CCDC	4,442 2,530 1,600 1,849 9,628 4,252	2,500 957 100,000 57,000	4,442 2,530 1,600 1,849 9,628 4,252 3,573 957 100,000 57,000	846 300 56,258	101,807,579	4,442 2,530 1,600 1,844 9,622 4,255 2,722 95,790 744 3,750
OTHER GRANTS AND RESTRICTED ACCOUNTS LEGISLATIVE MANAGEMENT SECOND WOMEN'S CONGRESS CONFERENCE ON FAMILY AND THE WORKPLACE LEGISLATOR REUNION STUDY OF CRIMINAL JUSTICE & PUBLIC DEFENDER SYSTEM LRC DRUG POLICY SEMINARS LRC DRUG POLICY STUDY ART AT THE CAPITOL PRUDENCE CRANDALL STATUE PROJECT PRUDENCE CRANDALL STATUE GRANT OPERATIONAL SUPPORT OF CCDC OFA ESLFOA CONFERENCE	4,442 2,530 1,600 1,849 9,628 4,252 1,073	2,500 957 100,000 57,000 5,500	4,442 2,530 1,600 1,849 9,628 4,252 3,573 957 100,000 57,000	846 - 300 56,258 1,750		4,442 2,530 1,600 1,844 9,622 4,255 2,722 95,790 744 3,750
OTHER GRANTS AND RESTRICTED ACCOUNTS LEGISLATIVE MANAGEMENT SECOND WOMEN'S CONGRESS CONFERENCE ON FAMILY AND THE WORKPLACE LEGISLATOR REUNION STUDY OF CRIMINAL JUSTICE & PUBLIC DEFENDER SYSTEM LRC DRUG POLICY SEMINARS LRC DRUG POLICY STUDY ART AT THE CAPITOL PRUDENCE CRANDALL STATUE PROJECT PRUDENCE CRANDALL STATUE GRANT OPERATIONAL SUPPORT OF CCDC OFA ESLFOA CONFERENCE AGENCY TOTAL	4,442 2,530 1,600 1,849 9,628 4,252 1,073	2,500 957 100,000 57,000 5,500	4,442 2,530 1,600 1,849 9,628 4,252 3,573 957 100,000 57,000	846 - 300 56,258 1,750		4,44 2,53 1,60 1,84 9,62; 4,25; 2,72 95; 99,70 74; 3,75(132,17)
OTHER GRANTS AND RESTRICTED ACCOUNTS LEGISLATIVE MANAGEMENT SECOND WOMEN'S CONGRESS CONFERENCE ON FAMILY AND THE WORKPLACE LEGISLATOR REUNION STUDY OF CRIMINAL JUSTICE & PUBLIC DEFENDER SYSTEM LRC DRUG POLICY SEMINARS LRC DRUG POLICY STUDY ART AT THE CAPITOL PRUDENCE CRANDALL STATUE PROJECT PRUDENCE CRANDALL STATUE GRANT OPERATIONAL SUPPORT OF CCDC OFA ESLFOA CONFERENCE AGENCY TOTAL COMMISSION ON STATUS OF WOMEN AGENCY SUPPORT	4,442 2,530 1,600 1,849 9,628 4,252 1,073	2,500 957 100,000 57,000 5,500	4,442 2,530 1,600 1,849 9,628 4,252 3,573 957 100,000 57,000 5,500	846 - 300 56,258 1,750		4,44 2,53 1,60 1,84 9,62 4,25 2,72 95,70 74 3,75 132,17
OTHER GRANTS AND RESTRICTED ACCOUNTS LEGISLATIVE MANAGEMENT SECOND WOMEN'S CONGRESS CONFERENCE ON FAMILY AND THE WORKPLACE LEGISLATOR REUNION STUDY OF CRIMINAL JUSTICE & PUBLIC DEFENDER SYSTEM LRC DRUG POLICY SEMINARS LRC DRUG POLICY STUDY ART AT THE CAPITOL PRUDENCE CRANDALL STATUE PROJECT PRUDENCE CRANDALL STATUE GRANT OPERATIONAL SUPPORT OF CCDC OFA ESLFOA CONFERENCE AGENCY TOTAL COMMISSION ON STATUS OF WOMEN AGENCY SUPPORT NTO CONFERENCE (PRIVATE) THE ECONOMIC STATUS OF WOMEN	4,442 2,530 1,600 1,849 9,628 4,252 1,073 - - 25,374	2,500 957 100,000 57,000 5,500 165,957	4,442 2,530 1,600 1,849 9,628 4,252 3,573 957 100,000 57,000 5,500 191,331	846 - 300 56,258 1,750 59,154		4,442 2,536 1,600 1,844 9,621 4,255 2,722 957 99,700 744 3,750 132,177
OTHER GRANTS AND RESTRICTED ACCOUNTS LEGISLATIVE MANAGEMENT SECOND WOMEN'S CONGRESS CONFERENCE ON FAMILY AND THE WORKPLACE LEGISLATOR REUNION STUDY OF CRIMINAL JUSTICE & PUBLIC DEFENDER SYSTEM LRC DRUG POLICY SEMINARS LRC DRUG POLICY STUDY ART AT THE CAPITOL PRUDENCE CRANDALL STATUE PROJECT PRUDENCE CRANDALL STATUE GRANT OPERATIONAL SUPPORT OF CCDC OFA ESLFOA CONFERENCE AGENCY TOTAL COMMISSION ON STATUS OF WOMEN AGENCY SUPPORT INTO CONFERENCE (PRIVATE) THE ECONOMIC STATUS OF WOMEN MAKING WOMEN VISIBLE	4,442 2,530 1,600 1,849 9,628 4,252 1,073 - - - 25,374 2,200 3,342 4,968 1,115	2,500 957 100,000 57,000 5,500 165,957	4,442 2,530 1,600 1,849 9,628 4,252 3,573 957 100,000 57,000 5,500 191,331	846 - 300 56,258 1,750 59,154		4,44 2,53 1,60 1,84 9,62 4,25 2,72 95 99,700 74 3,75 132,17
OTHER GRANTS AND RESTRICTED ACCOUNTS LEGISLATIVE MANAGEMENT SECOND WOMEN'S CONGRESS CONFERENCE ON FAMILY AND THE WORKPLACE LEGISLATOR REUNION STUDY OF CRIMINAL JUSTICE & PUBLIC DEFENDER SYSTEM LRC DRUG POLICY SEMINARS LRC DRUG POLICY STUDY ART AT THE CAPITOL PRUDENCE CRANDALL STATUE PROJECT PRUDENCE CRANDALL STATUE GRANT OPERATIONAL SUPPORT OF CCDC OFA ESLFOA CONFERENCE AGENCY TOTAL COMMISSION ON STATUS OF WOMEN AGENCY SUPPORT NTO CONFERENCE (PRIVATE) THE ECONOMIC STATUS OF WOMEN MAKING WOMEN VISIBLE CONGRESSIONAL DISTRICT ADVISORY COUNCILNEW BRITAIN	4,442 2,530 1,600 1,849 9,628 4,252 1,073 	2,500 957 100,000 57,000 5,500 165,957	4,442 2,530 1,600 1,849 9,628 4,252 3,573 957 100,000 57,000 57,000 191,331	846 - 300 56,258 1,750 59,154		4,442 2,530 1,600 1,844 9,621 4,252 2,722 957 99,700 744 3,750 132,177
OTHER GRANTS AND RESTRICTED ACCOUNTS LEGISLATIVE MANAGEMENT SECOND WOMEN'S CONGRESS CONFERENCE ON FAMILY AND THE WORKPLACE LEGISLATOR REUNION STUDY OF CRIMINAL JUSTICE & PUBLIC DEFENDER SYSTEM LRC DRUG POLICY SEMINARS LRC DRUG POLICY STUDY ART AT THE CAPITOL PRUDENCE CRANDALL STATUE PROJECT PRUDENCE CRANDALL STATUE GRANT OPERATIONAL SUPPORT OF CCDC OFA ESLFOA CONFERENCE AGENCY TOTAL COMMISSION ON STATUS OF WOMEN AGENCY SUPPORT NTO CONFERENCE (PRIVATE) THE ECONOMIC STATUS OF WOMEN MAKING WOMEN VISIBLE CONGRESSIONAL DISTRICT ADVISORY COUNCIL/NEW BRITAIN BREAST CANCER & WOMEN'S HEALTH EDUCATION	4,442 2,530 1,600 1,849 9,628 4,252 1,073 25,374 2,200 3,342 4,968 1,115 26	2,500 957 100,000 57,000 5,500 165,957	4,442 2,530 1,600 1,849 9,628 4,252 3,573 957 100,000 57,000 5,500 191,331 2,200 14,557 4,968 2,085 26	12,503 - 2,085 - 26 - 60		4,442 2,534 1,600 1,844 9,621 4,252 2,722 957 99,700 744 3,756 132,172 2,200 2,056 4,961
OTHER GRANTS AND RESTRICTED ACCOUNTS LEGISLATIVE MANAGEMENT SECOND WOMEN'S CONGRESS CONFERENCE ON FAMILY AND THE WORKPLACE LEGISLATOR REUNION STUDY OF CRIMINAL JUSTICE & PUBLIC DEFENDER SYSTEM LRC DRUG POLICY SEMINARS LRC DRUG POLICY STUDY ART AT THE CAPITOL PRUDENCE CRANDALL STATUE PROJECT PRUDENCE CRANDALL STATUE GRANT OPERATIONAL SUPPORT OF CCDC OFA ESLFOA CONFERENCE AGENCY TOTAL COMMISSION ON STATUS OF WOMEN AGENCY SUPPORT NTO CONFERENCE (PRIVATE) THE ECONOMIC STATUS OF WOMEN MAKING WOMEN VISIBLE CONGRESSIONAL DISTRICT ADVISORY COUNCILNEW BRITAIN BREAST CANCER & WOMEN'S HEALTH EDUCATION WEDI (WOMEN'S ECONOMIC DEVELOPMENT INITIATIVE)	4,442 2,530 1,600 1,849 9,628 4,252 1,073 25,374 2,200 3,342 4,968 1,115 26 60 2,215	2,500 957 100,000 57,000 5,500 165,957	4,442 2,530 1,600 1,849 9,628 4,252 3,573 957 100,000 57,000 191,331 2,200 14,557 4,968 2,085 26 60	846 - 300 56,258 1,750 59,154 12,503 - 2,085 26 60 8,395		4,442 2,533 1,600 1,844 9,621 4,252 2,722 957 99,700 742 3,756 132,177 2,200 2,054
OTHER GRANTS AND RESTRICTED ACCOUNTS LEGISLATIVE MANAGEMENT SECOND WOMEN'S CONGRESS CONFERENCE ON FAMILY AND THE WORKPLACE LEGISLATOR REUNION STUDY OF CRIMINAL JUSTICE & PUBLIC DEFENDER SYSTEM LRC DRUG POLICY SEMINARS LRC DRUG POLICY STUDY ART AT THE CAPITOL PRUDENCE CRANDALL STATUE PROJECT PRUDENCE CRANDALL STATUE GRANT OPERATIONAL SUPPORT OF CCDC OFA ESLFOA CONFERENCE AGENCY TOTAL COMMISSION ON STATUS OF WOMEN AGENCY SUPPORT NTO CONFERENCE (PRIVATE) THE ECONOMIC STATUS OF WOMEN MAKING WOMEN VISIBLE CONGRESSIONAL DISTRICT ADVISORY COUNCIL/NEW BRITAIN BREAST CANCER & WOMEN'S HEALTH EDUCATION WEDI (WOMEN'S ECONOMIC DEVELOPMENT INITIATIVE) NON-TRADITIONAL EMPLOYMENT FOR WOMEN 2000-01	4,442 2,530 1,600 1,849 9,628 4,252 1,073 25,374 2,200 3,342 4,968 1,115 26	2,500 957 100,000 57,000 5,500 165,957	4,442 2,530 1,600 1,849 9,628 4,252 3,573 957 100,000 57,000 5,500 191,331 2,200 14,557 4,968 2,085 26 60 9,215	846 - 300 56,258 1,750 59,154 12,503 - 2,085 26 60 8,395 4,971		4,442 2,530 1,600 1,844 9,621 4,252 2,722 957 99,700 744 3,750 132,177
OTHER GRANTS AND RESTRICTED ACCOUNTS LEGISLATIVE MANAGEMENT SECOND WOMEN'S CONGRESS CONFERENCE ON FAMILY AND THE WORKPLACE LEGISLATOR REUNION STUDY OF CRIMINAL JUSTICE & PUBLIC DEFENDER SYSTEM LRC DRUG POLICY SEMINARS LRC DRUG POLICY STUDY ART AT THE CAPITOL PRUDENCE CRANDALL STATUE PROJECT PRUDENCE CRANDALL STATUE GRANT OPERATIONAL SUPPORT OF CCDC OFA ESLFOA CONFERENCE AGENCY TOTAL COMMISSION ON STATUS OF WOMEN AGENCY SUPPORT NTO CONFERENCE (PRIVATE) THE ECONOMIC STATUS OF WOMEN MAKING WOMEN VISIBLE CONGRESSIONAL DISTRICT ADVISORY COUNCIL/NEW BRITAIN BREAST CANCER & WOMEN'S HEALTH EDUCATION WEDI (WOMEN'S ECONOMIC DEVELOPMENT INITIATIVE) NON-TRADITIONAL EMPLOYMENT FOR WOMEN PROJECT	4,442 2,530 1,600 1,849 9,628 4,252 1,073 25,374 2,200 3,342 4,968 1,115 26 60 2,215	2,500 957 100,000 57,000 5,500 165,957	4,442 2,530 1,600 1,849 9,628 4,252 3,573 957 100,000 57,000 5,500 191,331 2,200 14,557 4,968 2,085 26 60 9,215 4,971 50,000	12,503 2,085 26 60 8,395 4,971 44,850		4,442 2,530 1,600 1,844 9,622 2,722 957 99,700 744; 3,756 132,177 2,200 2,056 4,961
OTHER GRANTS AND RESTRICTED ACCOUNTS LEGISLATIVE MANAGEMENT SECOND WOMEN'S CONGRESS CONFERENCE ON FAMILY AND THE WORKPLACE LEGISLATOR REUNION STUDY OF CRIMINAL JUSTICE & PUBLIC DEFENDER SYSTEM LRC DRUG POLICY SEMINARS LRC DRUG POLICY STUDY ART AT THE CAPITOL PRUDENCE CRANDALL STATUE PROJECT PRUDENCE CRANDALL STATUE GRANT OPERATIONAL SUPPORT OF CCDC OFA ESLFOA CONFERENCE AGENCY TOTAL COMMISSION ON STATUS OF WOMEN AGENCY SUPPORT NTO CONFERENCE (PRIVATE) THE ECONOMIC STATUS OF WOMEN MAKING WOMEN VISIBLE CONGRESSIONAL DISTRICT ADVISORY COUNCIL/NEW BRITAIN BREAST CANCER & WOMEN'S HEALTH EDUCATION WEDI (WOMEN'S ECONOMIC DEVELOPMENT INITIATIVE) NON-TRADITIONAL EMPLOYMENT FOR WOMEN 2000-01 NON-TRADITIONAL EMPLOYMENT FOR WOMEN PROJECT CRWDB PRE-APPRENTICESHIP TRAINING GRANT	4,442 2,530 1,600 1,849 9,628 4,252 1,073 25,374 2,200 3,342 4,968 1,115 26 60 2,215 4,971	2,500 957 100,000 57,000 5,500 165,957	4,442 2,530 1,600 1,849 9,628 4,252 3,573 957 100,000 5,500 191,331 2,200 14,557 4,968 2,085 26 60 9,215 4,971 50,000 36,403	12,503 -2,085 -26 -60 -8,395 -4,971 -44,850 -33,487		4,44 2,53 1,60 1,84 9,62 4,25; 2,72 95,70 74; 3,75; 132,17 2,20 2,05; 4,96;
OTHER GRANTS AND RESTRICTED ACCOUNTS LEGISLATIVE MANAGEMENT SECOND WOMEN'S CONGRESS CONFERENCE ON FAMILY AND THE WORKPLACE LEGISLATOR REUNION STUDY OF CRIMINAL JUSTICE & PUBLIC DEFENDER SYSTEM LRC DRUG POLICY SEMINARS LRC DRUG POLICY SEMINARS LRC DRUG POLICY STUDY ART AT THE CAPITOL PRUDENCE CRANDALL STATUE PROJECT PRUDENCE CRANDALL STATUE GRANT OPERATIONAL SUPPORT OF CCDC OFA ESLFOA CONFERENCE AGENCY TOTAL COMMISSION ON STATUS OF WOMEN AGENCY SUPPORT NTO CONFERENCE (PRIVATE) THE ECONOMIC STATUS OF WOMEN MAKING WOMEN VISIBLE CONGRESSIONAL DISTRICT ADVISORY COUNCIL/NEW BRITAIN BREAST CANCER & WOMEN'S HEALTH EDUCATION WEDI (WOMEN'S ECONOMIC DEVELOPMENT INITIATIVE) NON-TRADITIONAL EMPLOYMENT FOR WOMEN PROJECT	4,442 2,530 1,600 1,849 9,628 4,252 1,073 25,374 2,200 3,342 4,968 1,115 26 60 2,215	2,500 957 100,000 57,000 5,500 165,957	4,442 2,530 1,600 1,849 9,628 4,252 3,573 957 100,000 57,000 5,500 191,331 2,200 14,557 4,968 2,085 26 60 9,215 4,971 50,000	12,503 2,085 26 60 8,395 4,971 44,850		4,44 2,53 1,60 1,84 9,62 4,25; 2,72 95,70 74; 3,75; 132,17 2,20 2,05; 4,96;
OTHER GRANTS AND RESTRICTED ACCOUNTS LEGISLATIVE MANAGEMENT SECOND WOMEN'S CONGRESS CONFERENCE ON FAMILY AND THE WORKPLACE LEGISLATOR REUNION STUDY OF CRIMINAL JUSTICE & PUBLIC DEFENDER SYSTEM LRC DRUG POLICY SEMINARS LRC DRUG POLICY STUDY ART AT THE CAPITOL PRUDENCE CRANDALL STATUE PROJECT PRUDENCE CRANDALL STATUE GRANT OPERATIONAL SUPPORT OF CCDC OFA ESLFOA CONFERENCE AGENCY TOTAL COMMISSION ON STATUS OF WOMEN AGENCY SUPPORT NTO CONFERENCE (PRIVATE) THE ECONOMIC STATUS OF WOMEN MAKING WOMEN VISIBLE CONGRESSIONAL DISTRICT ADVISORY COUNCIL/NEW BRITAIN BREAST CANCER & WOMEN'S HEALTH EDUCATION WEDI (WOMEN'S ECONOMIC DEVELOPMENT INITIATIVE) NON-TRADITIONAL EMPLOYMENT FOR WOMEN PROJECT CRWDB PRE-APPRENTICESHIP TRAINING GRANT AGENCY TOTAL	4,442 2,530 1,600 1,849 9,628 4,252 1,073 25,374 2,200 3,342 4,968 1,115 26 60 2,215 4,971	2,500 957 100,000 57,000 5,500 165,957	4,442 2,530 1,600 1,849 9,628 4,252 3,573 957 100,000 5,500 191,331 2,200 14,557 4,968 2,085 26 60 9,215 4,971 50,000 36,403	12,503 -2,085 -26 -60 8,395 4,971 44,850 33,487		4,44 2,53 1,60 1,84 9,62 4,25; 2,72 95,70 74; 3,75; 132,17 2,20 2,05; 4,96;
OTHER GRANTS AND RESTRICTED ACCOUNTS LEGISLATIVE MANAGEMENT SECOND WOMEN'S CONGRESS CONFERENCE ON FAMILY AND THE WORKPLACE LEGISLATOR REUNION STUDY OF CRIMINAL JUSTICE & PUBLIC DEFENDER SYSTEM LRC DRUG POLICY SEMINARS LRC DRUG POLICY STUDY ART AT THE CAPITOL PRUDENCE CRANDALL STATUE PROJECT PRUDENCE CRANDALL STATUE GRANT OPERATIONAL SUPPORT OF CCDC OFA ESLFOA CONFERENCE AGENCY TOTAL COMMISSION ON STATUS OF WOMEN AGENCY SUPPORT NTO CONFERENCE (PRIVATE) THE ECONOMIC STATUS OF WOMEN MAKING WOMEN VISIBLE CONGRESSIONAL DISTRICT ADVISORY COUNCIL/NEW BRITAIN BREAST CANCER & WOMEN'S HEALTH EDUCATION WEDI (WOMEN'S ECONOMIC DEVELOPMENT INITIATIVE) NON-TRADITIONAL EMPLOYMENT FOR WOMEN PROJECT CRWDB PRE-APPRENTICESHIP TRAINING GRANT AGENCY TOTAL COMMISSION ON CHILDREN	4,442 2,530 1,600 1,849 9,628 4,252 1,073 25,374 2,200 3,342 4,968 1,115 26 60 2,215 4,971	2,500 957 100,000 57,000 5,500 165,957 11,215 970 - 7,000 50,000 36,403 105,588	4,442 2,530 1,600 1,849 9,628 4,252 3,573 957 100,000 57,000 5,500 191,331 2,200 14,557 4,968 2,085 26 60 9,215 4,971 50,000 36,403 124,485	12,503 -2,085 -26 -60 8,395 4,971 44,850 33,487		4,44 2,53 1,60 1,84 9,62; 4,25; 2,72 95 99,700 74; 3,75; 132,17; 2,20; 4,96; 82; 5,15; 2,91: 18,10
OTHER GRANTS AND RESTRICTED ACCOUNTS LEGISLATIVE MANAGEMENT SECOND WOMEN'S CONGRESS CONFERENCE ON FAMILY AND THE WORKPLACE LEGISLATOR REUNION STUDY OF CRIMINAL JUSTICE & PUBLIC DEFENDER SYSTEM LRC DRUG POLICY SEMINARS LRC DRUG POLICY STUDY ART AT THE CAPITOL PRUDENCE CRANDALL STATUE PROJECT PRUDENCE CRANDALL STATUE GRANT OPERATIONAL SUPPORT OF CCDC OFA ESLFOA CONFERENCE AGENCY TOTAL COMMISSION ON STATUS OF WOMEN AGENCY SUPPORT NTO CONFERENCE (PRIVATE) THE ECONOMIC STATUS OF WOMEN MAKING WOMEN VISIBLE CONGRESSIONAL DISTRICT ADVISORY COUNCIL/NEW BRITAIN BREAST CANCER & WOMEN'S HEALTH EDUCATION WEDI (WOMEN'S ECONOMIC DEVELOPMENT INITIATIVE) NON-TRADITIONAL EMPLOYMENT FOR WOMEN PROJECT CRWDB PRE-APPRENTICESHIP TRAINING GRANT AGENCY TOTAL COMMISSION ON CHILDREN PARENT LEADERSHIP INSTITUTE	4,442 2,530 1,600 1,849 9,628 4,252 1,073 	2,500 957 100,000 57,000 5,500 165,957 11,215 970 - 7,000 36,403 105,588	4,442 2,530 1,600 1,849 9,628 4,252 3,573 957 100,000 57,000 5,500 191,331 2,200 14,557 4,968 2,085 26 60 9,215 4,971 50,000 36,403 124,485	846 - 300 56,258 1,750 59,154 12,503 - 2,085 26 60 8,395 4,971 44,850 33,487 106,377		4,442 2,530 1,600 1,844 9,628 4,252 2,722 957 99,700 742 3,750 132,177 2,200 2,050 4,960 820 5,150 2,914 18,100
OTHER GRANTS AND RESTRICTED ACCOUNTS LEGISLATIVE MANAGEMENT SECOND WOMEN'S CONGRESS CONFERENCE ON FAMILY AND THE WORKPLACE LEGISLATOR REUNION STUDY OF CRIMINAL JUSTICE & PUBLIC DEFENDER SYSTEM LRC DRUG POLICY SEMINARS LRC DRUG POLICY STUDY ART AT THE CAPITOL PRUDENCE CRANDALL STATUE PROJECT PRUDENCE CRANDALL STATUE GRANT OPERATIONAL SUPPORT OF CCDC OFA ESLFOA CONFERENCE AGENCY TOTAL COMMISSION ON STATUS OF WOMEN AGENCY SUPPORT NTO CONFERENCE (PRIVATE) THE ECONOMIC STATUS OF WOMEN MAKING WOMEN VISIBLE CONGRESSIONAL DISTRICT ADVISORY COUNCIL/NEW BRITAIN BREAST CANCER & WOMEN'S HEALTH EDUCATION WEDI (WOMEN'S ECONOMIC DEVELOPMENT INITIATIVE) NON-TRADITIONAL EMPLOYMENT FOR WOMEN 2000-01 NON-TRADITIONAL EMPLOYMENT FOR WOMEN PROJECT CRWDB PRE-APPRENTICESHIP TRAINING GRANT AGENCY TOTAL COMMISSION ON CHILDREN PARENT LEADERSHIP INSTITUTE EMBEDDING PREVENTION IN STATE POLICY INITIATIVE	4,442 2,530 1,600 1,849 9,628 4,252 1,073 25,374 2,200 3,342 4,968 1,115 26 60 2,215 4,971 18,897	2,500 957 100,000 57,000 5,500 165,957 11,215 970 - 7,000 36,403 105,588	4,442 2,530 1,600 1,849 9,628 4,252 3,573 957 100,000 57,000 5,500 191,331 2,200 14,557 4,968 2,085 26 60 9,215 4,971 50,000 36,403 124,485	12,503 2,085 26 60 8,395 4,971 44,850 33,487 106,377		4,442 2,53 1,600 1,844 9,628 4,252 2,727 99,700 742 3,756 132,177 2,200 2,056 4,968 826 5,156 2,916 18,108
OTHER GRANTS AND RESTRICTED ACCOUNTS LEGISLATIVE MANAGEMENT SECOND WOMEN'S CONGRESS CONFERENCE ON FAMILY AND THE WORKPLACE LEGISLATOR REUNION STUDY OF CRIMINAL JUSTICE & PUBLIC DEFENDER SYSTEM LRC DRUG POLICY SEMINARS LRC DRUG POLICY STUDY ART AT THE CAPITOL PRUDENCE CRANDALL STATUE PROJECT PRUDENCE CRANDALL STATUE GRANT OPERATIONAL SUPPORT OF CCDC OFA ESLFOA CONFERENCE AGENCY TOTAL COMMISSION ON STATUS OF WOMEN AGENCY SUPPORT NTO CONFERENCE (PRIVATE) THE ECONOMIC STATUS OF WOMEN MAKING WOMEN VISIBLE CONGRESSIONAL DISTRICT ADVISORY COUNCIL/NEW BRITAIN BREAST CANCER & WOMEN'S HEALTH EDUCATION WEDI (WOMEN'S ECONOMIC DEVELOPMENT INITIATIVE) NON-TRADITIONAL EMPLOYMENT FOR WOMEN PROJECT CRWDB PRE-APPRENTICESHIP TRAINING GRANT AGENCY TOTAL COMMISSION ON CHILDREN PARENT LEADERSHIP INSTITUTE	4,442 2,530 1,600 1,849 9,628 4,252 1,073 	2,500 957 100,000 57,000 5,500 165,957 11,215 970 - 7,000 36,403 105,588	4,442 2,530 1,600 1,849 9,628 4,252 3,573 957 100,000 57,000 5,500 191,331 2,200 14,557 4,968 2,085 26 60 9,215 4,971 50,000 36,403 124,485	846 - 300 56,258 1,750 59,154 12,503 - 2,085 26 60 8,395 4,971 44,850 33,487 106,377		4,442 2,530 1,600 1,849 9,628 4,252 2,727 99,700 742 3,750 132,177 2,200 2,054 4,968 820 5,150 2,916 18,108
OTHER GRANTS AND RESTRICTED ACCOUNTS LEGISLATIVE MANAGEMENT SECOND WOMEN'S CONGRESS CONFERENCE ON FAMILY AND THE WORKPLACE LEGISLATOR REUNION STUDY OF CRIMINAL JUSTICE & PUBLIC DEFENDER SYSTEM LRC DRUG POLICY SEMINARS LRC DRUG POLICY STUDY ART AT THE CAPITOL PRUDENCE CRANDALL STATUE PROJECT PRUDENCE CRANDALL STATUE GRANT OPERATIONAL SUPPORT OF CCDC OFA ESLFOA CONFERENCE AGENCY TOTAL COMMISSION ON STATUS OF WOMEN AGENCY SUPPORT NTO CONFERENCE (PRIVATE) THE ECONOMIC STATUS OF WOMEN MAKING WOMEN VISIBLE CONGRESSIONAL DISTRICT ADVISORY COUNCIL/NEW BRITAIN BREAST CANCER & WOMEN'S HEALTH EDUCATION WEDI (WOMEN'S ECONOMIC DEVELOPMENT INITIATIVE) NON-TRADITIONAL EMPLOYMENT FOR WOMEN 2000-01 NON-TRADITIONAL EMPLOYMENT FOR WOMEN PROJECT CRWDB PRE-APPRENTICESHIP TRAINING GRANT AGENCY TOTAL COMMISSION ON CHILDREN PARENT LEADERSHIP INSTITUTE EMBEDDING PREVENTION IN STATE POLICY INITIATIVE	4,442 2,530 1,600 1,849 9,628 4,252 1,073 25,374 2,200 3,342 4,968 1,115 26 60 2,215 4,971 18,897	2,500 957 100,000 57,000 5,500 165,957 11,215 970 - 7,000 36,403 105,588	4,442 2,530 1,600 1,849 9,628 4,252 3,573 957 100,000 57,000 5,500 191,331 2,200 14,557 4,968 2,085 26 60 9,215 4,971 50,000 36,403 124,485	12,503 2,085 26 60 8,395 4,971 44,850 33,487 106,377		4,442 2,530 1,600 1,849 9,628 4,252 2,727 957 99,700 742 3,750 132,177 2,200 2,054 4,968 820 5,150 2,916 18,108
OTHER GRANTS AND RESTRICTED ACCOUNTS LEGISLATIVE MANAGEMENT SECOND WOMEN'S CONGRESS CONFERENCE ON FAMILY AND THE WORKPLACE LEGISLATOR REUNION STUDY OF CRIMINAL JUSTICE & PUBLIC DEFENDER SYSTEM LRC DRUG POLICY SEMINARS LRC DRUG POLICY STUDY ART AT THE CAPITOL PRUDENCE CRANDALL STATUE PROJECT PRUDENCE CRANDALL STATUE GRANT OPERATIONAL SUPPORT OF CCDC OFA ESLFOA CONFERENCE AGENCY TOTAL COMMISSION ON STATUS OF WOMEN AGENCY SUPPORT NTO CONFERENCE (PRIVATE) THE ECONOMIC STATUS OF WOMEN MAKING WOMEN VISIBLE CONGRESSIONAL DISTRICT ADVISORY COUNCIL/NEW BRITAIN BREAST CANCER & WOMEN'S HEALTH EDUCATION WEDI (WOMEN'S ECONOMIC DEVELOPMENT INITIATIVE) NON-TRADITIONAL EMPLOYMENT FOR WOMEN PROJECT CRWDB PRE-APPRENTICESHIP TRAINING GRANT AGENCY TOTAL COMMISSION ON CHILDREN PARENT LEADERSHIP INSTITUTE EMBEDDING PREVENTION IN STATE POLICY INITIATIVE AGENCY TOTAL	4,442 2,530 1,600 1,849 9,628 4,252 1,073 25,374 2,200 3,342 4,968 1,115 26 60 2,215 4,971 18,897	2,500 957 100,000 57,000 5,500 165,957 11,215 970 - 7,000 36,403 105,588	4,442 2,530 1,600 1,849 9,628 4,252 3,573 957 100,000 57,000 5,500 191,331 2,200 14,557 4,968 2,085 26 60 9,215 4,971 50,000 36,403 124,485	12,503 2,085 26 60 8,395 4,971 44,850 33,487 106,377		4,442 2,530 1,600 1,849 9,628 4,252 2,727 99,700 742 3,750 132,177 2,200 2,054 4,968 820 5,150 2,916 18,108

	CONTINUED					
•	AND INITIAL	APPROPRIATION	TOTAL	•	APPROPRI	ATIONS
	APPROPRIATIONS	ADJUSTMENTS	APPROPRIATIONS	EXPENDITURES	LAPSED	CONTINUED
ANNUAL AWARDS BANQUET	117	44,050	44,167	34,216	,	9,951
LATINO AGENDA 2001 STUDY	10,587		10,587	10,587	· -	. 5,551
LATINOS BREAKING BARRIERS		10,775	10,775	5,588		5,187
AGENCY TOTAL	11,409	54,850	66,259	50,827		15,432
STATE CAPITOL PRESERVATION AND RESTORATION COMMI	SSION				•	
STATE CAPITOL HISTORIC FLAG RESTORATION FUND	35	-	35	-	-	35
AGENCY TOTAL	35	-	35		-	. 35
				*		
AFRICAN-AMERICAN AFFAIRS COMMISSION		•				
AAAC ANNUAL CLASSIC AWARDS	5,801	6,100	11,901	10,667	-	1,234
AGENCY TOTAL	5,801	6,100	11,901	. 10,667		1,234
*						•
SECRETARY OF THE STATE						
COMMERCIAL RECORDING ADMINISTRATIVE ACCOUNT	9,244,326	4,500,000	13,744,326	6,320,124	•	7,424,202
AGENCY TOTAL	9,244,326	4,500,000	13,744,326	6,320,124	• • •	7,424,202
STATE TREASURER						
PFM ADMINISTRATION EXPENSES	5,100,120	59,371,056	64,471,176	60,511,502	-	3,959,674
SECOND INJURY	1,305,927	7,071,236	8,377,163	7,981,394	-	395,769
TREASURY RECYCLING COMMITTEE	261	-	261	-	•	261
UNCLAIMED PROPERTY ADMINISTRATIVE EXPENSES	3,485,941	3,200,170	6,686,111	3,040,243	-	3,645,868
UNEMPLOYMENT COMPENSATION SPECIAL ASSESSMENT FUND	93,127	150,000	243,127	242,718	-	409
BANK COMPENSATION ACCOUNT	620,228	2,676,869	3,297,097	2,411,505	-	885,592
STIF ADMINISTRATION EXPENSES BUILDING BENOVATIONS OF FLACTBEET	327,478	753,000	1,080,478	885,801	• •	194,677
BUILDING RENOVATIONS - 55 ELM STREET	·	32,187	32,187	,	-	32,187
SIF - STIPULATIONS AND REIMBURSEMENTS DEBT SERVICE RETIREMENT	(15,000)	17,627,878	17,612,878	17,734,603	-	(121,725)
	13,196,520	•	13,196,520	11,425,928	•	1,770,592
DEBT SERVICE RETIREMENT - SCRF COST OF ISSUANCE - GENERAL OBLIGATION BONDS 2001	7,500,000		7,500,000	-	-	7,500,000
CAPITALIZED INTEREST - GENERAL OBLIGATION BONDS 2001	•	803,187	803,187	625,010	-	178,177
COST OF ISSUANCE - GENERAL OBLIGATION BONDS 2001 SERIES G		17,052,551	17,052,551	10,032,812	-	7,019,739
CAPITALIZED INTEREST - GENERAL OBLIGATION BONDS 2001 SERIES G	,	450,000 5,931,796	450,000	164,145	-	285,855
COST OF ISSUANCE - GENERAL OBLIGATION BONDS JUNE 1999	73,859	(71,042)	5,931,796 2,817	3,995,552 2,817	-	1,936,244
COST OF ISSUANCE - GENERAL OBLIGATION BONDS UCONN 2002 A	75,057	250,000	250,000	81,995	· .	168,005
CAPITALIZED INTEREST - GENERAL OBLIGATION BONDS UCONN 2002 A		994,688	994,688	01,775	-	994,688
COST OF ISSUANCE - GENERAL OBLIGATION BONDS UCONN MARCH 2000	8,066	(8,066)	-	-	-	334,000
COST OF ISSUANCE - GENERAL OBLIGATION BONDS JUNE 2000	358,894	(3,793)	355,101	355,101	_	
COST OF ISSUANCE - GENERAL OBLIGATION BONDS 2000 SERIES C	550,461	(16,219)	534,242	534,242	_	
COST OF ISSUANCE - GENERAL OBLIGATION BONDS TAXABLE 2000 A	117,946	(30,847)	87,099	87,099		_
COST OF ISSUANCE - GENERAL OBLIGATION BONDS UCONN 2001 A	701,399	-	701,399	204,353	-	497,046
COST OF ISSUANCE - GENERAL OBLIGATION BONDS 2001 B & C	1,200,000	•	1,200,000	1,197,293		2,707
CAPITALIZED INTEREST - GENERAL OBLIGATION BONDS 01 SERIES B & C	9,623,100	=	9,623,100	9,623,100	-	-
COST OF ISSUANCE - GENERAL OBLIGATION BONDS 2002 SERIES A	-	600,000	600,000	92,481	-	507,519
CAPITALIZED INTEREST - GENERAL OBLIGATION BONDS 2002 SERIES A	-	7,167,959	7,167,959	•	-	7,167,959
COST OF ISSUANCE - GENERAL OBLIGATION BONDS 2002 B & C	•	564,106	564,106	-	-	564,106
CAPITALIZED INTEREST - GENERAL OBLIGATION BONDS 2002 B & C		4,229,676	4,229,676	•	-	4,229,676
AGENCY TOTAL	44,248,327	128,796,392	173,044,719	131,229,694	-	41,815,025
STATE COMPTROLLER						
	150 400					
PRACTICA FUNDS CMIA SETTLEMENT ACCOUNT	159,483	-	159,483	•	-	159,483
MUNICIPAL EMPLOYEES SOCIAL SECURITY ADMINISTRATION	1,402,810	66,678	1,469,488	•	-	1,469,488
AGENCY TOTAL	580,922 2,143,215	(580,922) (514,244)	1 (30 07)	•	•	
Nobilet Total	2,143,213	(314,244)	1,628,971	-	-	1,628,971
DEPARTMENT OF REVENUE SERVICES						
SAPT GRANT	27 976	•	27.07/			
NESTOA CONFERENCE	27,876 18,006	70,965	27,876 88,971	. 5,891 88,971	-	21,985
ADMINISTRATIVE EXPENSE - TAX REFUND CHECKOFF	19,124	16,033	35,157		•	16.014
AGENCY TOTAL	65,006	86,998	152,004	18,243 11 3,105	-	16,914 38,899
			.52,004	113,103	-	30,877
DIVISION OF SPECIAL REVENUE						
INDIAN GAMING REGULATION	287,968	1,438,556	1,726,524	1,618,868	_	107,656
INDIAN GAMING REGULATION - MOHEGAN TRIBE	894	1,192,977	1,193,871	1,193,871		107,030
AGENCY TOTAL	288,862	2,631,533	2,920,395	2,812,739	-	107,656
	, -	, -,	-,	-,,	=	10.,050
CONNECTICUT LOTTERY CORPORATION						
CT LOTTERY CORPORATION PAYROLL & TELEPHONE ACCOUNT	19,243	9,076,317	9,095,560	9,075,370		20,190
AGENCY TOTAL	19,243	9,076,317	9,095,560	9,075,370	_	20,190
	F- *		. ,	-,>p-,0	-	20,170
HOUSING FINANCE AUTHORITY						•
CURRENT EXPENSES	(760,783)	10,400,000	9,639,217	9,551,814		87,403
AGENCY TOTAL	(760,783)	10,400,000	9,639,217	9,551,814	•	87,403 87,403
	. , -,		,	- 1 10 1	=	07,400
OFFICE OF POLICY AND MANAGEMENT						
WATERBURY FINANCIAL PLANNING AND ASSISTANCE		912,588	912,588	710,544	· <u>-</u>	202,044
TRANSPORTATION STRATEGY BOARD	-	392,000	392,000	392,000	-	202,044
THERMAL IMAGING CAMERA UPGRADE	•	94,123	94,123	43,723		50,400
ENERGY ADVISORY BOARD CONFERENCE FEES	11,859		11,859	•	-	11,859
STADIUM CONSTRUCTION	95,431,253	219,090	95,650,343	538,796	-	95,111,547
LONG TERM CARE INSURANCE STUDY	123,343	76,151	199,494	76,566	i .	122,928
LOW-LEVEL RADIOACTIVE WASTE MANAGEMENT FUND	22,779	2,062,016	2,084,795	454,644	, 😉 ,	1,630,151
STATE AIR QUALITY IMPLEMENTATION PLAN	2,328		2,328		<u>-</u>	2,328

	CONTINUED				
	AND INITIAL	APPROPRIATION	TOTAL		APPROPRIATIONS
	APPROPRIATIONS	ADJUSTMENTS	APPROPRIATIONS	EXPENDITURES	LAPSED CONTINUED
LONG TERM CARE	79,900	(79,900)			
KEEP KIDS SAFE	53,800	24,910	78,710	40,000	38,710
HARTFORD COMMUNITY COURT SESSION	293,463	(293,443)	20	20	•
LOCAL EMERGENCY RELIEF ACCOUNT	4,644	71,913	76,557	75,023	- 1,534
DISPOSITION OF SURPLUS STATE PROPERTY	20,558	-	20,558	•	- 20,558
REGIONAL ENERGY CONFERENCE	23,500		23,500	· 21,358	- 2,142
REGIONAL ENERGY CONFERENCE - REGISTRATION	14 200	4,130	4,130	-	4,130
AMISTAD COMMEMORATIVE ACCOUNT OLYMPIC SPIRIT LICENSE PLATES	14,280	5,580	19,860		- 19,860
TOBACCO GRANT ACCOUNT	990	4,235	5,225	4,235	- 990
NGA CSIS STRATEGIC PLANNING	2,092,861 11,297	(800,000)	1,292,861	1,249,725	- 43,136
IT MARKET BASED PAY ANALYSIS	63,485	•	. 11,297 63,485	(5,113)	- 16,410
LAND USE PLANNING GRANT PROGRAM	05,405	640,000	640,000	63,485 640,000	• . •
AGENCY TOTAL	98,250,340	3,333,393	101,583,733	4,305,006	- 97,278,727
	7-,2-0,2-10	,,	101,505,155	4,505,000	- 91,216,121,
DEPARTMENT OF VETERANS AFFAIRS					
INSTITUTIONAL GENERAL WELFARE FUND	977,166		977,166	327,220	- 649,946
ACTIVITY FUND	462		462		- 1,002
AGENCY TOTAL	977,628	-	977,628	326,680	- 650,948
•				•	,
OFFICE OF WORKFORCE COMPETITIVENESS					
CONNECTICUT WOMENS EDUCATION AND LEGAL FUND	23,000	-	23,000	.23,000	
AGENCY TOTAL	23,000	-	23,000	23,000	
,					• •
DEPARTMENT OF ADMINISTRATIVE SERVICES					
LABOR MANAGEMENT - SEBAC	68,580	175,262	243,842	210,395	33,447
LABOR MANAGEMENT COMMITTEE BETTER WORKPLACE RELATIONSHIPS	1	•	1		• 1
WORKPLACE VIOLENCE PREVENTION	130	-	130	•	- 130
AGENCY TOTAL	68,711	175,262	243,973	210,395	- 33,578
DUD. DOLLAR OF INTRACTOR OF THE CONTRACT A CONTRACT OF THE CON		•			
DEPARTMENT OF INFORMATION TECHNOLOGY					
EMPLOYEE HEALTH AND FITNESS CENTER	•	2,180	2,180	999	- 1,181
AGENCY.TOTAL	-	2,180	2,180	999	1,181
DED A DEL CONTROL OF DAING LO MADRICO			•		42.5
DEPARTMENT OF PUBLIC WORKS					
ENERGY CONSERVATION PROJECTS IN STATE BUILDINGS	•	5,000,000	5,000,000		- 5,000,000
ROOF REPAIRS	19,054		19,054	. 16,628	2,426
JOHNSON - HORSFALL LABORATORY ADDITION/RENOVATION	•	109,000	109,000		109,000
CONNECTICUT:LOTTERY HEADQUARTERS RELOCATION PROJECT PLANS AND SPECIFICATIONS FEE ACCOUNT	4 226	3,000	3,000	3,000	
DPW PROJECTS FINANCED BY VETERANS AFFAIRS	4,776 39,320	7,500	4,776	· 3,236	1,540
REPAIRS TO THE WOLFF-ZACKIN NATATORIUM - UCONN	39,320	1,412,000	46,820 1,412,000	18,200	- 28,620
MASTER PLAN -MERGER OF THAMES VTC AND MOHEGAN CC	200,000	1,412,000	200,000		- 1,412,000 - 200,000
DESIGN/CONSTRUCTION OF IMPROVEMENTS TO FLEET GARAGES	32,414	41,000	73,414	49,703	200,000
DESIGN/CONSTRUCT DAY CARE CENTER - NORWICH HOSPITAL	1,950	,	1,950	40,703	1,950
AGENCY FUNDED CAPITAL PROJECTS ADMINISTERED BY PUBLIC WORKS	331,134	634,270	965,404	. 477,772	487,632
PROJECTS - VARIOUS DEP FACILITIES	421,374	86,245	507,619	380,583	
CONNECTICUT STATE UNIVERSITY PROJECT FINANCED FROM CHEFA	63,521	882,116	945,637	816,033	- 129,604
SPECIAL REVENUE OFFICE SPACE BUILD-OUT RUSSELL RD, NEWINGTON	14,381	•	14,381	_	- 14,381
CAPITAL PROJECTS FUNDED BY SCSU	25,820	20,000	45,820	30,925	- 14,895
CAPITAL PROJECTS FUNDED BY WCSU	27,346	•	27,346	-	- 27,346
PRIVATE CONTRIBUTIONS FOR THE BENEFIT OF STATE PARKS	545,457		545,457	536,068	9,389
CAPITOL PROJECTS FUNDED BY ECSU	1,027,362	364,451	1,391,813	1,287,883	- 103,930
CAPITAL PROJECTS FUNDED BY CCSU CENTRAL OFFICE	18,025	11,000	29,025		29,025
IMPROVEMENTS TO ARUTE ATHLETIC FIELDS, PHASE II	35,176	26.260	35,176	22,869	- 12,307
CAPITAL PROJECTS FUNDED BY COMMUNITY-TECHNICAL COLLEGES CAPITAL PROJECTS FUNDED BY TUNXIS CTC OPERATING FUND	17,300 6,620	25,250 12,000	42,550	42,550	14 200
CAPITAL PROJECTS FUNDED BY NORWALK CTC OPERATING FUND	23,993	12,000	18,620 23,993	4,340 19,340	14,280
CAPITAL PROJECTS FUNDED BY HOUSATONIC COMMUNITY COLLEGE	215,139	65,000	280,139	222,240	- 4,653 - 57,899
DESIGN/CONSTRUCTION OF FACILITIES FOR DAS	1,880,108	(1,880,108)	200,139	222,240	- 57,899
SCHOOL CONSTRUCTION - ADDITIONS AND RENOVATIONS		19,781,500	19,781,500	2,548,597	17,232,903
RENOVATION OF OFFICES FOR THE OEM AT THE STATE ARMORY	169,692	69,857	239,549	50,088	189,461
AGENCY TOTAL	5,119,962	26,644,081	31,764,043	6,530,055	- 25,233,988
			, ,	.,,	
ATTORNEY GENERAL					
LOW-LEVEL RADIOACTIVE WASTE MANAGEMENT FACILITY	567	125,000	125,567	125,567	
TOBACCO ENFORCEMENT FUND GRANT		25,000	25,000	5,839	19,161
CLIENT AGENCY COSTS	499,417		499,417	(687,160)	1,186,577
LEGAL ASSISTANCE - OBRA 87	-	67,096	67,096	67,096	
SECOND INJURY	18,620	70,000	88,620	65,775	- 22,845
CONSUMER PROTECTION CASE ACCOUNT	350,298	590,633	940,931	458,620	482,311
AGENCY TOTAL	868,902	877,729	1,746,631	35,737	- 1,710,894
DIVICION OF OBTAIN A PROPEOR					
DIVISION OF CRIMINAL JUSTICE					,
WORKERS COMPENSATION FRAUD UNIT		428,460	428,460	428,460	
STATEWIDE DRUG PROSECUTION UNIT	20,845	489,633	510,478	486,774	23,704
STOP VIOLENCE AGAINST WOMEN	13,087	128,850	141,937	92,080	- 49,857
DRUG SESSION EXPANSION BEGIONALIZED INERACTION ADDIDICATION	2,185 5,056	(1)	2,184	2,184	
REGIONALIZED INFRACTION ADJUDICATION NUISANCE ABATEMENT PILOT PROGRAM	5,056 . 1,056	(2) 27,097	5,054 28,153	5,054	
HARTFORD CAREER CRIMINAL PROSECUTION	4,052	38,249	28,153 42,301	26,637 40,641	- 1,516 - 1,660
JUVENILE PROSECUTION ENHANCEMENT	13,520	35,760	49,280	40,641 47,952	- 1,000 - 1,328
NUISANCE ABATEMENT EXPANSION	2,702	35,383	38,085	47,952 33,949	- 1,328 - 4,136
		,505	50,005	,,,,,,	4,130

	CONTINUED				
	AND INITIAL	APPROPRIATION ADJUSTMENTS	TOTAL APPROPRIATIONS	EVBENDITUBES	APPROPRIATIONS
	APPROPRIATIONS			EXPENDITURES	LAPSED CONTINUED
REGIONALIZED INFRACTION PROGRAM EXPANSION ELDER ABUSE UNIT	4,105 3,374	20,372 32,499	24,477 35,873	20,169 34,496	4,308
RIAPP NEW LONDON	4,755	18,750	23,505	20,055	- 1,377 - 3,450
DRUG ASSETS FORFEITURE REVOLVING ACCOUNT	273,727	171,608	445,335	122,542	- 322,793
MEDICAID FRAUD RECOVERIES	5,550		5,550	5,550	-
SEIZED ASSETS TO SUPPORT UNDERCOVER OPERATIONS AGENCY TOTAL	339 354,353	7,026	7,365	(120)	- 7,485
NODICE TOTAL	334,333	1,433,684	1,788,037	1,366,423	- 421,614
DEPARTMENT OF PUBLIC SAFETY					
NEIGHBORHOOD QUALITY OF LIFE TASK FORCE - LOCAL	-	15,500	15,500	13,357	- 2,143
URBAN SEARCH AND RESCUE COMMUNICATION PROGRAM - STATE COMMUNITY POLICING PROGRAM	-	61,985	61,985	61,805	- 180
DRUG ENFORCEMENT PROGRAM	650,069	18,539 567,543	18,539 1,217,612	5,478 848,687	- 13,061 - 368,925
MISCELLANEOUS GRANTS	49,673	18,445	68,118	13,975	- 54,143
LOCAL OFFICER INCENTIVE PROGRAM - LOCAL	375	104,000	104,375	101,875	- 2,500
COMPUTER CRIME INVESTIGATIVE TASK FORCE - LOCAL AIRPORT SECURITY OFFICERS	8,967	13,850	22,817	15,597	- 7,220
VIOLENT CRIME FUGITIVE TASK FORCE - STATE	544 1	(1)	544	•	- 544
COMPUTER CRIME INVESTIGATIVE TASK FORCE - STATE	11,990	58,472	70,462	40,471	29,991
VARIOUS AGENCY ADMINISTERED PROJECTS - VARIOUS LOCATIONS	36	25,000	25,036	23,872	- 1,164
INDIAN GAMING ENFORCEMENT INDIAN GAMING ENFORCEMENT - MOHEGAN TRIBE	55,566	2,380,754	2,436,320	2,410,892	- 25,428
NIBRS IMPLEMENTATION - VAW2007	3,577 4,808	2,269,170 13,750	2,272,747 18,558	2,239,949 16,023	- 32,798
LAW ENFORCEMENT TASK FORCE IMPROVE QUALITY OF LIFE	16,030	2,750	18,780	18,779	2,535 - 1
LIVESCAN CONNECTIVITY EXPANSION	18		. 18	•	- 18
FIREARMS TRAFFICKING PROJECT - LOCAL FIREARMS TRAFFICKING PROJECT - STATE	-	1,500	1,500	-	- 1,500
DRUG ASSETS FORFEITURE REVOLVING ACCOUNT	1,222,241	10,455 1,201,260	10,455 2,423,501	6,411 1,105,116	- 4,044
COOPERATIVE/COMMUNITY POLICING PROGRAM	13,988	1,201,200	13,988	13,519	- 1,318,385 - 469
ENHANCED 9-1-1 TELECOMMUNICATIONS FUND	11,128,127	10,323,136	21,451,263	7,673,930	- 13,777,333
COLLECT SYSTEM "EXPLORER" TROOPS	2,185,854	570,710	2,756,564	713,697	- 2,042,867
APPLICANT FINGERPRINT CARD SUBMISSION	4,041 471,356	3,409 1,392,330	7,450 1,863,686	188 1,476,898	- 7,262
PISTOL PERMITS - ELIGIBILITY CERTIFICATES	165	33	198	1,470,656	- 386,788 - 198
BUILDING PERMIT APPLICATIONS - EDUCATION FEES	570,918	804,010	1,374,928	787,203	- 587,725
PISTOL PERMITS - PHOTOGRAPHIC COSTS COURT REIMBURSEMENTS	401,616 137,393	246,580	648,196	145,319	- 502,877
AGENCY TOTAL	16,937,353	126,019 20,229,199	263,412 37,166,552	25,793 17 ,758,834	- 237,619 - 19,407,718
	, ,	,,		17,700,054	17,407,718
POLICE OFFICER STANDARDS AND TRAINING COUNCIL					
RECEIPTS FOR SPECIAL PURPOSES DRUG ENFORCEMENT TRAINING	1,295 2,988	84	1,379		- 1,379
AGENCY TOTAL	4,283	39,803 39,887	42,791 44,170	42,293 42,293	- 498 - 1,877
	,	,		42,230	1,0//
MILITARY DEPARTMENT					•
NUCLEAR SAFETY EMERGENCY GRANTS DISTANCE LEARNING NETWORK	213	-	213		- 213
NUCLEAR SAFETY EMERGENCY PREPAREDNESS	10,211 6,820	650 222	10,861 7,042	6,150	- 4,711
NUCLEAR EMERGENCY SAFETY FUND	1,470,057	2,335,998	3,806,055	1,313,665	- 7,042 - 2,492,390
AGENCY TOTAL	1,487,301	2,336,870	3,824,171	1,319,815	- 2,504,356
COMMISSION ON FIRE PREVENTION AND CONTROL					et e
FIRE SCHOOL TRAINING AND EDUCATIONAL EXTENSION	466,903	715,580	1,182,483	733,798	
FIRE SCHOOL AUXILIARY SERVICES	160,359	329,590	489,949	242,636	- 448,685 - 247,313
AGENCY TOTAL	627,262	1,045,170	1,672,432	976,434	- 695,998
DEPARTMENT OF MOTOR VEHICLES					
PRE-PLACEMENT PHYSICAL EXAMINATIONS		5,000	5,000	5,000	
NORWICH - HVAC AND ROOF REPAIRS		37,095	37,095	24,740	- 12,355
AGENCY TOTAL	-	42,095	42,095	29,740	- 12,355
DEPARTMENT OF BANKING					
INVESTOR EDUCATION FUND	110,989		110,989	106	
AGENCY TOTAL	110,989	-	110,989	195 195	- 110,794 - 110,794
DED A DEMENTE OF VACANDA NOD			,		110,774
DEPARTMENT OF INSURANCE		•			
INSURANCE DEPARTMENT EDUCATION ACCOUNT CONFERENCES AND SEMINARS	152,000	10.210	152,000		- 152,000
AGENCY TOTAL	152,000	10,218 10,218	10,218 162,218	10,218 10,218	153 000
	,	,	102,210	10,210	: 152,000
DEPARTMENT OF PUBLIC UTILITY CONTROL					•
NATURAL GAS INDUSTRY SEMINAR AGENCY TOTAL	1,195	•	1,195	-	- 1,195
	1,195	-	1,195	-	- 1,195
DEPARTMENT OF CONSUMER PROTECTION			•		
BEDDING AND FILLING MATERIAL	26,723	63,950	90,673	7,197	- 83,476
PUBLIC CHARITIES SETTLEMENTS NEW AUTOMOBILE WARRANTIES ACCOUNT	19,000	· · · · ·	19,000	•	- 19,000
DCP ELECTRONIC COMMERCE PROJECT	80,452	365,574	365,574	233,532	- 132,042
VAPOR RECOVERY PROGRAM - STAGE 2	81,606	125,000	80,452 206,606	6,447 258,276	- 74,005
INDIAN GAMING REGULATION	116,763	848,240	965,003	689,107	- (51,670) - 275,896
MOHEGAN CASINO LIQUOR REGULATION CONSUMER PROTECTION SETTLEMENTS	179,600	356,298	535,898	312,543	- 223,355
STABLE ROLL OF SELLIDENIENTS	185,026	283,000	468,026	135,133	- 332,893
	38				

	CONTINUED					
	AND INITIAL	APPROPRIATION ADJUSTMENTS	TOTAL		APPROPRI	
REGULATION OF RETURNED PRESCRIPTION PRODUCTS	APPROPRIATIONS	ADJUSTMENTS	APPROPRIATIONS			CONTINUED
CONSUMER PROTECTION ENFORCEMENT ACCOUNT	10,000 691,865	315,404	10,000 1,007,269	- 5,635 74,854	4,365	
HOME IMPROVEMENT ENFORCEMENT	1,258,449	622,870	1,881,319	537,213	-	932,415 1,344,106
AGENCY TOTAL	2,649,484	2,980,336	5,629,820	2,259,937	4,365	3,365,518
DEPARTMENT OF LABOR	•					
FOOD STAMP EMPLOYMENT AND TRAINING PROGRAM FSE&T		379,923	379,923	379,923		
CONFERENCES, SEMINARS AND SYMPOSIUMS	. 1,376	7,758	9,134	8,407	•	727
AT-RISK AND OUT-OF-SCHOOL YOUTH PROGRAMS	15,762	974,143	989,905	975,404		14,501
WORKPLACE DEVELOPMENT TRAINING PROGRAM WORKFORCE TRAINING	40,822	(3,600) 769,464	(3,600) 810,286	(3,600)	· . •	
OWC RESEARCH PROJECT	3,800	94,608	98,408	659,056 98,408	<u>.</u>	151,230
WORKFORCE INVESTMENT ACT BUSINESS SYSTEM	•	(14,845)	(14,845)	(14,845)		
OWC STAFF DEVELOPMENT PROJECTS FOOD STAMP TRAINING EXPENSES	20,940	224,722	245,662	205,662		40,000
WAGE & WORKPLACE STANDARDS - CIVIL PENALTY FUND	427,258	130,800 622,457	130,800 1,049,715	125,704 . 570,753	5,096	478,962
AGENCY TOTAL	509,958	3,185,430	3,695,388	3,904,872	5,096	685,420
EMPLOYMENT SECURITY DIVISION			• •	•	٠	
UNEMPLOYMENT LOAN INTEREST ASSESSMENT	7,132	2,883	10,015		•	
CONFERENCES, SEMINARS AND SYMPOSIUMS	17,413	2,863	17,413	3,345		10,015 14,068
. AGENCY TOTAL	24,545	2,883	27,428	3,345	-	24,083
PROTECTION AND ADVOCACY FOR PERSONS WITH I	NEARII ITIES					
DISPUTE RESOLUTION PROJECT	SADILITIES 500	<u>-</u>	500			. 500
KOLODNEY BEQUEATH FUNDS	19,526	-	19,526	6,500		13,026
AGENCY TOTAL	20,026	-	20,026	6,500	· .	13,526
OFFICE OF THE CHILD ADVOCATE				• .		
CHILD ADVOCATE DONATIONS ANCILLARY FUND	400	-	400			400
AGENCY TOTAL	400	-	400	•		. 400
WORKER'S COMPENSATION COMMISSION						., .
OCCUPATIONAL DISEASE SURVEILLANCE PROGRAM		99,796	99,796	99,796		* **
WORKERS' COMPENSATION SEMINARS	32,394	97,770	130,164	95,300		34,864
AGENCY TOTAL	32,394	197,566	229,960	195,096	. • • •	34,864
DEPARTMENT OF AGRICULTURE	•					
AGRICULTURE EXPOSITION	2,594	19,292	21,886	50	· .	21,836
WATER QUALITY TESTING - LABORATORY	65,338	•	65,338	•		65,338
NUCLEAR EMERGENCY FUNDING EXPORT COMMODITY PROGRAM SUPPORT	709	-	709	100		609
MAINTENANCE REPAIR AND IMPROVEMENT ACCOUNT	1,964	16,642	1,964 16,642	209 35	•	. 1,755 16,607
WEST NILE VIRUS RESPONSE PLAN	-	2,500	2,500	2,143		- 357
ANIMAL POPULATION CONTROL ACCOUNT	429,614	302,843	732,457	307,309	•	425,148
CONNECTICUT CREATIVE STORE CONNECTICUT SEAFOOD ADVISORY COUNCIL	7,888	38,311 2,900	46,199 2,900	36,850	•	9,349 2,900
AGENCY TOTAL	508,107	382,488	890,595	346,696	• •	543,899
CONNECTICUT AGRICULTURAL EXPERIMENT STATI	ON		•	· ·		•
STUDY OF AERIAL PESTICIDE SPRAYING		100,000	100,000	71,975	_	28,025
EXTERIOR PAINTING - VALLEY LABORATORY	•	13,345	13,345	13,345 "	• •	
LYME DISEASE RESEARCH CONTROL OF TICKS	-	36,978	36,978	1,506		35,472
CONTROL OF TICKS RESEARCH IN PLANT SCIENCE	316,210	15,000 216,515	15,000 532,725	226,105		15,000 306,620
ADMINISTRATION OF GRANTS	382,645	14,265	396,910	(55,377)		452,287
AGENCY TOTAL	698,855	396,103	1,094,958	257,554	- '	837,404
DEPARTMENT OF ENVIRONMENTAL PROTECTION						
DONATIONS TALCOTT PARK	7,880	•	7,880	7,275		605
SHAD STUDY - CONNECTICUT RIVER	2,500	•	2,500	2,259	• .	241
PROJECT WILD ACTION GRANT MISCELLANEOUS GRANTS	40,828 470,478	(76,288)	40,828 394,190	39,429 23,798	•	1,399
CONFERENCES & MEETINGS	60,998	1,910	62,908	(47,913)		370,392 110,821
LOW LEVEL RADIOACTIVE WASTE MANAGEMENT	•	319,100	319,100	306,327		12,773
NUCLEAR SAFETY PROGRAM	244,648	520,816	765,464	548,175		217,289
RECREATION & NATURAL HERITAGE PROGRAM DIGITAL MAP GENERATION	780,977 6,492	4,500	785,477 6,492	4,733. 1,379	-	780,744 5,113
TOPSMEAD OPERATIONS	3,495	36,555	40,050	33,332	<u>-</u>	6,718
STUDY ENDANGERED PLANTS AND ANIMALS	952	-	952	•	-	952
JOINT ENFORCEMENT AGREEMENT MISCELLANEOUS GRANTS	314,542	200,000 97,520	200,000 412,062	71 866	·	200,000
RESTORE GILLETTE CASTLE PAINTINGS	3,500	7 1,320 -	3,500	71,866	. •	340,196. 3,500
NUCLEAR SAFETY EMERGENCY PREPAREDNESS	53,063	•	53,063	28,888	-	24,175
KELLOGG CONSERVATION PROGRAM	104,991	402,424	507,415	460,006		47,409
FLOOD DISASTER AID OSBORNE CENTER DONATIONS	3,751 36,709	17,840	3,751 54,549	3,751 29,768	•.	- 24,781
QUALITY AND ENVIRONMENTAL STANDARDS	203	17,040	203	29,768	•	44,/81
NATURAL DIVERSITY BASE INVENTORIES	32,468	1,200	33,668	11,204	· · ·	22,464
ENVIRONMENTAL EDUCATION ACTIVITIES WHITE SANCTUARY PROGRAM	63,500 2,527	101,980	165,480 76,452	38,680	. •	126,800
BIOMASS ENERGY PROJECT	1,735	73,925	76,452 1,735	73,439 1,735		3,013
ENVIRONMENTAL HEALTH ASSESSMENT	•	144,854	144,854	85,343		59,511

	CONTINUED			·		
	AND INITIAL	APPROPRIATION	TOTAL		APPROPR	
	APPROPRIATIONS	ADJUSTMENTS	APPROPRIATIONS	EXPENDITURES	LAPSED	CONTINUED
HARKNESS MEMORIAL STATE PARK	59,855	28,998	88,853	18,609		70,244
DEER PROGRAM NON-HARVESTED WILDLIFE	9,169		9,169	•	-	9,169
LARKIN BRIDLE TRAIL	13,539 5,275	893 15,690	14,432 20,965	995	. •	13,437
MONITORING OF EMISSIONS	· 248,321	13,090	248,321	15,274	•	5,691 248,321
EAGLE WATCH	153		153			153
ENVIRONMENTAL CONSERVATION EDUCATION PROGRAM	50,202	26,460	76,662	48,268		28,394
WETLANDS RESTORATION, PROJECTION & ASSOCIATED EXPENSES	66,564	25,417	91,981	16,494		75,487
WILD & SCENIC INSTREAM FLOW STUDY	3,111		3,111	3,111		
ENVIRONMENTAL SETTLEMENTS CONTRIBUTIONS FOR PARKS & FORESTS	4,722,520	2,639,056	7,361,576	394,032	.	6,967,544
SOIL CONSERVATION EQUIPMENT	282 71,858	•	282 71,858	•	· . · ·	282
FOREST FIRE FIGHTING EQUIPMENT	29,000	27,260	56,260	26,360	•	71,858
GEOLOGICAL AND NATURAL HISTORY SALES AND PUBLICATIONS	52,721	215,236	267,957	196,004	· · · · · · · ·	71,953
RECREATION AND NATURAL HERITAGE STEWARDSHIP ACCOUNT	886,771	(19,075)	867,696	(3,132)		870,828
CLEAN AIR ACT ACCOUNT	2,967,922	5,965,910	8,933,832	3,347,598	, - "	5,586,234
LONG ISLAND SOUND DONATIONS ENDANGERED SPECIES/NATURAL AREA PRESERVES/WATCHABLE WILDLIFE	19,731	1,500	21,231	•	•	21,231
STATIONARY AIR EMISSIONS MONITORING	178,646 12,446,209	70,030 5,787,733	248,676 18,233,942	35,967 3,648,259		212,709
CONSERVATION TRUSTS	635	33,000	33,635	32,436		14,585,683 1,199
EMERGENCY SPILL RESPONSE ACCOUNT	5,777,936	(5,777,936)	-	52,450		1,1,22
AGENCY TOTAL	29,846,657	10,886,508	40,733,165	9,503,952		31,229,213
COUNCIL ON ENVIRONMENTAL OHALITY			4			
COUNCIL ON ENVIRONMENTAL QUALITY MISCELLANICOUS CONTRIBUTIONS		=-			•	
MISCELLANEOUS CONTRIBUTIONS AGENCY TOTAL	-	785	785	785	•	•
AGENCI TOTAL	•	785	785	785	•	-
CONNECTICUT HISTORICAL COMMISSION						
MISCELLANEOUS GRANTS	151,291	(19,298)	131,993			131,993
NATIONAL REGISTER INVENTORY FUND	1,500	•	1,500			1,500
PLAQUE SALES	1,861	3,429	5,290	-	-	5,290
SCULPTURE SURVEY POCHAMBEAU PROJECT	1,319		1,319	225	-	1,094
ROCHAMBEAU PROJECT QUINEBAUG-SHETUCKET SURVEYS	5,100	12,000	17,100	-	-	17,100
QUINEBAUG-SHETUCKET HERITAGE GRANT	•	30,000 4,238	30,000 4,238	28,171		1,829 4,238
FREEDOM TRAIL		40,000	40,000	29,262	1	10,738
HISTORICAL RESOURCE INVENTORY		30,000	30,000	28,712		1,288
DONATIONS	2,659	-	2,659	•	· -	2,659
WHITFIELD MUSEUM LANDSCAPE IMPROVEMENTS MUSEUM ENHANCEMENT FUND		20,000	20,000		•	20,000
AGENCY TOTAL	37,965 201,695	86,862 207,231	124,827 408,92 6	77,652	•	47,175
	201,073	207,231	408,926	164,022	•	244,904
DEPARTMENT OF ECONOMIC AND COMMUNITY DEVELOPMEN	NT .					-
BRIDGEPORT DOWNTOWN DEVELOPMENT PLAN-	-	250,000	250,000	:	-	250,000
EASTERN STATES EXPOSITION	41,870	169,676	211,546	160,920	-	50,626
CENTER FOR MANUFACTURING NETWORKS AT CCSU NAUGATUCK VALLEY ADMINISTRATION	15,746		15,746		· . •	15,746
NAUGATUCK VALLEY LOANS	5,332 2,033,523	175,000 117,281	180,332 2,150,804	95,018	-	85,314
SOLID WASTE RECYCLING	12,926	117,201	12,926	375,000 1,910	-	1,775,804 11,016
COMPETITIVENESS STRATEGIC PLANNING FOR THE STATE OF CT	596		596	-		596
HAZARDOUS WASTE SITE CLEAN UP	196,152	-	196,152			196,152
INTERNATIONAL TRADE ACCOUNT TOURISM COURIES SCHOOL ARSHIP	13,272	600	13,872	10,000	-	3,872
TOURISM COUNCIL'S SCHOLARSHIP LONG ISLAND SOUND LOBSTER FISHERY	720 427	43,119	43,119		•	43,119
DRY CLEANING ESTABLISHMENT REMEDIATION ACCOUNT	739,637 2,747,717	905,669	739,637 3,653,386	463,483 522,127	. •	276,154
JOB INCENTIVE ACCOUNT	228,844	4,943	233,787	207,000	•	3,131,259 26,787
TOURISM ACCOUNT	1,951,762	5,239,912	7,191,674	5,552,840	_	1,638,834
PUBLICIZE FREEDOM TRAIL	•	60,000	60,000	50,000		10,000
MRD ESCROW ACCOUNT MRS ESCROW ACCOUNT	2,387,363	73,922	2,461,285	309,434	-	2,151,851
DRY CLEANING ESTABLISHMENT REMEDIATION ACCOUNT - ADMIN.	14,388	406	14,794	3,905	-	10,889
CONNECTICUT FILM VIDEO & MEDIA OFFICE	481,553 300	137,385 403,010	618,938 403,310	28,178 331,998	•	590,760
AGENCY TOTAL	10,870,981	7,580,923	18,451,904	8,111,813	-	71,312 10,340,091
CONSTRUCTION DEVELOPMENT OF THE PROPERTY OF TH	. , -		,,	-,,010	-	. 0,070,071
CONNECTICUT DEVELOPMENT AUTHORITY						•
INDUSTRIAL ASSISTANCE AGENCY TOTAL	27,067	3,620,000	3,647,067	3,370,989	•	276,078
AGENCITOTAL	27,067	3,620,000	3,647,067	3,370,989	-	276,078
DEPARTMENT OF PUBLIC HEALTH						
TB CARE CONTRIBUTIONS	â	5,000	5,000			
DNA SEQUENCING-BASED RESEARCH	-	47,500	47,500	5,346	-	5,000 42,154
INFANT NUTRITION INITIATIVE	•	100,000	100,000	12,500		87,500
HEPATITIS C PROGRAM	•	5,000	5,000	•		5,000
SMOKING CESSATION PROVIDER WORKSHOP MULTICULTURAL SUMMIT	-	200	200	-	•	200
SMOKING CESSATION	•	10,000	10,000	•	•	10,000
SMOKING COUNTERMARKETING	•	400,000 350,000	400,000 350,000	•		400,000
CONNECTICUT FOLIC ACID COUNCIL		7,500	7,500	•	•	350,000 7,500
COMPUTER TRAINING FOR PI UNION MEMBERS	5,552	.,223	5,552	· .	; · •	7,500 5,552
QUALITY OF WORK LIFE	6,433	•	6,433	6,433		.,,,,,,,
CULTURAL DIVERSITY & ORAL HEALTH CARE ACCESS PROGRAM PANDEMIC INFLUENZA: A PLANNING GUIDE	9,422	-	9,422	•	•_	9,422
DAY CARE LICENSING .	70 700	8,621	8,621	819		7,802
EMERGENCY MEDICAL TECHNICIAN PROGRAM	28,799 6,583	611,755 59,449	640,554 66,032	606,133 58,791		34,421
			50,032	20,771		

	CONTINUED .					
	AND INITIAL	APPROPRIATION.	TOTAL		APPROPRI/	ATIONS
	APPROPRIATIONS	ADJUSTMENTS	APPROPRIATIONS	EXPENDITURES	LAPSED (CONTINUED
CHRONIC DISEASE EPIDEMIOLOGIST	4,643	49,139	53,782	45,970		7,812
ENVIRONMENTAL TESTING FOR THE UNIVERSITY OF CONNECTICUT	. 27	5,000	5,027	5,027	•	
WOMAN'S HEALTH SUMMIT	13,349	42,875	56,224	54,131		2,093
ENVIRONMENTAL ENHANCEMENT ON CT'S FOODBORNE OUTBREAK	64,609	85,188	149,797	88,664	• •	- 61,133
ASTHMA SUMMIT TOBACCO PREVENTION AND CONTROL	4,069	5,141	9,210	9,210	· ·	-
PATERNITY REGISTRY	257,926	•	257,926	234,910	•	23,016
RAPE CRISIS SERVICES	54,702	142 167	. 54,702	54,702	-	•
BREAST CANCER - INCOME TAX CONTRIBUTION	101,348 294,000	143,157 94,029	244,505 388,029	199,999	•	44,506
OSTEOPOROSIS AWARENESS AND EDUCATION	2,577	94,029	2,577	119,244 . 232	-	268,785
INDOOR AIR PROGRAM ANNUAL MEETING	376		376	. 232	-	2,345
ENHANCED 911 TELECOMMUNICATIONS FUND	125,000	375,000	500,000	3,205	•	376 496,795
EARLY CHILDHOOD ORAL HEALTH TRAINING	22,000		22,000	10,000		12,000
ORAL HEALTH PROMOTION & DISEASE PREVENTION	23,500	23,500	47,000	40,000	_	7,000
BREAST AND CERVICAL CANCER TREATMENT SERVICES	384,082	•	384,082	384,082		,,,,,,
NEW ENGLAND EPIDEMIOLOGIST CONFERENCE	11,771	•	11,771			11,771
OCCUPATIONAL HEALTH CLINICS	7,182	65,060	72,242	63,989		8,253
AIDS RESEARCH EDUCATION FUND	172,791	52,783	225,574	54,000		171,574
RISK ASSESSMENT - OCCUPATIONAL/ENVIRONMENTAL EXPOSURE	11,059	-	11,059	11,059	- '	
ADULT BLOOD LEAD EPIDEMIOLOGY AND SURVEILLANCE PROGRAM	•	12,400	12,400	9,755	-	2,645
AGENCY TOTAL	1,611,800	2,558,297	4,170,097	2,078,201	•	2,091,896
OFFICE OF TIP AT THE CARE A COROG						•
OFFICE OF HEALTH CARE ACCESS				-		
HEALTHCARE INITIATIVE FOR EXPANSION, VALUE & EFFICIENCY	(10,971)	164,463	153,492	149,049	• '	4,443
CONNECTICUT'S ACUTE CARE HOSPITALS - SERVICE TRENDS STUDY AGENCY TOTAL	328		328	•	•	328
AGENCY TOTAL	(10,643)	164,463	153,820	149,049	-	4,771
DEPARTMENT OF MENTAL RETARDATION						
SOUTHBURY TRAINING SCHOOL			•			
			700			·
EMPLOYEE ASSISTANCE PROGRAM - QUALITY OF WORKLIFE VARIOUS SOUTHBURY TRAINING SCHOOL CAPITAL PROJECTS	798	•	798	798	`` .	
SPECIAL TRAINING FOR THE DEAF & BLIND	54,400 710	35,000	54,400	45,000	.•	9,400
OFFICE OF MENTAL RETARDATION	710	35,000	35,710	33,374	•	2,336
QUALITY OF WORK LIFE	62,036		62,036	2 240		50.404
EMPLOYEE ASSISTANCE PROGRAM - QUALITY OF WORKLIFE	137,888	77,259	215,147	2,340 92,952		59,696
1199 EDUCATION & TRAINING TECHNOLOGY GRANT	11,471	,	11,471	72,732		122,195 11,471
PCMR TEAM CT	3,000		3,000	2,314	•	686
DEVELOPMENTAL DISABILITIES CONFERENCES	7,215		7,215	2,514		7,215
SELF-DETERMINATIONS CONFERENCE	8,675	8,915	17,590	17,407		183
DONATIONS - ARTWORK EXHIBITION	1,000	•	1,000	1,000	٠ ـ	
GOVERNOR'S CAREER INTERNSHIP PROGRAM	•	50,000	50,000	25,750	· •	24,250
PRE-PLACEMENT PHYSICALS AND JOB DESCRIPTION REWRITES	142	20,000	20,142	20,142		
DONATIONS	2,025	200	2,225	200		2,025
SELF-DETERMINATION - PERSONS WITH DEVELOPMENTAL DISABILITIES	8,541	-	8,541	2,056	*	6,485
MARCH OF DIMES GRANT FOR BIRTH TO THREE SYSTEM	1,728	5,190	6,918	6,918		· · · -
FAMILY DEVELOPMENT TRAINING & CREDENTIALING	1,650	1,750	3,400	543		2,857
DMR - NORTH CENTRAL REGION						
SUPPLEMENTAL TRAINING PROGRAMS EMPLOYEE ASSISTANCE PROGRAM - QUALITY OF WORKLIFE	1 124	24,900	24,900	24,900 -	•	
DMR - EASTERN REGION	1,134	•	1,134	1,134	•	
CAMP QUINEBAUG DONATION	28,078	30,412	58,490	28,078		-30,412
HANDICAPPED ACCESSIBLE BOARDWALK - CAMP HARKNESS	20,0.0	13,750	13,750	20,078		13,750
DMR - SOUTHWEST REGIONAL OFFICE	•	,	,,,,,		•	13,730
EMPLOYEE ASSISTANCE PROGRAM - QUALITY OF WORKLIFE	773		773	. 773	Carlotte Carlotte	
DMR - SOUTH CENTRAL REGION			17.	,		-
EMPLOYEE ASSISTANCE PROGRAM - QUALITY OF WORKLIFE	1,527	-	1,527	1,527		
AGENCY TOTAL	332,791	267,376	600,167	307,206	· ·	292,961
,						,
DEPARTMENT OF MENTAL HEALTH AND ADDICTION SERVICE	ES					
OFFICE OF THE COMMISSIONER	•				6.2	• • • • • • • • • • • • • • • • • • • •
QUALITY OF WORK LIFE - OTHERS	4,763	117,286	122,049	55,620	· · · · · · · · ·	66,429
ATWATER FUND	6,802	1,238	8,040	1,000 ~	• •	7,040
COMMISSIONER'S DISCRETIONARY FUND	41	-	41	41	•	•
MISCELLANEOUS PRIVATE DONATION	18,185	•	18,185	18,185	. •.	
SDE FUNDING	10,298	635,371	645,669	522,732	•	122,937
SUPPORT PROGRAMS FOR SHARED POPULATIONS	842,697	1,414,379	2,257,076	•	-	2,257,076
TOBACCO SETTLEMENT FUNDS	18,032	•	18,032	10,757	• •	7,275
TOBACCO PREVENTION AND CONTROL PLAN	436	1 202 276	436	436		·
RESIDENTIAL SUBSTANCE ABUSE TREATMENT SERVICES TOBACCO SETTLEMENT REGIONAL ACTION COUNCIL GRANT		1,397,775	1,397,775	1,395,195	- · · ·	2,580
FATHERHOOD INITIATIVE PROJECT	500,000	70,000	500,000	458,750		41,250
YOUNG OFFENDER MODEL - STATE	15,459	20,000 126,034	20,000 141,493	1,000 135,035		19,000
OLMSTEAD FINANCIAL SUPPORT AWARD	13,439	40,000	40,000	30,000	•	6,458
ACT FOR DUALLY DIAGNOSED CLIENTS - LONG TERM FOLLOW-UP STUDY	•	265,457	265,457	109,099	•	10,000 156,358
DISPROPORTIONATE SHARE - PERSONAL SERVICES .	-	6,696,097	6,696,097	6,696,097	ė.	, , , , , , , ,
LOSS CONTROL	1,678	-	1,678	0,070,077		1,678
DISPROPORTIONATE SHARE - OTHER EXPENSES	-,5.5	88,632	88,632	88,632		1,070
DRUG ASSETS FORFEITURE REVOLVING ACCOUNT	384,569	343,647	728,216	352,737		375,479
COMMUNITY MENTAL HEALTH STRATEGIC INVESTMENT FUND		18,805,987	18,805,987	1,432,396	· .	17,373,591
PRE-TRIAL ACCOUNT		4,008,512	4,008,512	2,485,784	4. A	1,522,728
COMPULSIVE GAMBLERS PROGRAM	572,255	1,417,674	1,989,929	1,063,190		926,739
CONNECTICUT VALLEY HOSPITAL						
QUARTER CENTURY CLUB	17,000	10,000	. 27,000	20,000	•	7,000
CONTINUING MEDICAL EDUCATION	3,073		3,073	<u>~</u>	<u> </u>	3.073

	CONTINUED		ma			
	AND INITIAL APPROPRIATIONS	APPROPRIATION ADJUSTMENTS	TOTAL APPROPRIATIONS	EXPENDITURES	APPROPRI LAPSED	ATIONS CONTINUED
PSYCHOLOGY EDUCATION	3,883	-	3,883	-		3,883
CHAPLAINCY EDUCATION	1,052	-	1,052			1,052
FITNESS CENTER SUPPORT PROGRAMS FOR SHARED POPULATIONS	1,746		1,746	. 100.000	• '	1,746
DISPROPORTIONATE SHARE - PERSONAL SERVICES	-	180,000 59,963,133	180,000 59,963,133	180,000 59,963,133	-	
DISPROPORTIONATE SHARE - OTHER EXPENSES	-	1,533,781	1,533,781	1,533,781	· · · · · · · · · · ·	
WESTERN CONNECTICUT MENTAL HEALTH NETWORK						
GENERAL EDUCATION CHAPLAINCY EDUCATION	4,121 3,060		4,121 3,060	912 595	-	3,209
SUPPORT PROGRAMS FOR SHARED POPULATIONS	22,630	-	22,630	-	-	2,465 22,630
DISPROPORTIONATE SHARE - PERSONAL SERVICES	-	3,455,642	3,455,642	3,455,642	-	· -
COMMUNITY MENTAL HEALTH STRATEGIC INVESTMENT FUND SOUTHEAST MENTAL HEALTH AUTHORITY	-	385,677	385,677	369,219	-	16,458
QUALITY OF WORK LIFE - OTHERS	25,766	-	25,766			25,766
HEALTH EDUCATION FOR RECOVERY	766	•	766	-	-	766
DISPROPORTIONATE SHARE - PERSONAL SERVICES DISPROPORTIONATE SHARE - OTHER EXPENSES	-	3,564,809 49,031	3,564,809	3,564,809	•	-
COMMUNITY MENTAL HEALTH STRATEGIC INVESTMENT FUND	:	183,539	49,031 183,539	49,031 117,891	-	65,648
RIVER VALLEY SERVICES		•	,	,		05,0.0
DISPROPORTIONATE SHARE - PERSONAL SERVICES COMMUNITY MENTAL HEALTH STRATEGIC INVESTMENT FUND	-	2,740,144	2,740,144	2,740,144	•	. •
CONNECTICUT MENTAL HEALTH CENTER - NEW HAVEN	· -	200,000	200,000	200,000	-	. •
HAMDEN BASED OUTPATIENT MENTAL HEALTH SERVICES		180,000	180,000	180,000	•	:
DISPROPORTIONATE SHARE - PERSONAL SERVICES	•	4,979,647	4,979,647	4,979,647		
DISPROPORTIONATE SHARE - OTHER EXPENSES COMMUNITY MENTAL HEALTH STRATEGIC INVESTMENT FUND	•	409,207 447,415	409,207 447,415	409,207 438,450	-	. 6 052
CAPITAL REGION MENTAL HEALTH CENTER		****,413	441,413	+30,430	-	8,965
SUPPORT PROGRAMS FOR SHARED POPULATIONS	-	135,000	135,000	115,000	-	20,000
DISPROPORTIONATE SHARE - PERSONAL SERVICES DISPROPORTIONATE SHARE - OTHER EXPENSES	•	3,502,256 140,779	3,502,256 140,779	3,502,256 140,779	-	• '
COMMUNITY MENTAL HEALTH STRATEGIC INVESTMENT FUND	-	418,073	418,073	375,945		42,128
CEDARCREST HOSPITAL				,		-,
GENERAL EDUCATION PRIVATE DONATIONS - BLUE HILLS HOSPITAL	1,018 5,590	•	1,018 5,590	1.000	-	1,018
ATYPICAL ANTI-PSYCHOTIC MEDICATIONS OUTCOME	11,237	-	11,237	1,000	-	4,590 11,237
DISPROPORTIONATE SHARE - PERSONAL SERVICES	-	9,325,527	9,325,527	9,325,527	•	-
DISPROPORTIONATE SHARE - OTHER EXPENSES SOUTHWEST CONNECTICUT MENTAL HEALTH SYSTEM	-	294,949	294,949	294,949	. •	
GENERAL EDUCATION	3,087	_	3,087	607	-	2,480
DRUG RESEARCH FOR SCHIZOPHRENIA	22,105	-	22,105	1,500	-	20,605
ZIPRAZIDONE & HALOPERIDOL RESEARCH ON INPATIENTS ZIPRAZIDONE RESEARCH ON OUTPATIENTS	72,972	-	72,972		-	72,972
ATYPICAL ANTI-PSYCHOTIC MEDICATIONS OUTCOME	12,301 9,081	•	12,301 9,081	1,880	-	10,421 9,081
SUPPORT PROGRAMS FOR SHARED POPULATIONS	23,846	-	23,846	-	-	23,846
DISPROPORTIONATE SHARE - PERSONAL SERVICES DISPROPORTIONATE SHARE - OTHER EXPENSES	-	9,107,744	9,107,744	9,107,744		-
COMMUNITY MENTAL HEALTH STRATEGIC INVESTMENT FUND	•	83,621 371,828	83,621 371,828	83,621 369,446		2,382
AGENCY TOTAL	2,619,549	137,039,891	139,659,440	116,379,401	•	23,280,039
DEPARTMENT OF SOCIAL SERVICES						
OUT-STATIONED ELIGIBILITY WORKERS	172,887	947,868	1,120,755	983.950	_	136,805
FATHERHOOD INITIATIVE DONATIONS	•	25,000	25,000		-	25,000
GRANT REFUNDS MISCELLANEOUS GRANTS	340,764	-	340,764	(923,369)	-	1,264,133
SCHOOL READINESS INDICATORS	2,310	10,150 100,000	12,460 100,000	12,097 40,000	363	60,000
SECURITY DEPOSIT PROGRAM	593,779		593,779	85,000	-	508,779
TRAVELERS GROUP CONTINUED ACCESS FOR CONNECTICUT FAMILIES	1,804	-	1,804	340	-	1,464
CHILDRENS BEHAVIORAL HEALTH REFORM INITIATIVE	56,250 20,580	79,752 55,000	136,002 75,580	73,502 65,053	-	62,500 10,527
BEHAVIORAL HEALTH SERVICES	-	2,432,126	2,432,126	2,432,126	-	10,327
SUPPORT SYSTEM FOR EARLY CARE PROJECT COMMISSION ON AGING DONATIONS	202	10,000	10,000	-	-	10,000
EMPLOYMENT SERVICES SPECIAL BENEFITS	327	800 959,639	1,127 959,639	(988)	-	2,115
RELATIVES AS PARENTS PROGRAM	1,230	-	1,230	959,639 1,225	•	5
MEDICARE EMPOWERMENT AND COLLABORATION INITIATIVE	56,250	18,750	75,000	75,000	-	•
DOL WELFARE TO WORK TRANSPORTATION WESTAT PERFORMANCE OUTCOME MEASURES	51,785 282	-	51,785	51,785	· -	
DOL PREVENTION SERVICES	-	164,250	282 164,250	- 164,250	-	282
REHAB TO CO-FUND TRANSITION FROM SCHOOL TO WORK AGREEMENTS	9,162	16,290	25,452	11,544	-	13,908
ASSISTIVE TECHNOLOGY FAIR MANAGED CARE ORGANIZATION REINVESTMENT	3,177	7,480	10,657		-	10,657
CHILDRENS BEHAVIORAL HEALTH	1,091,873 4,698	600,000 939,110	1,691,873 943,808	357,720 148,698	•	1,334,153 795,110
SHELTER SERVICES FOR VICTIMS OF HOUSEHOLD ABUSE	76,385	240,757	317,142	249,051		68,091
CONFERENCE FEES HOPWA FINIS FROM THE CITY OF HARTEORD	260	23,205	23,465	(3,025)	-	26,490
HOPWA FUNDS FROM THE CITY OF HARTFORD SAFETY NET SERVICES ACCOUNT	68,727 116,318	27,605	68,727 143,923	53,993	•	14,734
ABI WAIVER	235,000	27,003	235,000	25,000	- ,	143,923 210,000
PSYCHIATRIC REINSURANCE PAYMENTS - MEDICAID OPGANITRANISM ANT	1,734,134	18,137,350	19,871,484	19,763,842	•	107,642
ORGAN TRANSPLANT AGENCY TOTAL	8,014 4,645,996	43,868 24,839,000	51,882 29,484,996	51,882	3/2	4 904 349
	7,073,370	24,007,000	£2,404,73 0	24,678,315	363	4,806,318
SOLDIERS, SAILORS AND MARINES						•
PRIVATE DONATIONS AGENCY TOTAL	1,420	840	2,260	-		2,260
	1,420	840	2,260	<u> </u>	<u> </u>	2,260

	CONTINUED				
	AND INITIAL	APPROPRIATION	TOTAL		APPROPRIATIONS
	APPROPRIATIONS	ADJUSTMENTS	APPROPRIATIONS	EXPENDITURES	LAPSED CONTINUED
DEPARTMENT OF EDUCATION					* * * * * * * * * * * * * * * * * * *
NORTHEAST DAIRY COMPACT COMMISSION REIMBURSEMENT		1/0.022		,	4
MANUFACTURING TECHNOLOGY GRANTS - DECD	5,166	169,023 42,571	169,023 47,737	169,023 39,164	
ACHIEVEMENT TRENDS AND STANDARDS-BASED REFORM	-,	12,571	41,131	(1,166)	- 8,573 - 1,166
SNET LINK TO LEARNING INTERNET SAFETY GRANT	10,190	-	10,190	3,229	- 6,961
ON LINE TEACHER AND HIGHER ED FACULTY TRAINING PROGRAMS	14,158	•	14,158	14,158	-
VT SCHOOL SYSTEM IMPROVEMENTS - PROFESSIONAL DEVELOPMENT	1,768	•	1,768	1,768	<u>.</u>
MINOR REPAIRS TO PLANTS - SUPPLEMENTAL		107,500	107,500	107,500	• • •
UNILEVER GRANT NEW OPPORTUNITIES FOR WATERBURY (NOW) - BVTP - CNA	8,000		8,000	8,000	
LIBERTY BANK FOUNDATION - VINAL	1,006 79	37,208	38,214	35,313	2,901
GRASSO HANDICAPPED BATHROOM	2,869	* 000	79	79	
SCHOOL WIRING	. 83	8,000	10,869 83	10,869 83	
COMPOSTING PROJECT - ABBOTT RVTS	1,500		1,500		- 1,500
ADVANCED MANUFACTURING TECHNOLOGY PROGRAM - KAYNOR RVTS	173,204		173,204	173,204	1,500
VERIZON GROWTH INITIATIVES FOR TEACHERS	15,000	-	15,000	11,691	3,309
DOL - SHOP MATH & BLUEPRINT READING	1,324		. 1,324	1,324	•
TECHNOLOGY INFRASTRUCTURE, SCHOOL WIRING	•	100,000	100,000	88,444	- 11,556
MISCELLANEOUS GRANTS INTERDISTRICT COOPERATION	1	5,000	5,001	5,001	• ' • •
KAYNOR FAMILY FUND	203 6,541	118,700 1,396	118,903	- 118,885	- 18
BRIDGEPORT 21ST CENTURY GRANT	0,541	35,492	7,937 35,492	7,937 35,492	
DSS SCHOOL READINESS	-	1,687,500	1,687,500	1,687,500	
EDUCATION TECHNOLOGY - CBIA GRANT	50,307	-,00.,000	50,307	50,307	
BASIC OFFICE TECHNOLOGY - DOL	6,793	-	6,793	6,793	
KAYNOR FAMILY FUND DIGITAL CLASSROOMS	· -	73,860	73,860		- 73,860
THE CHARLES E GOOLEY MENTORSHIP PROGRAM	•	20,226	20,226	-	- 20,226
STATE ACTION FOR EDUCATION LEADERSHIP PROJECT (SAELP)	50,000	192,500	242,500	30,890	- 211,610
PARAPROFESSIONAL TEACHER TRAINING PROGRAM	. 14,477	-	14,477	•	14,477
SCHOOL TO WORK OPPORTUNITIES SAFE LEARNING GRANT	61,345	187,340	248,685	- 205,194	- 43,491
	-	250,000	250,000	249,520	- 480
CONNECTICUT TEACHER OF THE YEAR PROGRAM LONG LANE EXPLORATORY	830	22,000	22,830	18,408	- 4,422
TECHNOLOGY INFRASTRUCTURE - SCHOOL WIRING		4,773	4,773	3,692	1,081
DIGITAL CLASSROOMS	10,000,000	564,540	10,000,000	10,000,000	
CONNECTICUT TECHNOLOGY INITIATIVES	•	188,180	564,540, 188,180	293,011 188,180	- 271,529
TECHNICAL SCHOOL LUNCHES	2,678,135	259,112	2,937,247	2,477,919	459,328
AGENCY TOTAL	13,102,979	4,074,921	17,177,900	16,041,412	- 1,136,488
		, ,	,,		
BOARD OF EDUCATION AND SERVICES FOR THE BLIND	•				
LIONS CLUBS WORKSHOP FUND	4,827	157	4,984		- 4,984
FEUCHTWANGER FUND .	6,815	220	7,035	. 118	″*: - 6,917
FRAUENHOFER FUND	16,156	525	16,681	<i>:</i> -	16,681
NEW HAVEN COUNTY COTTON FUND MISCELLANEOUS GRANTS	3,374	71,933	75,307	•	- 16,405
SARA BROWN FUND	16,307 263,240	7,774	24,0810	1,026	- 23,055
CHARLES PRECOURT MEMORIAL FUND	3,104	8,549 104	271,789 3,208	19,709	252,080
ANN CROTEAU MEMORIAL FUND	7,475	243	7,718	:	3,208 7,718
LOW VISION CENTER	370	463	833	91	7,718
MARGARET F. BYRNES FUND FOR CHILDREN WITH EXCEPTIONAL NEEDS	500	-	500	•	500
SUMMER INDEPENDENT LIVING PROGRAM FOR CHILDREN	50	6,040	6,090	<u>.</u>	- 6,090
BLACKFORD TRUST	16,670	14,000	30,670	17,459	13,211
DMR BIRTH TO 3 SERVICE COORDINATION	-	46,082	46,082	12,169	33,913
ADAPTIVE TECHNOLOGY CENTER	•	94,090	94,090	• •	- 94,090
SALES AND SERVICES - INDUSTRIES	363,752	4,393,443	4,757,195	4,430,922	326,273
SALES AND SERVICES - BUSINESS ENTERPRISE PROGRAM	2,107,255	2,035,510	4,142,765	1,435,928	- 2,706,837
CRIS RADIO BUILDOUT WEST HAVEN INDUSTRIES	2 915	27,472	27,472	27,322	, 150
AGENCY TOTAL	2,815 2,812,710	6,706,605	2,815. 9, 519,315	- 7 2,815 6,006,461	2 510 054
	2,012,710	0,700,003	2,017,015	0,000,401	3,512,854
COMMISSION ON THE DEAF AND HEARING IMPAIRED					
MISCELLANEOUS DONATIONS	330	-	330	• • •	330
EDUCATIONAL AND CULTURAL EVENTS	864	360	1,224	599	- 625
TELECOMMUNICATIONS EQUIPMENT	24,750	-	24,750	. ^ · 271	24,479
TELEPHONE TELETYPE MESSAGE RELAY SERVICE	701	-	701	-	701
DEPARTMENT OF SOCIAL SERVICES REORGANIZATION	24	•	24	•	- 24
AGENCY TOTAL	26,669	360	27,029	. 870	- 26,159
STATE LIBRARY					
		33.005		1	
MISCELLANEOUS GRANTS CONNECTICUT STATE LIBRARY ACCOUNT	5,069	22,095	27,164	11,601	15,563
STATE LIBRARY INSTITUTIONAL ACCOUNT	91,053 2,118,563	` 3,038 78,407	94,091 2,196,970	(3,598)	97,689
CONNECTICUT UNION LIST OF SERIALS	2,118,363	/8,40/	2,196,970 1,925	· 89,488 331	2,107,482
CT WORKS - ELECTRONIC INFORMATION RESOURCE CENTERS	690	-	690	331	- 1,594 - 690
CHILDREN'S INFORMATION WEBSITE	41,267	112,500	153,767	58,243	95,524
			56,699	52,730	3,969
THE WILLIAM A. O'NEILL PAPERS MICROFILMING PROJECT	48,647	8.032			2,707
· · · · · · · · · · · · · · · · · · ·	48,647 9,000	8,052		9.000	_
THE WILLIAM A. O'NEILL PAPERS MICROFILMING PROJECT		63,000	9,000 63,000	9,000 63,000	
THE WILLIAM A. O'NEILL PAPERS MICROFILMING PROJECT ARTS PROJECTS ON MILLENNIUM TRAILS		•	9,000	9,000 63,000 -	- - 270,997
THE WILLIAM A. O'NEILL PAPERS MICROFILMING PROJECT ARTS PROJECTS ON MILLENNIUM TRAILS CONNECTICUT CULTURAL TAPESTRIES PROJECT		63,000	9,000 63,000		-
THE WILLIAM A. O'NEILL PAPERS MICROFILMING PROJECT ARTS PROJECTS ON MILLENNIUM TRAILS CONNECTICUT CULTURAL TAPESTRIES PROJECT ART IN PUBLIC SPACES - DEPARTMENT OF EDUCATION		63,000 270,997	9,000 63,000 270,997		- 270,997 - 67,749
THE WILLIAM A. O'NEILL PAPERS MICROFILMING PROJECT ARTS PROJECTS ON MILLENNIUM TRAILS CONNECTICUT CULTURAL TAPESTRIES PROJECT ART IN PUBLIC SPACES - DEPARTMENT OF EDUCATION CONNECTICUT COLLECTION - DEPARTMENT OF EDUCATION	9,000	63,000 270,997 67,749	9,000 63,000 270,997 67,749	63,000	- 270,997 - 67,749

	CONTINUED AND INITIAL APPROPRIATIONS	APPROPRIATION ADJUSTMENTS	TOTAL APPROPRIATIONS	EXPENDITURES	APPROPRIA LAPSED	ATIONS CÓNTINUED
LILA WALLACE READER'S DIGEST FUND	164,535	-	164,535	21,288		143,247
AGENCY TOTAL	3,835,375	3,498,382	7 ,333, 757	2,022,483	. • ° . • • •	5,311,274
DEPARTMENT OF HIGHER EDUCATION	•	•		b .	• *	
MISCELLANEOUS GRANTS	14,005	28,400	42,405	15,300	-	27,105
GERMANY SISTER STATE EXCHANGE PROGRAM	39,977	18,311	58,288	1,904	-	56;384
REPAYMENT OF DOUGLAS TEACHER LOANS	40,745	53,123	93,868	40,745	• • •	53,123
ALTERNATE ROUTE TO CERTIFICATION PRIVATE OCCUPATIONAL SCHOOL STUDENT PROTECTION ACCOUNT	36,098	1,011,457	1,047,555	234,374		813,181
AGENCY TOTAL	3,553,353 3 ,684,178	(34,733) 1,076,558	3,518,620 4,760,7 3 6	7,703 300,02 6		3,510,917 4,460,710
	5,05 1,110	1,0,0,000	4,700,700	5,00,020		4,100,710
CHARTER OAK COLLEGE						
DHE-CONNCAS GRANT	•	8,892	8,892	8,892	-	. • '
DAVIS GRANT	120,000		120,000	108,392	•	11,608
CTDLC ONLINE REGISTRATION BOARD FOR STATE ACADEMIC AWARDS OPERATING FUND	880,720	77,974 6,402,446	77,974 7,283,166	77,974 5,808,434	•	1 474 722
AGENCY TOTAL	1,000,720	6,489,312	7,490,032	6,003,692	•	1,474,732 1,486,340
		-,,	,,,	-,,		1,100,00
DEPARTMENT OF CORRECTION GRANT ADMINISTRATION						
CORRECTION MEMORIAL FUND	32,831	24,328	57,159	26,524		30,635
ENGINEERING SERVICES MINOR CAPITAL EMERGENCY PROJECTS	14,346	-	14,346	-	•	14,346
SALE OF ENFIELD PROPERTY SEMINARS & CONFERENCES	100,219 38	1,850	100,219 1,888	62,470 952		37,749 936
VOITIS DRUG TREATMENT	-	23,500	23,500	12,307	•	936 11,193
CORRECTIONAL MANAGED HEALTH CARE PROGRAM	-	263,034	263,034	263,034		,
NELLIE-MAE FOUNDATION - ABE TO COLLEGE TRANSITION	-	27,900	27,900	14,294		13,606
TECH PREP - BERGIN		5,100	5,100	4,747	•	353 -
TECH PREP - BROOKLYN DRUG FREE PRISONS	1,312 · 1,512	5,100	6,412	6,267		145
JOB OPPORTUNITIES PROGRAM	1,312	33,240 13,826	. 34,752 13,826	29,460 10,586	-	5,292 3,240
RESIDENTIAL SUBSTANCE ABUSE TREATMENT FOR STATE PRISONERS	(4,515)		253,582	223,022	-	30,560
TC ENHANCEMENT PROJECT MYI	12,253	7,885	20,138	19,128	-	1,010
TECH PREP GRANT	214	-	214	214	-	-
WOMEN, VIOLENCE AND ADULT EDUCATION PROJECT PREVENT CHILD ABUSE	7,500	2,000	9,500	4,477		- 5,023
CORRECTIONAL GENERAL WELFARE FUND	2,777,485	20,000 215,643	20,000 2,993,128	20,000 394,956	•	2,598,172
CULINARY ARTS PROGRAM	112,034	190,974	303,008	184,400	-	118,608
AGENCY TOTAL	3,055,229	1,092,477	4,147,706	1,276,838	•	2,870,868
BOARD OF BAROLE						
BOARD OF PAROLE					•	
VICTIM SERVICES PROGRAM AUTOMATED CASENOTES	553	22,167	22,720	19,786	•	2,934
RE-ENTRY PREVENTION PROGRAM (BRIDGEPORT PILOT)	•	45,000 43,310	45,000 43,310	41,371 43,310		3,629
AGENCY TOTAL	553	110,477	111,030	104,467		6,563
DEPARTMENT OF CHILDREN AND FAMILIES						•
OFFICE OF THE COMMISSIONER WILDERNESS SCHOOL PROGRAM	7 470	72.020	00.200			
MULTI SYSTEMIC THERAPY PROGRAM	7,478 2,604	72,830 18,269	80,308 20,873	63,745 20,873	•	16,563
INTERSTATE COMPACT	9,781	10,205	9,781	. 20,073	-	9,781
CHILDREN'S WELFARE FUND	25,709	11,534	37,243	23,386		13,857
CHILD CARE ASSISTANCE PROGRAM	. •	70,000	70,000	60,301	9,699	
PAROLE REVOCATION PROGRAM RECIDIVISM STUDY OF YOUTH	17,132	93,168	110,300	93,168	-	17,132
PPD & PHYSICALS	7,501 24,230	48,325	7,501 72,555	72.555	-	7,501
SUBSTANCE ABUSE TREATMENT SERVICES - LONG LANE	10,038	48,323	14,936	72,555 10,037		4,899
TREATMENT AFTERCARE FOR JUVENILE OFFENDERS	24,535	79,800	104,335	100,785	-	3,550
AT RISK AND OUT OF SCHOOL YOUTH PROGRAM	15,000	-	15,000	15,000	-	
EMERGENCY UPGRADES CONNECTICUT HIVENUE TRAINING SCHOOL	1,268	-	1,268		-	1,268
CONNECTICUT JUVENILE TRAINING SCHOOL: PASTORAL EDUCATION	4 000		4.000		-	
SCHOLARSHIP FUND	4,823 981		4,823 981	•		4,823
CHARLES F. BROWNING FUND	903	-	903	•	•	981 903
RICHARD A. FORESTER MEMORIAL FUND	10,296	335	10,631	-		10,631
MISCELLANEOUS PUBLIC WORKS PROJECTS	25,000	-	25,000	-		25,000
INTENSIVE AFTERCARE PROGRAM - BYRNE GRANT	• •	9,267	9,267	9,267		4.
AT RISK AND OUT OF SCHOOL YOUTH PILOT PROGRAM RIVERVIEW HOSPITAL FOR CHILDREN AND YOUTH	•	730,500	730,500	730,500	· · ·	
FORENSIC UNIT AT RIVERVIEW HOSPITAL	31	1,324,000	1,324,031	1,324,026	-	5
DCF - SOUTHWESTERN REGION	3,	. 1,524,000	1,227,031	1,324,020	•	
OUR KID	7,454	-	7,454	426	-	7,028
YOUTH DEVELOPMENT SPECIAL NEEDS	4,305	•	4,305	1,309	•	2,996
DCF - SOUTHCENTRAL REGION VOLTH DEVELOPMENT SPECIAL NEEDS					•	
YOUTH DEVELOPMENT SPECIAL NEEDS DCF - EASTERN REGION	4,400	-	4,400	. 3,800	• • •	60 0
YOUTH DEVELOPMENT SPECIAL NEEDS	5,000	_	5,000	4,425	1 12	575
DCF - NORTHCENTRAL REGION	5,000	•	5,000	4,423	•	. 3/3
OUR KID	7,172	6,950	14,122	8,908		5,214
CHAPS INDEPENDENT LIVING	732	350	1,082	•	2	1,082
YOUTH DEVELOPMENT SPECIAL NEEDS DCF - NORTHWESTERN REGION	3,811	-	3,811	3,503	:	308
YOUTH DEVELOPMENT SPECIAL NEEDS	5,000		£ 000	6 000		
AGENCY TOTAL	225,184	2,470,226	.5,000 2,695,41 0	5,000 2,551,014	9,699	134 407
·	220,104	2,770,220	2,073,410	2,331,014	. 2,079	134,697

	CONTINUED					
	AND INITIAL	APPROPRIATION	TOTAL		APPROPI	RIATIONS
	APPROPRIATIONS	ADJUSTMENTS	APPROPRIATIONS	EXPENDITURES	LAPSED	CONTINUED
COUNCIL TO ADMINISTER THE CHILDREN'S TRUST FUND						
CHILDREN'S TRUST FUND	364,482	88,208	452,690	6.260		
PARENT'S TRUST FUND	304,402	75,000	75,000	5,250	-	447,440
FAMILY DEVELOPMENT CREDENTIAL PROGRAM		25,750	25,750		-	75,000 25,750
AGENCY TOTAL	364,482	188,958	553,440	5,250	-	548,190
	00 1,102	100,000	550,440	3,4,50	-	546,190
JUDICIAL DEPARTMENT						
WATERBURY COMMUNITY COURT - LOCAL	2,000	56,719	58,719	57,001		1,718
COURT OPERATIONS PROCESS & PERFORMANCE IMPROVEMENT	20,975	214,391	235,366	215,780	-	19,586
JUVENILE JUSTICE CENTER - MIDDLETOWN	144	40,920	41,064	41,064	_	12,380
JURY MASTER FILE AND ENHANCED CUSTOMER SERVICE PROGRAM	2,108	75,888	77,996	77,996	_	
JUVENILE JUSTICE CENTER - DANIELSON	· -	40,920	40,920	40,920		-
DRUG SESSION EXPANSION - LOCAL	4,436		4,436	4,436		
DRUG COURT LONGITUDINAL STUDY	7,500		7,500	6,625	_	875
CONNECTICUT COURT SERVICE CENTERS		(4,411)	(4,411)	(4,411)	-	-
INTENSIVE SUPERVISION OF SEX OFFENDERS - HARTFORD	25,400	150,029	175,429	164,347		11,082
INTENSIVE SUPERVISION OF SEX OFFENDERS - NEW HAVEN	33,513		33,513	27,256	-	6,257
DOMESTIC VIOLENCE SANCTIONS PROJECT - HARTFORD	2,188	15,000	17,188	17,188	-	
DRUG SESSION EXPANSION - STATE	5,483	•	5,483	5,483	-	· · · -
LAW LIBRARY - DONATED COPIER RECEIPTS	183,274	6,053	189,327	(2,707)	-	192,034
WATERBURY COMMUNITY COURT - STATE	5,174	29,458	34,632	33,813	-	819
ENHANCED JUVENILE SUPERVISION GRANT		181,789	181,789	181,789	-	-
CMIS - CHILD PROTECTION SYSTEM	25,000		25,000	•	•	25,000
BOARD OF PAROLE RESIDENTIAL & NON-RESIDENTIAL SERVICES DERBY COURTHOUSE MAINTENANCE RESERVE	-	3,617,091	3,617,091	3,516,538	100,553	-
MERIDEN COURTHOUSE MAINTENANCE RESERVE	1,158,649	87,707	1,246,356	-	•	1,246,356
JUDICIAL DATA PROCESSING OPERATIONS REVOLVING ACCOUNT	1,091,606	103,656	1,195,262		•	1,195,262
CRIMINAL VIOLENCE VICTIMS' ESCROW ACCOUNT	480,330	258,992	739,322	477,594	- .	261,728
CLIENT SECURITY FUND	2,016 4,983,552	2 152 002	2,081	1 420 124	-	2,081
AGENCY TOTAL	8,033,348	2,152,902 7,027,169	7,136,454	1,439,134	100 663	5,697,320
AGENCI TOTAL	0,033,340	7,027,109	15,060,517	6,299,846	100,553	8,660,118
STATE MARSHAL COMMISSION						
STATE MARSHALL ACCOUNT		250,000	260,000	27.016		
AGENCY TOTAL	-	250,000 250,000	250,000 250,000	37,815	-	212,185
HOUNCE ISING	-	230,000	230,000	37,815	-	212,185
PUBLIC DEFENDER SERVICES COMMISSION						
DRUG COURTS	1,194	129 210	120 504	126 672		2.022
YOUTHFUL OFFENDER UNIT	1,194	128,310	129,504	126,672	-	2,832
DRUG COURTS EXPANSION - HARTFORD & WATERBURY PROGRAM	3,884	•	3,884	3,884	•	1
BRIDGEPORTIDRUG COURT EXPANSION	5,004	25,990	25,990	25,990		•
JUVENILE OFFICE EXPANSION	11,394	73,684	85,078	84,280		798
TEAM CASE MANAGEMENT REPLICATION	11,574	46,530	46,530	46,530		190
JUVENILE PUBLIC DEFENDER EXPANSION	3,150	59,241	62,391	62,391	-	-
PUBLIC EDUCATION CAMPAIGN	5,000	• • • • • • • • • • • • • • • • • • • •	5,000	5,000	-	
AGENCY TOTAL	24,623	333,755	358,378	354,747	-	3,631
TOTALS	271,105,919	439,230,215	710,336,134	404,175,148	120,076	306,040,910
LESS INTERAGENCY TRANSFERS	, , <u>.</u>	(139,331,939)	(139,331,939)	(139,331,939)		-
TOTAL OTHER GRANTS	271 105 010				400.00	
TOTAL OTHER GRANTS	271,105,919	299,898,276	571,004,195	264,843,209	120,076	306,040,910
FEDERAL GRANTS						
COMMISSION ON STATUS OF WOMEN						
20205 HIGHWAY PLANNING AND CONSTRUCTION	_	7,000	7,000	7,000	_	
AGENCY TOTAL		7,000	7,000	7,000		-
		,,,,,,	·	7,000		-
COMMISSION ON CHILDREN			•		_	
93268 IMMUNIZATION GRANTS		65,000	65,000	52,036	_	12,964
93569 COMMUNITY SERVICES BLOCK GRANT		13,860	13,860	13,860	-	12,504
AGENCY TOTAL		78,860	78,860	65,896	-	12,964
		, , , , , ,	,	,		12,501
STATE CAPITOL PRESERVATION AND RESTORATION COMM	ISSION					
15904 HISTORIC PRESERVATION FUND GRANTS-IN-AID	2,412	-	2,412	_		2,412
AGENCY TOTAL	2,412	-	2,412	_	-	2,412
STATE TREASURER						
66468 DRINKING WATER STATE REVOLVING LOAN FUND	2,642	-	2,642	(12,904)	-	15,546
AGENCY TOTAL	2,642		2,642	(12,904)	-	15,546
	•	•				,
DEPARTMENT OF REVENUE SERVICES				•		
20205 HIGHWAY PLANNING AND CONSTRUCTION	20,026	78,146	98,172	41,135	_	57,037
AGENCY TOTAL	20,026	78,146	98,172	41,135	_	57,037
	,	•	,	, -		
OFFICE OF POLICY AND MANAGEMENT						
11302 SUPPORT FOR PLANNING ORGANIZATIONS		100,000	100,000	396		99,604
16523 JUVENILE ACCOUNTABILITY INCENTIVE	3,053,142	3,210,160	6,263,302	2,488,382	-	3,774,920
16540 JUVENILE JUSTICE AND DELINQUENCY PREVENTION	1,458,762	906,000	2,364,762	789,889		1,574,873
16542 NATIONAL INSTITUTE FOR JUVENILE JUSTICE	36,200	(9,137)	27,063	27,063	-	,,
16548 TITLE V - DELINQUENCY PREVENTION PROGRAM	111,816	766,000	877,816	366,816	-	511,000
16549 PART E - STATE CHALLENGE ACTIVITIES	88,000	78,555	166,555	13,205	-	153,350
16554 NATIONAL CRIMINAL HISTORY IMPROVEMENT PROGRAM	2,833,285	•	2,833,285	363,755	-	2,469,530
16555 NATIONAL SEX OFFENDER REGISTRY ASSISTANCE	444,441	-	444,441	47,605	-	396,836
16573 CRIMINAL JUSTICE BLOCK GRANTS	19,593	50,000	69,593	32,029	-	37,564

					SCHEDUERDS
	CONTINUED AND INITIAL	APPROPRIATION	TOTAL		APPROPRIATIONS
	APPROPRIATIONS	ADJUSTMENTS	APPROPRIATIONS	EXPENDITURES	LAPSED CONTINUED
16579 BYRNE FORMULA GRANT PROGRAM					
16580 EDWARD BYRNE MEMORIAL STATE & LOCAL DISCRETIONARY GRANTS	8,219,264	3,502,687 705,000	11,721,951 705,000	5,824,010 82,500	- 5,897,941 - 622,500
16586 VIOLENT OFFENDER INCARCERATION & TRUTH IN SENTENCING	16,956,028	707,656	17.663.684	3,086,878	- 14,576,806
16588 VIOLENCE AGAINST WOMEN FORMULA GRANTS	1,502,248	499,753	2,002,001	1,291,418	- 710,583
16589 RURAL DOMESTIC VIOLENCE & CHILD VICTIMIZATION	78,430	350,000	428,430	161,571	- 266,859
16590 GRANT TO ENCOURAGE ARREST POLICIES/PROTECTION ORDERS	515,111	461,736	976,847	532,813	- 444,034
16591 SEX OFFENDER MANAGEMENT	73,790		73,790	18,204	- 55,586
16592 LAW ENFORCEMENT BLOCK GRANT	2,102,255	554,957	2,657,212	2,057,399	- 599,813
16593 RESIDENTIAL SUBSTANCE ABUSE TREATMENT FOR STATE PRISONERS	1,609,498	•	1,609,498	797,834	- 811,664
16598 STATE IDENTIFICATION SYSTEMS GRANT	1,348	(1,348)	-	-	
16727 COMBATING UNDERAGE DRINKING	827,574	353,521	1,181,095	625,819	- 555,276
20205 HIGHWAY PLANNING AND CONSTRUCTION	9,310	-	9,310	-	- 9,310
81039 NATIONAL ENERGY INFORMATION CENTER	1,470	11,013	12,483	10,355	- 2,128
81041 STATE ENERGY PROGRAM	525,520	508,206	1,033,726	714,195	- 319,531
81089 FOSSIL ENERGY RESEARCH AND DEVELOPMENT	13,012	187,072	200,084	84	- 200,000
81119 DEPARTMENT OF ENERGY SPECIAL PROJECTS CLEAN CITIES 83516 DISASTER ASSISTANCE	01.021	133,495	133,495	62,505	- 70,990
83545 DISASTER HOUSING PROGRAM	81,921	(82,000)	(79)	(915)	- 836
84186 SAFE AND DRUG-FREE SCHOOLS - STATE GRANTS	122,248	959 617	122,248	88,340	- 33,908
93623 RUNAWAY & HOMELESS YOUTH	1,114,437 165,000	858,632	1,973,069	652,786	- 1,320,283
93667 SOCIAL SERVICES BLOCK GRANT	1,564	75,000	165,000 76,564	125,000	- 40,000
93779 HEALTH CARE FINANCE RESEARCH/DEMONSTRATION/EVALUATION	1,504	50,000	50,000	3,564 47,438	- 73,000
99136 OIL COMPANY OVERCHARGE RECOVERIES	4,030,165	129,919	4,160,084	47,438	- 2,562
AGENCY TOTAL	45,995,432	14,106,877	60,102,309	20,742,559	- 3,728,463
	10,550,102	14,100,077	00,102,009	20,742,339	- 39,359,750
DEPARTMENT OF ADMINISTRATIVE SERVICES	•				
10550 FOOD DISTRIBUTION	•	114,161	114,161	114,161	
34002 LABOR MANAGEMENT COOPERATION	21,422	12,387	33,809	33,804	- 5
AGENCY TOTAL	21,422	126,548	147,970	147,965	- 5
	,	120,010	141,570	147,503	
DEPARTMENT OF PUBLIC WORKS					
12401 NATIONAL GUARD MILITARY OPERATIONS & MAINTENANCE	446,700	1,214,150	1,660,850	1,067,686	593,164
16586 VIOLENT OFFENDER INCARCERATION & TRUTH IN SENTENCING	,	1,879,988	1,879,988	1,829,988	- 50,000
20219 RECREATIONAL TRAILS PROGRAM	10,000	-,0,7,700	10,000	1,025,500	· ·
66419 WATER POLLUTION CONTROL	2,050	_	2,050	2,050	- 10,000
83552 EMERGENCY MANAGEMENT PERFORMANCE GRANTS	28,984	73,091	102,075	21,485	- 80,590
99101 ARMY NATIONAL GUARD	22,306	-	22,306	21,694	- 612
AGENCY TOTAL	510,040	3,167,229	3,677,269	2,942,903	- 734,366
	•	, ,	.,,	-,- · -, - ·-	754,500
ATTORNEY GENERAL					
66802 SUPERFUND STATE SITE - SPECIFIC COOPERATIVE AGREEMENTS	160,439	4,474	164,913	-	- 164,913
93777 CERTIFICATION OF HEALTH CARE PROVIDERS & SUPPLIERS		67,096	67,096	67,096	
AGENCY TOTAL	160,439	71,570	232,009	67,096	- 164,913
,					
DIVISION OF CRIMINAL JUSTICE					
16523 JUVENILE ACCOUNTABILITY INCENTIVE	121,679	321,844	443,523	431,570	- 11,953
16579 BYRNE FORMULA GRANT PROGRAM	81,844	517,054	598,898	549,561	- 49,337
16586 VIOLENT OFFENDER INCARCERATION & TRUTH IN SENTENCING	39,262	386,550	425,812	276,239	- 149,573
16590 GRANT TO ENCOURAGE ARREST POLICIES/PROTECTION ORDERS	23,482	58,692	82,174	82,174	
16609 COMMUNITY PROSECUTION PROGRAMS	68,010	319,689	387,699	54,735	- 332,964
20600 STATE AND COMMUNITY HIGHWAY SAFETY	-	91,930	91,930	91,930	
99125 OTHER FEDERAL ASSISTANCE	104,191	10,281	114,472	•	- 114,472
AGENCY TOTAL	438,468	1,706,040	2,144,508	1,486,209	- 658,299
DED A DEMENT OF DUDY TO CAPPEN					
DEPARTMENT OF PUBLIC SAFETY			•		£
16000 VARIOUS PROGRAMS	672,659	110,236	782,895	391,171	- 391,724
16302 LAW ENFORCEMENT ASSISTANCE	250,000	-	250,000	-	- 250,000
16542 NATIONAL INSTITUTE FOR JUVENILE JUSTICE	206,280	-	206,280	181,938	- 24,342
16550 STATE JUSTICE STATISTICS PROGRAM FOR STATISTICAL ANALYSIS	242,140	-	242,140	90,753	- 151,387
16554 NATIONAL CRIMINAL HISTORY IMPROVEMENT PROGRAM	201,076	85,426	286,502	98,034	- 188,468
16555 NATIONAL SEX OFFENDER REGISTRY ASSISTANCE	63,034	47,605	110,639	103,494	- 7,145
16579 BYRNE FORMULA GRANT PROGRAM	241,985	841,481	1,083,466	934,249	- 149,217
16588 VIOLENCE AGAINST WOMEN FORMULA GRANTS	14,423	41,250	55,673	48,069	- 7,604
16590 GRANT TO ENCOURAGE ARREST POLICIES/PROTECTION ORDERS		1,425	1,425	1,425	-
16592 LAW ENFORCEMENT BLOCK GRANT	109	166,851	166,960	49,302	- 117,658
16598 STATE IDENTIFICATION SYSTEMS GRANT 16710 PUBLIC SAFETY PARTNERSHIP & COMMUNITY POLICING GRANTS	487		487		- 487
16710 PUBLIC SAFETY PARTNERSHIP & COMMUNITY POLICING GRANTS 16728 DRUG PREVENTION PROGRAM	13,629,984	150,000	13,779,984	3,653,185	- 10,126,799
16733 NATIONAL INCIDENT BASED REPORTING SYSTEM	2,731,837	3,546,801	6,278,638	1,976,108	- 4,302,530
20600 STATE AND COMMUNITY HIGHWAY SAFETY	01.421	380,000	380,000		- 380,000
20605 DUI ENFORCEMENT SUPPORT PROJECT	91,431	2,691,362	2,782,793	2,718,659	- 64,134
AGENCY TOTAL	341,350 18,686,795	9 063 437	341,350	341,350	· -
	10,000,733	8,062,437	26,749,232	10,587,737	- 16,161,495
POLICE OFFICER STANDARDS AND TRAINING COUNCIL					
16579 BYRNE FORMULA GRANT PROGRAM	8,953	110 400	100 070	10	
16712 POLICE CORPS	•	119,409 574 736	128,362	126,881	- 1,481
AGENCY TOTAL	16,946 25,899	574,736 694,14 5	591,682	116,066	- 475,616
	43,899	694,145	720,044	242,947	- 477,097
DEPARTMENT OF MOTOR VEHICLES					•
20218 NATIONAL MOTOR CARRIER SAFETY	2 204 701	1.414.076	2 700 475	1 400	•
AGENCY TOTAL	2,384,701 2,384,701	1,414,976	3,799,677	1,490,243	- 2,309,434
	04,/01 گرت	1,414,976	3,799,677	1,490,243	2,309,434
MILITARY DEPARTMENT					
12401 NATIONAL GUARD MILITARY OPERATIONS & MAINTENANCE	4,657,612	11 701 164	16 420 774	p 00= 00=	
- CONTRACTOR OF THE PROPERTY O	4,037,012	11,781,164	16,438,776	8,932,079	- 7,506,697

	CONTINUED				SCHEDU	<u> </u>
	AND INITIAL	APPROPRIATION ADJUSTMENTS	TOTAL	PVPPNIPITIONS	APPROPR	
16007 STATE DOMESTIC PREPAREDNESS EQUIPMENT SUPPORT PROGRAM	APPROPRIATIONS 760,000	1,927,000		EXPENDITURES	LAPSED	CONTINUE
83543 INDIVIDUAL AND FAMILY GRANTS	300,000	1,927,000	2,687,000 300,000	330,591 (108,120)		2,356,40 408,12
83552 EMERGENCY MANAGEMENT PERFORMANCE GRANTS	846,319	2,199,053	3,045,372	2,157,817	•	887,55
93667 SOCIAL SERVICES BLOCK GRANT		101,180	101,180	101,180	•	, ,
99101 ARMY NATIONAL GUARD AGENCY TOTAL	10,820	14 000 707	10,820	732	•	10,08
NOBINCI TOTAL	6,574,751	16,008,397	22,583,148	11,414,279	-	11,168,86
COMMISSION ON FIRE PREVENTION AND CONTROL						
33547 FIRST RESPONDER COUNTER - TERRORISM TRAINING ASSISTANCE	134,011	34,469	168,480	15,478		153,00
AGENCY TOTAL	134,011	34,469	168,480	15,478		153,00
CONNECTICUT SITING COUNCIL					•	
99125 OTHER FEDERAL ASSISTANCE	40,798		40 709		•	40.00
AGENCY TOTAL	40,798		40,798 4 0 ,798	•	-	40,799 40,799
			1-1,12		_	40,75
DEPARTMENT OF PUBLIC UTILITY CONTROL				•	. •	
20700 PIPELINE SAFETY AGENCY TOTAL	117,425	303,957	421,382	307,609	-	113,77
AGENCI IOIAL	117,425	303,957	421,382	307,609	-	113,77
DEPARTMENT OF CONSUMER PROTECTION						
6002 LAW ENFORCEMENT ASSISTANCE - NARCOTICS/DANGEROUS DRUGS	116,361		116,361	14,425	_	101,93
6727 COMBATING UNDERAGE DRINKING	· •	28,000	28,000	28,632	-	(63)
66707 TSCA TITLE IV - CERTIFY LEAD-BASED PAINT PROFESSIONALS	1,925	89,000	90,925	71,420		19,50
9125 OTHER FEDERAL ASSISTANCE AGENCY TOTAL	118,286	3,000	3,000	146	•	2,85
	115,250	120,000	238,286	114,623	•	123,66
DEPARTMENT OF LABOR	,					•
0561 STATE MATCHING GRANT FOR FOOD STAMPS	317,870	784,625	1,102,495	348,403		754,09
1477 FISHERIES DISASTER RELIEF	-	54,876	54,876	54,876	-	•
7504 CONSULTATION AGREEMENTS AGENCY TOTAL	317 970	19,615	19,615	19,615	•	• •
AGENCI IOIAL	317,870	859,116	1,176,986	422,894		754,092
COMMISSION ON HUMAN RIGHTS AND OPPORTUNITIES						
4401 FAIR HOUSING ASSISTANCE - STATE & LOCAL	80,213	75,412	155,625	47,442	•	108,18
4408 FAIR HOUSING INITIATIVES PROGRAM	1,715	•	1,715		•	1,71
10002 EMPLOYMENT DISCRIMINATION - STATE/LOCAL FAIR EMP PRACTICE AGENCY TOTAL	2,172	2,300	4,472	1,300		3,172
AGENCI TOTAL	84,100	77,712	161,812	48,742	• •	113,070
PROTECTION & ADVOCACY FOR PERSONS WITH DISABILITIES	5				,	
84161 REHABILITATION SERVICES - CLIENT ASSISTANCE PROGRAM	677	120,486	121,163	120,396		767
4240 PROGRAM OF PROTECTION & ADVOCACY OF INDIVIDUAL RIGHTS	. 552	87,786	88,338	86,008	·-	2,330
4343 ASSISTIVE TECHNOLOGY/GRANTS FOR PROTECTION & ADVOCACY 3138 PROTECTION/ADVOCACY FOR INDIVIDUALS WITH MENTAL ILLNESS	1,205	26,500	27,705	25,059	- ,	2,646
3630 DEVELOPMENTAL DISABILITIES - BASIC SUPPORT AND ADVOCACY	801 651	323,200 302,481	324,001 303,132	323,218 302,236	. •	783 896
3667 SOCIAL SERVICES BLOCK GRANT	17,408	161,337	178,745	115,711		63,03
6008 SSA - BENEFITS PLANNING, ASSISTANCE & OUTREACH	-	76,451	76,451	71,118	<u>.</u> ·	
AGENCY TOTAL	21,294	1,098,241	1,119,535	1,043,746	•	75,78
OFFICE OF THE CHILD ADVOCATE		•				,
6549 PART E - STATE CHALLENGE ACTIVITIES	30,180	22,650	52,830	44,276		8,55
AGENCY TOTAL	30,180	22,650	52,830	44,276	-	8,55
·	-					,
DEPARTMENT OF AGRICULTURE						
10156 FEDERAL-STATE MARKETING IMPROVEMENT PROGRAM 10162 INSPECTION GRADING & STANDARDIZATION	22,717	2.614	22,717	22,717		
0163 MARKET PROTECTION & PROMOTION	1,203	3,614 26,000	4,817 26,000	3,614 8,765	•	1,203 17,235
0450 RISK MANAGEMENT	-	243,611	243,611	176,799	-	66,812
0557 SPECIAL SUPPLEMENT NUTRITION PROGRAM - WIC	396,822	210,478	607,300	398,116	-	209,184
0572 WIC FARMERS' MARKET NUTRITION PROGRAM		111,300	111,300	105,355	**, •	5,94
0769 RURAL BUSINESS ENTERPRISE GRANTS 0205 HIGHWAY PLANNING AND CONSTRUCTION	100,000 20,000		, 100,000 20,000	100,000	•	20.00
3283 CDC - INVESTIGATIONS AND TECHNICAL ASSISTANCE	20,000	49,983	49,983	49,983		20,00
9125 OTHER FEDERAL ASSISTANCE	-	747,139	747,139	411,528		335,61
AGENCY TOTAL	540,742	1,392,125	1,932,867	1,276,877	•	655,990
DEDADTMENT OF ENVIRONMENTAL PROTECTION						
DEPARTMENT OF ENVIRONMENTAL PROTECTION HOW MULTIPLE FEDERAL PROGRAMS	1 642 244	(1 642 244				* **.
0163 MARKET PROTECTION & PROMOTION	1,642,246 10	(1,642,246)	10		•	10
0664 COOPERATIVE FORESTRY ASSISTANCE	205,779	439,127	644,906	435,370		209,536
1405 ANADROMOUS FISH CONSERVATION ACT PROGRAM	121,758	-	121,758	45,351	•	76,407
1407 INTERJURISDICTIONAL FISHERIES ACT OF 1986	28,628	. (30.000	28,628	4,776	• •	23,852
1419 COASTAL ZONE MANAGEMENT ADMINISTRATION AWARDS 1454 UNALLIED MANAGEMENT PROJECTS	240,621 16,699	1,672,000 15,316	1,912,621 32,015	1,221,789 26,950	, - ,	~ 690,832 5,065
1463 HABITAT CONSERVATION	10,850	30,000	40,850	3,000	, -	37,850
1473 COASTAL SERVICES CENTER	2,371	•	2,371			. 2,371
1474 ATLANTIC COASTAL FISHERIES COOPERATIVE MANAGEMENT ACT	63,018	169,130	232,148	150,648	•,*	81,500
1477 FISHERIES DISASTER RELIEF	170 646	2,400,000	2,400,000	475,530	•	1,924,470
2113 MOA FOR REIMBURSEMENT OF TECHNICAL SERVICES 5000 VARIOUS PROGRAMS	178,645	145,390	178,645 145,390	65,774 145,390	•	112,87
5605 SPORT FISH RESTORATION	1,997,411	1,960,852	3,958,263	2,559,730		1,398,533
5611 WILDLIFE RESTORATION	947,662	1,379,101	2,326,763	1,562,752	•	764,011
5615 COOPERATIVE ENDANGERED SPECIES CONSERVATION FUND	13,969	18,500	32,469	15,569		16,900
5616 CLEAN VESSEL ACT	556,089	1,094,044	1,650,133	734,464	<u> </u>	915,669
	47					

	CONTINUED					
	AND INITIAL	APPROPRIATION ADJUSTMENTS	TOTAL	PURPLINETURE	APPROPR	
	APPROPRIATIONS	ADJUSTMENTS	APPROPRIATIONS	EXPENDITURES	LAPSED	CONTINUED
15617 WILDLIFE CONSERVATION & APPRECIATION	7,743		7,743	-	-,	7,743
15622 SPORT FISHING AND BOATING SAFETY ACT 15625 FISH & WILDLIFE SERVICE, DEPT OF THE INTERIOR	-	173,295 483,750	173,295 483,750	136,951	•	173,295 346,799
15808 GEOLOGICAL SURVEY - RESEARCH & DATA ACQUISITION	60,754	35,000	95,754	41,792		53,962
15809 NATIONAL SPATIAL DATA INFRASTRUCTURE		6,000	6,000	•	-	6,000
15810 NATIONAL COOPERATIVE GEOLOGIC MAPPING PROGRAM		59,719	59,719	14,829	•	44,890
15904 HISTORIC PRESERVATION FUND GRANTS-IN-AID	40,000	2 002 820	40,000		-	40,000
15916 OUTDOOR RECREATION - ACQUISITION, PLANNING, DEVELOPMENT 16710 PUBLIC SAFETY PARTNERSHIP & COMMUNITY POLICING GRANTS	376,763 1,070	2,002,820	2,379,583	88,079 1,070	•	2,291,504
20005 BOATING SAFETY FINANCIAL ASSISTANCE	126,443	665,045	791,488	704,061		87,427
20205 HIGHWAY PLANNING AND CONSTRUCTION	367,875		367,875	81,343		286,532
20219 RECREATIONAL TRAILS PROGRAM	1,012,097	-	1,012,097	108,501	-	903,596
20703 INTERAGENCY HAZARDOUS MATERIALS PUBLIC SECTOR TRAINING	155,337	145,112	300,449	124,062	-	176,387
59045 NATURAL RESOURCE DEVELOPMENT 66001 AIR POLLUTION CONTROL PROGRAM SUPPORT	46 5,347	•	46 5,347	-	, -	46
66438 CONSTRUCTION MANAGEMENT ASSISTANCE	60,099	-	60,099	15,715	-	5,347 44,384
66454 WATER QUALITY MANAGEMENT PLANNING	116,773	164,603	281,376	107,674	-	173,702
66456 NATIONAL ESTUARY PROGRAM	625,433	518,625	1,144,058	726,686	-	417,372
66460 NONPOINT SOURCE IMPLEMENTATION GRANTS	1,839,703	1,620,671	3,460,374	1,241,239	-	2,219,135
66461 WETLANDS GRANTS 66463 WATER QUALITY COOPERATIVE AGREEMENTS	197,847	-	197,847	- 443	-	197,404
66467 WASTEWATER OPERATOR TRAINING GRANT	311,343 65,628	31,000	311,343 96,628	(51,117) 23,944		362,460 72,684
66472 BEACH MONITORING AND NOTIFICATION PROGRAM	•	58,694	58,694	16,836	_	41,858
66500 ENVIRONMENTAL PROTECTION - CONSOLIDATED RESEARCH	146,273	•	146,273	58,910	-	87,363
66605 PERFORMANCE PARTNERSHIP GRANTS	2,734,271	7,476,356	10,210,627	9,337,947	-	872,680
66606 SURVEYS, STUDIES, INVESTIGATIONS & SPECIAL PURPOSE	947,988	115,000	1,062,988	155,129	-	907,859
66708 POLLUTION PREVENTION GRANTS 66713 STATE AND TRIBAL ENVIRONMENTAL JUSTICE	310,772 97,808	230,000	540,772	252,110	-	288,662
66802 SUPERFUND STATE SITE - SPECIFIC COOPERATIVE AGREEMENTS	306,153	804,786	97,808 1,110,939	10,300 374,283	•	87,508 736,656
66804 STATE & TRIBAL UNDERGROUND STORAGE TANKS PROGRAM	42,859	35,000	77,859	21,337	-	56,522
66805 LEAKING UNDERGROUND STORAGE TANK TRUST FUND PROGRAM	152,822	600,000	752,822	480,999	-	271,823
66809 SUPERFUND STATE CORE PROGRAM	811,193	440,000	1,251,193	233,208	-	1,017,985
66810 CEPP TECHNICAL ASSISTANCE GRANTS PROGRAM 77001 RADIATION CONTROL - TRAINING AND COUNSELING	22,645	-	22,645	-	-	22,645
81041 STATE ENERGY PROGRAM	96,988 1,398	-	96,988 1,398	39,552 735		57,436 663
81079 REGIONAL BIOMASS ENERGY PROGRAMS		20,000	20,000	16,129	-	3,871
81105 NATIONAL INDUSTRIAL COMPETITIVENESS	2,096	583,268	585,364	543,731	-	41,633
83012 HAZARDOUS MATERIALS ASSISTANCE PROGRAM	•	5,000	5,000	2,802	-	2,198
83105 COMMUNITY ASSISTANCE PROGRAM (SSSE)	39,937	114,787	154,724	147,962		6,762
83516 DISASTER ASSISTANCE 83536 FLOOD MITIGATION ASSISTANCE	58,023 539,329	•	58,023	-	-	58,023
83544 PUBLIC ASSISTANCE GRANTS	161,922	62,578	539,329 224,500	157,621 (41,196)		381,708 265,696
83550 NATIONAL DAM SAFETY PROGRAM		105,420	105,420	(41,120)	-	105,420
83551 PROJECT IMPACT - BUILDING DISASTER RESISTANT COMMUNITIES	119,001	-	119,001	55,864	-	63,137
84168 EISENHOWER PROFESSIONAL DEVELOPMENT - FEDERAL ACTIVITIES	14,418	81,123	95,541	82,532	-	13,009
93000 VARIOUS PROGRAMS 93283 CDC - INVESTIGATIONS AND TECHNICAL ASSISTANCE	36,130	388,933	425,063	178,990	-	246,073
93945 CHRONIC DISEASE PREVENTION AND HEALTH PROMOTION		86,276 12,500	86,276 12,500	49,581 12,500	•	36,695
99125 OTHER FEDERAL ASSISTANCE	160,300		160,300	81,016	-	79,284
99136 OIL COMPANY OVERCHARGE RECOVERIES	24,040		24,040	24,040	-	•
AGENCY TOTAL	18,222,423	24,806,575	43,028,998	23,105,283	-	19,923,715
CONNECTICUT HISTORICAL COMMISSION						
15904 HISTORIC PRESERVATION FUND GRANTS-IN-AID	299,236	614,510	012.746	(16.83(207.014
15909 HISTORIC AMERICAN BUILDINGS SURVEY	3,940	014,510	913,746 3,940	615,836 288	-	297,910 3,652
20205 HIGHWAY PLANNING AND CONSTRUCTION	123,351	-	123,351	(5,281)		128,632
AGENCY TOTAL	426,527	614,510	1,041,037	610,843	-	430,194
DEDARTMENT OF ECONOMIC AND COMMUNITY DESIGN ORAC	AFF					•
DEPARTMENT OF ECONOMIC AND COMMUNITY DEVELOPME 11477 FISHERIES DISASTER RELIEF						
12607 COMMUNITY ECONOMIC ADJUSTMENT PLANNING ASSISTANCE	1,582,838 7,398	-	1,582,838	1,048,523	-	534,315
14182 LOWER INCOME HOUSING ASSIST./SECTION 8 NEW CONSTRUCTION	1,153,327	9,628,308	7,398 10,781,635	10,091,972	-	7,398 689,663
14228 COMMUNITY DEVELOPMENT BLOCK GRANTS	27,335,004	15,799,671	43,134,675	11,206,640	-	31,928,035
14235 SUPPORTIVE HOUSING PROGRAM	569,007		569,007			569,007
14238 SHELTER PLUS CARE	49,124	86,362	135,486	71,143	-	64,343
14239 HOME INVESTMENT PARTNERSHIPS PROGRAM 14856 LOWER INCOME HOUSING ASSISTANCE SEC 8 MODERATE REHAB	33,405,700 5,548,085	13,185,700	46,591,400	24,273,153	-	22,318,247
14857 SECTION 8 RENTAL CERTIFICATE PROGRAM	1,186,452	233,428	5,548,085 1,419,880	117,733 143,733	•	5,430,352
14871 SECTION 8 HOUSING CHOICE VOUCHERS	354,797	233,426	354,797	173,733	-	1,276,147 . 354,797
14900 LEAD-BASED PAINT HAZARD CONTROL PROGRAM	663,859	•	663,859	440,310		223,549
AGENCY TOTAL	71,855,591	38,933,469	110,789,060	47,393,207	-	63,395,853
CONNECTICUT AGRICULTURAL EXPERIMENT STATION						
10001 AGRICULTURAL RESEARCH - BASIC & APPLIED	326,234	402 405	700.770	110.000		
10025 PLANT & ANIMAL DISEASE, PEST CONTROL	320,234	403,495 72,539	729,729 72,539	112,952 66,856	•	616,777
10100 NORTHEAST TICK CONTROL PROJECT	118,194	73,029	191,223	75,800	-	5,683 115,423
10200 GRANTS FOR AGRICULTURAL RESEARCH - SPECIAL	171,428	5,000	176,428	99,983		76,445
10202 COOPERATIVE FORESTRY RESEARCH	19,064	185,398	204,462	193,368	•	11,094
10203 AGRICULTURAL EXPERIMENT STATION - HATCH ACT 10206 GRANTS FOR AGRICULTURAL RESEARCH - COMPETITIVE	44,523	766,995	811,518	811,274	•	244
10219 BIOTECHNOLOGY RISK ASSESSMENT RESEARCH	457,524	251,355	457,524	162,519	.*	295,005
10302 INITIATIVE FOR FUTURE AGRICULTURE AND FOOD SYSTEMS		65,540	251,355 65,540	45,446 494		205,909 65,046
10303 INTEGRATED PROGRAMS	-	162,145	162,145	. 86,914.	-	
10652 FORESTRY RESEARCH		10,000	10,000	6,135		3,865
	48					

					SCHEDU	<u>LE B-3</u>
	CONTINUED AND INITIAL	APPROPRIATION	TOTAL		APPROPI	RIATIONS
•	APPROPRIATIONS	ADJUSTMENTS	APPROPRIATIONS	EXPENDITURES	LAPSED	CONTINUED
10664 COOPERATIVE FORESTRY ASSISTANCE	209,961	230,000	439,961	254,059		185,902
12300 BASIC & APPLIED SCIENTIFIC RESEARCH	77,166	•	77,166	(19,398)	-	96,564
15608 FISH AND WILDLIFE MANAGEMENT ASSISTANCE	•	5,000	5,000	-	•	5,000
47041 ENGINEERING GRANTS 66001 AIR POLLUTION CONTROL PROGRAM SUPPORT	0.004	115,040	115,040	87,395		27,645
66500 ENVIRONMENTAL PROTECTION - CONSOLIDATED RESEARCH	9,884 184,561	127,458	9,884 312,019	1,236 129,213	•	8,648
66606 SURVEYS, STUDIES, INVESTIGATIONS & SPECIAL PURPOSE	75,012	166,300	241,312	143,165	:	182,806 98,147
66700 CONSOLIDATED PESTICIDE ENFORCEMENT MONITORING	36,033	5,000	41,033	9,601	-	31,432
93273 ALCOHOL RESEARCH PROGRAMS	-	2,000	2,000	2,000	-	- 1,102
93283 CDC - INVESTIGATIONS AND TECHNICAL ASSISTANCE	380,187	405,449	785,636	346,597	-	439,039
93856 MICROBIOLOGY & INFECTIOUS DISEASE RESEARCH AGENCY TOTAL	29,418		29,418	29,418		-
AGENCY IOIAL	2,139,189	3,051,743	5,190,932	2,645,027	-	2,545,905
DEPARTMENT OF PUBLIC HEALTH	•					
10557 SPECIAL SUPPLEMENT NUTRITION PROGRAM - WIC	7,234,097	35,497,151	42,731,248	34,485,448	_	8,245,800
10559 SUMMER FOOD SERVICE PROGRAM FOR CHILDREN	24,000	25,066	49,066	26,407	-	22,659
10561 STATE MATCHING GRANT FOR FOOD STAMPS	174,298	520,082	694,380	654,986	•	39,394
14900 LEAD-BASED PAINT HAZARD CONTROL PROGRAM	1,123	<u>.</u>	1,123	1,123	-	-
20600 STATE AND COMMUNITY HIGHWAY SAFETY 66007 AIR POLLUTION CONTROL - AMBIENT AIR/SOURCE EMISSION DATA	87,367	70,000	157,367	28,604	-	128,763
66032 STATE INDOOR RADON GRANTS	5,130 33,763	92,194 209,781	97,324 243,544	93,727 191,647		3,597
66432 PUBLIC WATER SYSTEM SUPERVISION	285,418	1,421,716	1,707,134	1,360,640	-	51,897 346,494
66468 DRINKING WATER STATE REVOLVING LOAN FUND	9,906,194	2,414,621	12,320,815	2,097,177	-	10,223,638
66472 BEACH MONITORING AND NOTIFICATION PROGRAM	-	16,836	16,836	1,843	-	14,993
66606 SURVEYS, STUDIES, INVESTIGATIONS & SPECIAL PURPOSE		20,000	20,000	10,000	-	10,000
66701 TOXIC SUBSTANCES COMPLIANCE MONITORING	66,904	226,730	293,634	224,281	-	69,353
66707 TSCA TITLE IV - CERTIFY LEAD-BASED PAINT PROFESSIONALS 66951 ENVIRONMENTAL EDUCATION GRANTS	106,049	344,000 18,360	450,049	317,151	-	132,898
93000 VARIOUS PROGRAMS	20,473	(20,473)	18,360	6,572	•,	11,788
93003 PUBLIC HEALTH AND SOCIAL SERVICES EMERGENCY FUND	20,475	1,569,336	1,569,336	15,032	-	1,554,304
93110 MATERNAL AND CHILD HEALTH	210,749	290,646	501,395	219,827	÷	281,568
93116 TUBERCULOSIS CONTROL PROGRAM	862,350	960,947	1,823,297	938,300	-	884,997
93126 RAPE PREVENTION AND EDUCATION		500,373	500,373	18,361		482,012
93127 EMERGENCY MEDICAL SERVICES FOR CHILDREN 93130 PRIMARY CARE SERVICES PLANNING	140,286	121 200	140,286	125,310	-	14,976
93161 TOXIC SUBSTANCES AND DISEASE REGISTRY	352,548 188,288	121,209 380,392	473,757 56 8 ,680	207,767 417,432	-	265,990 151,248
93165 GRANTS FOR STATE LOAN REPAYMENT	636,570	294,500	931,070	210,996	-	720,074
93197 CHILDHOOD LEAD POISONING PREVENTION PROJECT - STATE/LOCAL	215,387	769,681	985,068	875,295	-	109,773
93235 ABSTINENCE EDUCATION	129,397	165,242	294,639	121,652	• -	172,987
93251 UNIVERSAL NEWBORN HEARING SCREENING		199,217	199,217	116,889	-	82,328
93268 IMMUNIZATION GRANTS 93283 CDC - INVESTIGATIONS AND TECHNICAL ASSISTANCE	3,101,915	2,667,102	5,769,017	3,102,744	-	2,666,273
93576 REFUGEE & ENTRANT ASSISTANCE - DISCRETIONARY GRANTS	3,933,355 23,593	20,457,495 85,138	24,390,850 108,731	6,213,099 83,164	-	18,177,751 25,567
93667 SOCIAL SERVICES BLOCK GRANT	512,329	644,300	1,156,629	658,956	-	497,673
93777 CERTIFICATION OF HEALTH CARE PROVIDERS & SUPPLIERS	1,686,264	4,101,400	5,787,664	3,963,574	-	1,824,090
93913 GRANTS FOR OPERATION OF OFFICES FOR RURAL HEALTH	20,923	-	20,923		-	20,923
93917 HIV CARE FORMULA GRANTS	20,040,071	14,069,172	34,109,243	10,625,864	•	23,483,379
93919 STATE-BASED BREAST & CERVICAL CANCER EARLY DETECTION 93940 HIV PREVENTION ACTIVITIES - HEALTH DEPARTMENT BASED	633,921	1,648,067	2,281,988	1,010,511	-	1,271,477
93942 LYME DISEASE RESEARCH AND TREATMENT	3,674,198 443,656	7,182,749 500,000	10,856,947 943,656	7,016,988 483,560	-	3,839,959 460,096
93944 HIV/AIDS SURVEILLANCE	450,379	709,724	1,160,103	695,591	-	464,512
93945 CHRONIC DISEASE PREVENTION AND HEALTH PROMOTION	657,306	636,676	1,293,982	446,739	-	847,243
93977 PREVENTIVE HEALTH SERVICES - STD	732,943	521,528	1,254,471	1,176,657	-	77,814
93988 STATE-BASED DIABETES CONTROL PROGRAMS 93991 PREVENTIVE HEALTH & HEALTH SERVICES BLOCK GRANT	128,842	247,930	376,772	189,854	-	186,918
93991 PREVENTIVE HEALTH & HEALTH SERVICES BLOCK GRANT 93994 MATERNAL AND CHILD HEALTH SERVICES BLOCK GRANT	1,382,037 1,384,030	2,732,545 5,018,559	4,114,582 6,402,589	2,299,188 4,951,267	-	1,815,394
99125 OTHER FEDERAL ASSISTANCE	1,206,063	3,901,256	5,107,319	2,381,650	-	1,451,322 2,725,669
AGENCY TOTAL	60,692,216	111,231,248	171,923,464	88,065,873	-	83,857,591
		•	•			, ,
OFFICE OF HEALTH CARE ACCESS						
93000 VARIOUS PROGRAMS	662,333	-	662,333	386,145	•	276,188
93779 HEALTH CARE FINANCE RESEARCH/DEMONSTRATION/EVALUATION AGENCY TOTAL	50,000 712,333	•	50,000	50,000	-	227 100
AGENCI IOIAL	/12,555	•	712,333	436,145	•	276,188
DEPARTMENT OF MENTAL RETARDATION					*	
84027 SPECIAL EDUCATION - STATE GRANTS	10,804	1,000,000	1,010,804	1,006,985	-	3,819
84181 GRANTS FOR INFANTS AND FAMILIES WITH DISABILITIES	318,378	4,083,368	4,401,746	4,011,659		390,087
84326 SPECIAL ED TECH ASSISTANCE/DISSEMINATION TO IMPROVE RESULTS	-	83,195	83,195	-	•	83,195
93630 DEVELOPMENTAL DISABILITIES - BASIC SUPPORT AND ADVOCACY	421,855	702,712	1,124,567	725,856	-	398,711
93667 SOCIAL SERVICES BLOCK GRANT AGENCY TOTAL	I,394,241 2,145,278	3,015,252 8,884,527	4,409,493 11, 029,80 5	3,100,803 8,845,303	-	1,308,690
AGENCI IVIAL	4,143,4/8	0,004,34/	11,027,003	0,043,343	•	2,184,502
DEPARTMENT OF MENTAL HEALTH					•	
14235 SUPPORTIVE HOUSING PROGRAM	1,718,726	-	1,718,726	1,376,917		341,809
14238 SHELTER PLUS CARE	16,365,539	1,475,340	17,840,879	3,942,777		13,898,102
16579 BYRNE FORMULA GRANT PROGRAM	35,617	378,096	413,713	378,672		35,041
83539 CRISIS COUNSELING		633,524	633,524	633,523	. •	.1
84034 PUBLIC LIBRARY SERVICES	1,021	•	1,021	1,018	•	21 506
93000 VARIOUS PROGRAMS 93003 PUBLIC HEALTH AND SOCIAL SERVICES EMERGENCY FUND	49,264	1,718,000	49,264 1,718,000	27,758 1,209,310		21,506 508,690
93119 GRANTS FOR TECHNICAL ASSISTANCE	196,576	-,,,,,,,,,,	196,576	70,269		126,307
93125 MENTAL HEALTH PLANNING AND DEMONSTRATION PROJECTS	49,630	(10,939)	38,691	3	-	38,688
93148 COOPERATIVE AGREEMENTS PROGRAM - HOMELESS INDIVIDUALS	71,762	4,515	76,277	(63,886)		140,163
93150 ASSISTANCE IN TRANSITION FROM HOMELESSNESS (PATH)	62,658	476,000	538,658	459,334		<u>7</u> 9,324

·	CONTINUED					
	AND INITIAL	APPROPRIATION	TOTAL		APPROPRI	
•	APPROPRIATIONS	ADJUSTMENTS	APPROPRIATIONS	EXPENDITURES	LAPSED	CONTINUED
93230 CONSOLIDATED KNOWLEDGE DEVELOPMENT & APPLICATION	8,375,807	6,290,445	14,666,252	7,799,310		6,866,942
93238 COOPERATIVE AGREEMENTS FOR STATE TREATMENT OUTCOMES 93242 MENTAL HEALTH RESEARCH GRANTS	656,090 2 97,673	448,248	656,090 745,921	264,718 297,673	•	391,372
93630 DEVELOPMENTAL DISABILITIES - BASIC SUPPORT AND ADVOCACY	1,332	- 440,240	1,332	297,073		448,248 1,332
93667 SOCIAL SERVICES BLOCK GRANT	577,032	2,409,740	2,986,772	2,541,328		445,444
93891 ALCOHOL RESEARCH CENTER GRANTS	45,988	55,492	101,480	57,685	-	43,795
93958 COMMUNITY MENTAL HEALTH SERVICES BLOCK GRANT 93959 SUBSTANCE ABUSE PREVENTION & TREATMENT BLOCK GRANT	2,847,250 8,725,956	4,626,918	7,474,168	4,749,226	-	2,724,942
93992 ALCOHOL/DRUG ABUSE MENTAL HEALTH SERVICES BLOCK GRANT	540	16,793,393	25,519,349 540	16,811,779	-	8,707,570 540
AGENCY TOTAL	40,078,461	35,298,772	75,377,233	40,557,414	_	34,819,819
						7. 7
DEPARTMENT OF SOCIAL SERVICES						
10551 FOOD STAMPS 10561 STATE MATCHING GRANT FOR FOOD STAMPS	2,843,295	1,723,554	4,566,849	949,741	-	3,617,108
10568 EMERGENCY FOOD ASSISTANCE PROGRAM	1,335,051 6,375	2,857,795 417,588	4,192,846 423,963	1,808,577 . 275,209	-	2,384,269 148,754
10570 NUTRITION PROGRAM FOR THE ELDERLY	391,558	2,299,115	2,690,673	2,480,841	•	209,832
14170 CONGREGATE HOUSING SERVICES PROGRAM	162,632	252,299	414,931	199,484	-	215,447
14231 EMERGENCY SHELTER GRANTS PROGRAM 14241 HOUSING OPPORTUNITIES FOR PERSONS WITH AIDS	190,030	1,029,000	1,219,030	1,151,829	•	67,201
14856 LOWER INCOME HOUSING ASSISTANCE SEC 8 MODERATE REHAB	656,200 242,410	1,060,000 339,951	1,716,200 582,361	1,244,116 339,410	-	472,084 242,951
14871 SECTION 8 HOUSING CHOICE VOUCHERS	14,815,088	54,562,787	69,377,875	32,451,490	-	36,926,385
17235 SENIOR COMMUNITY SERVICE EMPLOYMENT	1,935	958,502	960,437	959,417	•	1,020
81042 WEATHERIZATION ASSISTANCE FOR LOW-INCOME PERSONS 83516 DISASTER ASSISTANCE	2,566,275	2,537,924	5,104,199	2,174,077	-	2,930,122
83539 CRISIS COUNSELING	108,120	32,740	108,120 32,740	108,120	-	22.740
84126 REHABILITATION SERVICES - VOCATIONAL REHAB GRANTS	6,412,333	16,379,775	22,792,108	17,004,216	-	32,740 5,787,892
84132 CENTERS FOR INDEPENDENT LIVING	8	· · -	8	-	-	8
84169 INDEPENDENT LIVING - STATE GRANTS	113,024	252,944	365,968	246,399	-	119,569
84187 SUPPORTED EMPLOYMENT SERVICES - SEVERE HANDICAPS 84224 ASSISTIVE TECHNOLOGY	438,389 704,459	352,565	790,954	460,270	-	330,684
84265 STATE VOCATIONAL REHABILITATION UNIT IN-SERVICE TRAINING	6,751	314,969 54,340	1,019,428 61,091	395,206 39,783	-	624,222 21,308
93041 AGING PROGRAMS - TITLE VII CHAPTER 3 - PREVENTION OF ABUSE	55,005	40,830	95,835	62,716	-	33,119
93043 AGING PROGRAMS - TITLE III PART F - PREVENT DISEASE	157,580	264,828	422,408	278,232	-	144,176
93044 AGING PROGRAMS - TITLE III PART B - SUPPORT SERVICES 93045 AGING PROGRAMS - TITLE III PART C - NUTRITION SERVICES	1,611,684	4,583,724	6,195,408	4,396,322	-	1,799,086
93048 AGING PROGRAMS - TITLE IV - TRAIN/RESEARCH/DISCRETIONARY	2,681,808 158,992	7,384,472 234,000	10,066,280 392,992	7,063,430 218,709	•	3,002,850 174,283
93052 FAMILY CAREGIVER SUPPORT	1,509,874	1,696,988	3,206,862	1,659,395		1,547,467
93110 MATERNAL AND CHILD HEALTH	117,704	100,000	217,704	71,199	-	146,505
93563 CHILD SUPPORT ENFORCEMENT 93566 REFUGEE AND ENTRANT ASSISTANCE - STATE	1,866,688	(52,530)	1,814,158	109,526	-	1,704,632
93568 LOW-INCOME HOME ENERGY ASSISTANCE	1,313,715 10,240,694	1,518,666 35,885,510	2,832,381 46,126,204	2,472,976 37,485,004	=	359,405 8,641,200
93569 COMMUNITY SERVICES BLOCK GRANT	1,299,315	7,673,236	8,972,551	7,382,779	-	1,589,772
93570 COMMUNITY SERVICES BLOCK GRANT - DISCRETIONARY AWARDS	30,000	22,000	52,000	30,000	-	22,000
93585 EMPOWERMENT ZONES PROGRAM 93595 WELFARE REFORM RESEARCH, EVALUATION & STUDIES	496,344	-	496,344	165,448	-	330,896
93597 GRANTS FOR ACCESS & VISITATION PROGRAMS	588,171 32,724	110,105	588,171 142,829	578,905 104,147	•	9,266
93600 HEAD START	172,119	200,000	372,119	128,134	-	38,682 243,985
93647 SOCIAL SERVICES RESEARCH & DEMONSTRATION	144,973	250,000	394,973	292,014	-	102,959
93667 SOCIAL SERVICES BLOCK GRANT 93671 FAMILY VIOLENCE PREVENTION & SERVICES	13,592,838	37,690,944	51,283,782	44,219,484	-	7,064,298
93768 COMPETITIVE EMPLOYMENT OF PEOPLE WITH DISABILITIES	1,421,859 584,284	1,261,696 500,000	2,683,555 1,084,284	1,323,312 310,131	•	1,360,243
93778 MEDICAL ASSISTANCE PROGRAM		80,293,063	80,293,063	80,262,985	-	774,153 30,078
93779 HEALTH CARE FINANCE RESEARCH/DEMONSTRATION/EVALUATION	390,792	1,089,013	1,479,805	506,171	-	973,634
93917 HIV CARE FORMULA GRANTS 93994 MATERNAL AND CHILD HEALTH SERVICES BLOCK GRANT	400,000	6,800,000	7,200,000	7,171,908	-	28,092
96001 SOCIAL SECURITY - DISABILITY INSURANCE	11,827 5,058,882	607,642 10,698,527	619,469 15,757,409	591,077 15,062,061	-	28,392
96008 SSA - BENEFITS PLANNING, ASSISTANCE & OUTREACH	188,818	199,374	388,192	69,437	-	695,348 318,755
99136 OIL COMPANY OVERCHARGE RECOVERIES	1,202,559	-	1,202,559	16	-	1,202,543
AGENCY TOTAL	76,323,182	284,477,936	360,801,118	274,303,703	-	86,497,415
DEPARTMENT OF EDUCATION						
10553 SCHOOL BREAKFAST PROGRAM	2,193,654	11,225,457	13,419,111	10,373,713		2 045 200
10555 NATIONAL SCHOOL LUNCH PROGRAM	9,551,261	49,009,621	58,560,882	49,650,174	•	3,045,398 8,910,708
10556 SPECIAL MILK PROGRAM FOR CHILDREN	62,433	573,646	636,079	464,779	-	171,300
10558 CHILD AND ADULT CARE FOOD PROGRAM 10559 SUMMER FOOD SERVICE PROGRAM FOR CHILDREN	3,613,326	9,065,908	12,679,234	10,241,914	•	2,437,320
10560 STATE ADMINISTRATIVE EXPENSES FOR CHILD NUTRITION	1,111,720 108,140	3,213,010 921,747	4,324,730 1,029,887	2,319,119	-	2,005,611
10574 TEAM NUTRITION GRANTS	236,051	198,656	434,707	1,034,624 267,872	-	(4,737) 166,835
17249 EMPLOYMENT SERVICES & JOB TRAINING	1,089,000		1,089,000	647,129	-	441,871
47076 EDUCATION AND HUMAN RESOURCES	23,104	-	23,104	23,104		-
84002 ADULT EDUCATION - STATE GRANT PROGRAM 84010 TITLE I GRANTS TO LOCAL EDUCATIONAL AGENCIES	1,859,907	6,124,380	7,984,287	7,144,351	-	839,936
84011 MIGRANT EDUCATION - BASIC STATE GRANT PROGRAM	6,691,023 705,120	85,080,513 3,001,644	91,771,536 3,706,764	75,550,340 2,614,558	•	16,221,196 1,092,206
84013 TITLE I PROGRAM FOR NEGLECTED AND DELINQUENT CHILDREN	195,786	1,000,624	1,196,410	1,116,705	•	79,705
84021 INTERNATIONAL OVERSEAS GROUP PROJECTS ABROAD	•	64,000	64,000	25,000	-	39,000
84027 SPECIAL EDUCATION - STATE GRANTS 84048 VOCATIONAL EDUCATION - BASIC GRANTS TO STATES	8,851,872	77,271,217	86,123,089	69,027,534	-	17,095,555
84063 PELL GRANT PROGRAM	. 920,641 18,327	9,025,544 494,768	9,946,185 513,095	8,913,399 509,691	•	1,032,786
84126 REHABILITATION SERVICES - VOCATIONAL REHAB GRANTS	25,000	27,287	513,095	25,000		3,404 27,287
84162 IMMIGRANT EDUCATION	185,950	1,260,224	1,446,174	1,305,191		140,983
84173 SPECIAL EDUCATION - PRESCHOOL GRANTS 84184 DRUG-ERFE SCHOOLS AND COMMUNITIES MATIONAL PROCESSAGE	1,500,351	4,987,395	6,487,746	4,852,357	-	1,635,389
84184 DRUG-FREE SCHOOLS AND COMMUNITIES - NATIONAL PROGRAMS 84185 BYRD HONORS SCHOLARSHIPS	•	500,000 478 500	500,000	500,000	-	-
84186 SAFE AND DRUG-FREE SCHOOLS - STATE GRANTS	638,066	478,500 3,487,197	478,500 4,125,263	478,500 3,354,011	-	771,252
	50	, , ,	,,	-, ',011		

	CONTINUED					
•	AND INITIAL	APPROPRIATION	TOTAL		APPROPRIATIO	
RAIDA DU BICULAL EDUCATION CURDONT CEDUCES	APPROPRIATIONS	ADJUSTMENTS	APPROPRIATIONS	EXPENDITURES	LAPSED CONT	TINUED
84194 BILINGUAL EDUCATION SUPPORT SERVICES 84196 EDUCATION OF HOMELESS CHILDREN AND YOUTH	22,873	100,000	122,873	49,622	-	73,251
84213 EVEN START - STATE EDUCATIONAL AGENCIES	32,842 134,258	353,444 2,218,610	386,286 2,352,868	295,604 2,090,278	•	90,682
84215 FUND FOR THE IMPROVEMENT OF EDUCATION	790,414	882,554	1,672,968	1,121,620		262,590 551,348
84216 CAPITAL EXPENSES	58	102,255	102,313	100,527	•	1,786
84243 TECH-PREP EDUCATION	245,045	869,581	1,114,626	781,402	- :	333,224
84276 GOALS 2000 84278 SCHOOL TO WORK OPPORTUNITIES	2,007,553	(190,219)	1,817,334	1,614,922	- :	202,412
84281 EISENHOWER PROFESSIONAL DEVELOPMENT	552,037 676,599	1,651,000 4,206,708	2,203,037	2,132,729	•	70,308
84282 CHARTER SCHOOLS	263,630	321,117	4,883,307 584,747	3,515,320 317,332		367,987
84293 FOREIGN LANGUAGES ASSISTANCE	365	-	365	365	•	267,415
84298 INNOVATIVE EDUCATION PROGRAM STRATEGIES	747,155	4,394,470	5,141,625	4,137,768	1,4	003,857
84314 EVEN START - STATEWIDE FAMILY LITERACY PROGRAM	298,044.	•	298,044	198,004	-	100,040
84318 TECHNOLOGY LITERACY CHALLENGE	4,059,194	109,093	4,168,287	3,110,032	- 1,0	058,255
84323 SPECIAL EDUCATION - GRANTS FOR CHILDREN WITH DISABILITIES 84326 SPECIAL ED TECH ASSISTANCE/DISSEMINATION TO IMPROVE RESULTS	555,948	920,000	1,475,948	672,062		803,886
84330 ADVANCED PLACEMENT INCENTIVE PROGRAM	217,555	374,106 473,689	374,106 691,244	189,973 512,846		184,133
84332 COMPREHENSIVE SCHOOL REFORM DEMONSTRATION	2,068,663	2,607,802	4,676,465	2,746,597		178,398 929,868
84336 TEACHER QUALITY ENHANCEMENT GRANTS	1,292,751	813,849	2,106,600	935,123	-	171,477
84338 READING EXCELLENCE	-	13,760,966	13,760,966	277,961		483,005
84340 CLASS SIZE REDUCTION	1,427,525	15,362,793	16,790,318	15,169,523	- 1,6	620,795
84348 TITLE I ACCOUNTABILITY GRANT 84349 EARLY CHILDHOOD EDUCATION PROFESSIONAL DEVELOPMENT	98,906	2,230,719	2,329,625	2,095,229		234,396
84350 CLASS SIZE REDUCTION PROGRAM	29,657	1,540,000 1,253,966	1,540,000 1,283,623	494,807 796,180		045,193
84352 SCHOOL RENOVATION IDEA AND TECHNOLOGY GRANTS PROGRAM		9,814,960	9,814,960	740,353		487,443 074,607
93576 REFUGEE & ENTRANT ASSISTANCE - DISCRETIONARY GRANTS		387,706	387,706	225,000		162,706
93938 SUPPORT SCHOOL HEALTH EDUCATION TO PREVENT AIDS	112,997	. 344,991	457,988	275,190		182,798
94004 LEARN & SERVE AMERICA - SCHOOL/COMMUNITY BASED PROGRAMS	4,058	213,465	217,523	132,428		85,095
99125 OTHER FEDERAL ASSISTANCE AGENCY TOTAL	107,853	115,914	223,767	40,328		183,439
AGENCI TOTAL	55,326,712	332,244,877	387,571,589	295,208,190	- 92,3	363,399
BOARD OF EDUCATION AND SERVICES FOR THE BLIND						
84126 REHABILITATION SERVICES - VOCATIONAL REHAB GRANTS	1,153,739	2,680,538	3,834,277	2,629,968	- 1.5	204,309
84169 INDEPENDENT LIVING - STATE GRANTS	38,793	44,637	83,430	40,330	•	43,100
84177 REHAB - INDEPENDENT LIVING FOR OLDER, BLIND INDIVIDUALS	165,478	287,108	452,586	222,946	- 2	229,640
84187 SUPPORTED EMPLOYMENT SERVICES - SEVERE HANDICAPS 84265 STATE VOCATIONAL REHABILITATION UNIT IN-SERVICE TRAINING	75,032	62,217	137,249	57,409	•	79,840
93667 SOCIAL SERVICES BLOCK GRANT	6,515 15,310	19,975 86,192	26,490 101,502	26,490 82,804	•	10 (00
AGENCY TOTAL	1,454,867	3,180,667	4,635,534	3,059,947		18,698 575,587
	, ,	-,,	,,,,,,,,,,,,,,,,,,,,,,,,,,,,,,,,,,,,,,,	2,025,517	-,-	373,507
COMMISSION ON THE DEAF AND HEARING IMPAIRED				•		
93667 SOCIAL SERVICES BLOCK GRANT	58,080	300,990	359,070	228,386		130,684
AGENCY TOTAL	58,080	300,990	359,070	228,386	- 1	130,684
STATE LIBRARY						
45024 PROMOTION OF THE ARTS - GRANTS TO ORGANIZATIONS/INDIVIDUALS	3,150		3,150		•	3,150
45025 PROMOTION OF THE ARTS - PARTNERSHIP AGREEMENTS	219,097	559,500	778,597	612,898	- 1	165,699
45149 PROMOTION OF THE HUMANITIES - PRESERVATION AND ACCESS	(5,899)	196,500	190,601	153,487	•	37,114
45310 STATE LIBRARY PROGRAM 84034 PUBLIC LIBRARY SERVICES	1,246,692	1,900,321	3,147,013	1,885,690	- 1,2	261,323
84154 PUBLIC LIBRARY CONSTRUCTION & TECHNOLOGY ENHANCEMENT	1,075 167,233	•	1,075 167,233	•	- 	1,075 167,233
84167 LIBRARY LITERACY PROGRAM	13,083		13,083			13,083
84276 GOALS 2000	12,008	-	12,008	12,008	-	
89003 NATIONAL HISTORICAL PUBLICATIONS & RECORDS GRANT	4,045	68,197	72,242	36,904	•	35,338
93667 SOCIAL SERVICES BLOCK GRANT	38,625	67,905	106,530	88,109	•	18,421
AGENCY TOTAL	1,699,109	2,792,423	4,491,532	2,789,096	- 1,7	702,436
DEPARTMENT OF HIGHER EDUCATION						
17250 JOB TRAINING PARTNERSHIP	1,575		1,575	1,575		-
45129 PROMOTION OF THE HUMANITIES	16,205	•	16,205	16,205	-	-
64124 ALL - VOLUNTEER FORCE EDUCATIONAL ASSISTANCE	140,764	201,321	342,085	190,042		152,043
84002 ADULT EDUCATION - STATE GRANT PROGRAM 84048 VOCATIONAL EDUCATION - BASIC GRANTS TO STATES	-	10,000	10,000	-	•	10,000
84069 LEVERAGING EDUCATIONAL ASSISTANCE PARTNERSHIP	-	60,000 715,801	60,000 715,801	59,999 715,801	•	I
84123 LAW-RELATED EDUCATION		5,000	5,000	715,001	•	5,000
84173 SPECIAL EDUCATION - PRESCHOOL GRANTS	-	10,000	10,000		-	10,000
84185 BYRD HONORS SCHOLARSHIPS	28,445	478,500	506,945	470,375	-	36,570
84281 EISENHOWER PROFESSIONAL DEVELOPMENT	479,789	709,329	1,189,118	566,987		622,131
84323 SPECIAL EDUCATION - GRANTS FOR CHILDREN WITH DISABILITIES 84334 GAINING EARLY AWARENESS/READINESS FOR UNDERGRAD PROGRAM	1 664 002	23,300	23,300	3,613		19,687
84336 TEACHER QUALITY ENHANCEMENT GRANTS	1,564,002 2,500	2,165,228 83,333	3,729,230 85,833	1,801,381 2,500		927,849 83,333
84350 CLASS SIZE REDUCTION PROGRAM	2,500	253,000	253,000	2,500		253,000
94003 STATE COMMISSION	368,340	(60,664)	307,676	157,748		149,928
94004 LEARN & SERVE AMERICA - SCHOOL/COMMUNITY BASED PROGRAMS	121,418	(22,418)	•	61,317		37,683
94006 AMERICORPS	2,749,447	2,320,581	5,070,028	2,449,707		620,321
94007 PLANNING & PROGRAM DEVELOPMENT GRANTS	12,933	40.000	12,933			12,933
94009 TRAINING AND TECHNICAL ASSISTANCE 94013 VOLUNTEERS IN SERVICE TO AMERICA - VISTA	190,193 70,133	40,900 (70,133)	231,093	29,183	. 2	201,910
AGENCY TOTAL	5,745,744	6,923,078	12,668,822	6,526,433	- 6.1	142,389
	,		, , -	-,,		
CHARTER OAK STATE COLLEGE						
84032 FEDERAL FAMILY EDUCATION LOANS	-	144,915	. 144,915	144,915	•	•
84063 PELL GRANT PROGRAM	1,639	91,494	93,133	93,133	•	-
AGENCY TOTAL	1,639	236,409	238,048	238,048	<u>-</u>	

Page		CONTINUED					
SEPARTMENTO OF CORRECTION			•	TOTAL	EVDENDITHDES		
MAY DITTER RESEARCE LEVALATION AND DEVALOPMENT PRODECT 1,000 1,000 1,000 1,000 1,000 1,000 1,000 1,000 1,000 1,000 1,000 1,000 1,000 1,000 1,000 1,000 1,000 1,000 1,000 1,000 1,000 1,000 1,000 1,000 1,000 1,000 1,000 1,000 1,000 1,000 1,000 1,000 1,000 1,000 1,000 1,000 1,000 1,000 1,000 1,000 1,000 1,000 1,000 1,000 1,000 1,000 1,000 1,000 1,000 1,000 1,000 1,000 1,000 1,000 1,000 1,000 1,000 1,000 1,000 1,000 1,000 1,000 1,000 1,000 1,000 1,000 1,000 1,000 1,000 1,000 1,000 1,000 1,000 1,000 1,000 1,000 1,000 1,000 1,000 1,000 1,000 1,000 1,000 1,000 1,000 1,000 1,000 1,000 1,000 1,000 1,000 1,000 1,000 1,000 1,000 1,000 1,000 1,000 1,000 1,000 1,000 1,000 1,000 1,000 1,000 1,000 1,000 1,000 1,000 1,000 1,000 1,000 1,000 1,000 1,000 1,000 1,000 1,000 1,000 1,000 1,000 1,000 1,000 1,000 1,000 1,000 1,000 1,000 1,000 1,000 1,000 1,000 1,000 1,000 1,000 1,000 1,000 1,000 1,000 1,000 1,000 1,000 1,000 1,000 1,000 1,000 1,000 1,000 1,000 1,000 1,000 1,000 1,000 1,000 1,000 1,000 1,000 1,000 1,000 1,000 1,000 1,000 1,000 1,000 1,000 1,000 1,000 1,000 1,000 1,000 1,000 1,000 1,000 1,000 1,000 1,000 1,000 1,000 1,000 1,000 1,000 1,000 1,000 1,000 1,000 1,000 1,000 1,000 1,000 1,000 1,000 1,000 1,000 1,000 1,000 1,000 1,000 1,000 1,000 1,000 1,000 1,000 1,000 1,000 1,000 1,000 1,000 1,000 1,000 1,000 1,000 1,000 1,000 1,000 1,000 1,000 1,000 1,000 1,000 1,000 1,000 1,000 1,000 1,000 1,000 1,000 1,000 1,000 1,000 1,000 1,000 1,000 1,000 1,000 1,000 1,000 1,000 1,000 1,000 1,000 1,000 1,000 1,000 1,000 1,000 1,000 1,000 1,000 1,0	DEB DELETION OF CORDECTION	APPROPRIATIONS	ADJUSTMENTS	AFFROFRIATIONS	EXPENDITURES	LAPSED	CONTINUED
1979 SPINES FORMULA GRANT PROGRAM 1979 SPINES FORMULA GRANT PROGRAM 1970 SPINES 1150 SPINES			41 aaa			••	
1968 1969 1969 1969 1969 1969 1969 1969 1969 1969 1969 1969 1969 1969 1969 1969 1969 1969 1969 1969 1969 1969 1969 1969 1969 1969 1969 1969 1969 1969 1969 1969 1969 1969 1969 1969 1969 1969 1969 1969 1969 1969 1969 1969 1969 1969 1969 1969 1969 1969 1969 1969 1969 1969 1969 1969 1969 1969 1969 1969 1969 1969 1969 1969 1969 1969 1969 1969 1969 1969 1969 1969 1969 1969 1969 1969 1969 1969 1969 1969 1969 1969 1969 1969 1969 1969 1969 1969 1969 1969 1969 1969 1969 1969 1969 1969 1969 1969 1969 1969 1969 1969 1969 1969 1969 1969 1969 1969 1969 1969 1969 1969 1969 1969 1969 1969 1969 1969 1969 1969 1969 1969 1969 1969 1969 1969 1969 1969 1969 1969 1969 1969 1969 1969 1969 1969 1969 1969 1969 1969 1969 1969 1969 1969 1969 1969 1969 1969 1969 1969 1969 1969 1969 1969 1969 1969 1969 1969 1969 1969 1969 1969 1969 1969 1969 1969 1969 1969 1969 1969 1969 1969 1969 1969 1969 1969 1969 1969 1969 1969 1969 1969 1969 1969 1969 1969 1969 1969 1969 1969 1969 1969 1969 1969 1969 1969 1969 1969 1969 1969 1969 1969 1969 1969 1969 1969 1969 1969 1969 1969 1969 1969 1969 1969 1969 1969 1969 1969 1969 1969 1969 1969 1969 1969 1969 1969 1969 1969 1969 1969 1969 1969 1969 1969 1969 1969 1969 1969 1969 1969 1969 1969 1969 1969 1969 1969 1969 1969 1969 1969 1969 1969 1969 1969 1969 1969 1969 1969 1969 1969 1969 1969 1969 1969 1969 1969 1969 1969 1969 1969 1969 1969 1969 1969 1969 1969 1969 1969 1969 1969 1969 1969 1969 1969 1969 1969 1969 1969 1969 1969 1969 1969	· · · · · · · · · · · · · · · · · · ·		-	•	, .		
1999 IERDISTHALS JUSTANDER JUSTAND		2,003			•	:	
	16593 RESIDENTIAL SUBSTANCE ABUSE TREATMENT FOR STATE PRISONERS	15,265					•
1991 TITLE I PROGRAM FOR NEGLECTED AND DELPROLIDENT CHILDREN 16,151		-	•	12,040	3,592	-	8,448
1949 1940 1940 1940 1940 1940 1940 1940 1940 1940 1940 1940 1940 1940 1940 1940 1940 1940 1940 1940 1940 1940 1940 1940 1940 1940 1940 1940 1940 1940 1940 1940 1940 1940 1940 1940 1940 1940 1940 1940 1940 1940 1940 1940 1940 1940 1940 1940 1940 1940 1940 1940 1940 1940 1940 1940 1940 1940 1940 1940 1940 1940 1940 1940 1940 1940 1940 1940 1940 1940 1940 1940 1940 1940 1940 1940 1940 1940 1940 1940 1940 1940 1940 1940 1940 1940 1940 1940 1940 1940 1940 1940 1940 1940 1940 1940 1940 1940 1940 1940 1940 1940 1940 1940 1940 1940 1940 1940 1940 1940 1940 1940 1940 1940 1940 1940 1940 1940 1940 1940 1940 1940 1940 1940 1940 1940 1940 1940 1940 1940 1940 1940 1940 1940 1940 1940 1940 1940 1940 1940 1940 1940 1940 1940 1940 1940 1940 1940 1940 1940 1940 1940 1940 1940 1940 1940 1940 1940 1940 1940 1940 1940 1940 1940 1940 1940 1940 1940 1940 1940 1940 1940 1940 1940 1940 1940 1940 1940 1940 1940 1940 1940 1940 1940 1940 1940 1940 1940 1940 1940 1940 1940 1940 1940 1940 1940 1940 1940 1940 1940 1940 1940 1940 1940 1940 1940 1940 1940 1940 1940 1940 1940 1940 1940 1940 1940 1940 1940 1940 1940 1940 1940 1940 1940 1940 1940 1940 1940 1940 1940 1940 1940 1940 1940 1940 1940 1940 1940 1940 1940 1940 1940 1940 1940 1940 1940 1940 1940 1940 1940 1940 1940 1940 1940 1940 1940 1940 1940 1940 1940 1940 1940 1940 1940 1940 1940 1940 1940 1940 1940 1940 1940 1940 1940 1940 1940 1940 1940 1940 1940 1940 1940 1940 1940 1940 1940 1940 1940 1940 1940 1940 1940					•	•	•
1911 STATE BLOCK GRAPTS 9,11							
READ SERNIOWER PROFESSIONAL EVELLOMENTY 3,160 10,003 17,255 13,000 11,000 11,000 11,000 11,000 11,000 11,000 11,000 11,000 11,000 11,000 11,000 11,000 11,000 11,000 11,000 11,000 11,000 11,000 11,000 11,000 11,000 11,000 11,000 11,000 11,000 11,000 11,000 11,000 11,000 11,000 11,000 11,000 11,000 11,000 11,000 11,000 11,000 11,000 11,000 11,000 11,000 11,000 11,000 11,000 11,000 11,000 11,000 11,000 11,000 11,000 11,000 11,000 11,000 11,000 11,000 11,000 11,000 11,000 11,000 11,000 11,000 11,000 11,000 11,000 11,000 11,000 11,000 11,000 11,000 11,000 11,000 11,000 11,000 11,000 11,000 11,000 11,000 11,000 11,000 11,000 11,000 11,000 11,000 11,000 11,000 11,000 11,000 11,000 11,000 11,000 11,000 11,000 11,000 11,000 11,000 11,000 11,000 11,000 11,000 11,000 11,000 11,000 11,000 11,000 11,000 11,000 11,000 11,000 11,000 11,000 11,000 11,000 11,000 11,000 11,000 11,000 11,000 11,000 11,000 11,000 11,000 11,000 11,000 11,000 11,000 11,000 11,000 11,000 11,000 11,000 11,000 11,000 11,000 11,000 11,000 11,000 11,000 11,000 11,000 11,000 11,000 11,000 11,000 11,000 11,000 11,000 11,000 11,000 11,000 11,000 11,000 11,000 11,000 11,000 11,000 11,000 11,000 11,000 11,000 11,000 11,000 11,000 11,000 11,000 11,000 11,000 11,000 11,000 11,000 11,000 11,000 11,000 11,000 11,000 11,000 11,000 11,000 11,000 11,000 11,000 11,000 11,000 11,000 11,000 11,000 11,000 11,000 11,000 11,000 11,000 11,000 11,000 11,000 11,000 11,000 11,000 11,000 11,000 11,000 11,000 11,000 11,000 11,000 11,000 11,000 11,000 11,000 11,000 11,000 11,000 11,000 11,000 11,000 11,000 11,000 11,000 11,000 11,000 11,00				-	•	•	•
		-		•			
1911 FURBICULOSIS CONTROL PROGRAM 1,350 1,050 1,050 1,050 1,050 1,050 1,050 1,050 1,050 1,050 1,050 1,050 1,050 1,050 1,050 1,050 1,050 1,050 1,050 1,050 1,050 1,050 1,050 1,050 1,050 1,050 1,050 1,050 1,050 1,050 1,050 1,050 1,050 1,050 1,050 1,050 1,050 1,050 1,050 1,050 1,050 1,050 1,050 1,050 1,050 1,050 1,050 1,050 1,050 1,050 1,050 1,050 1,050 1,050 1,050 1,050 1,050 1,050 1,050 1,050 1,050 1,050 1,050 1,050 1,050 1,050 1,050 1,050 1,050 1,050 1,050 1,050 1,050 1,050 1,050 1,050 1,050 1,050 1,050 1,050 1,050 1,050 1,050 1,050 1,050 1,050 1,050 1,050 1,050 1,050 1,050 1,050 1,050 1,050 1,050 1,050 1,050 1,050 1,050 1,050 1,050 1,050 1,050 1,050 1,050 1,050 1,050 1,050 1,050 1,050 1,050 1,050 1,050 1,050 1,050 1,050 1,050 1,050 1,050 1,050 1,050 1,050 1,050 1,050 1,050 1,050 1,050 1,050 1,050 1,050 1,050 1,050 1,050 1,050 1,050 1,050 1,050 1,050 1,050 1,050 1,050 1,050 1,050 1,050 1,050 1,050 1,050 1,050 1,050 1,050 1,050 1,050 1,050 1,050 1,050 1,050 1,050 1,050 1,050 1,050 1,050 1,050 1,050 1,050 1,050 1,050 1,050 1,050 1,050 1,050 1,050 1,050 1,050 1,050 1,050 1,050 1,050 1,050 1,050 1,050 1,050 1,050 1,050 1,050 1,050 1,050 1,050 1,050 1,050 1,050 1,050 1,050 1,050 1,050 1,050 1,050 1,050 1,050 1,050 1,050 1,050 1,050 1,050 1,050 1,050 1,050 1,050 1,050 1,050 1,050 1,050 1,050 1,050 1,050 1,050 1,050 1,050 1,050 1,050 1,050 1,050 1,050 1,050 1,050 1,050 1,050 1,050 1,050 1,050 1,050 1,050 1,050 1,050 1,050 1,050 1,050 1,050 1,050 1,050 1,050 1,050 1,050 1,050 1,050 1,050 1,050 1,050 1,050 1,050 1,050 1,050	84331 GRANTS - INCARCERATED YOUTHFUL OFFENDERS	33,166			•		
Management Man		47,025	72,201	119,226	100,670	-	•
BOARD OF PAROLE		-		•	331,576	-	32,133
1979 EVANE FORMULA GRANT PROGRAM 1,660 11,667 11,667 11,667 14,772 ACREVO TOTAL 1,085 13,085 11,667 14,772 ACREVO TOTAL 1,085 1,085 1,165 1,165 1,165 1,165 1,165 1,165 1,165 1,165 1,165 1,165 1,165 1,165 1,165 1,165 1,165 1,165 1,165 1,165 1,165 1,165 1,165 1,165 1,165 1,165 1,165 1,165 1,165 1,165 1,165 1,165 1,165 1,165 1,165 1,165 1,165 1,165 1,165 1,165 1,165 1,165 1,165 1,165 1,165 1,165 1,165 1,165 1,165 1,165 1,165 1,165 1,165 1,165 1,165 1,165 1,165 1,165 1,165 1,165 1,165 1,165 1,165 1,165 1,165 1,165 1,165 1,165 1,165 1,165 1,165 1,165 1,165 1,165 1,165 1,165 1,165 1,165 1,165 1,165 1,165 1,165 1,165 1,165 1,165 1,165 1,165 1,165 1,165 1,165 1,165 1,165 1,165 1,165 1,165 1,165 1,165 1,165 1,165 1,165 1,165 1,165 1,165 1,165 1,165 1,165 1,165 1,165 1,165 1,165 1,165 1,165 1,165 1,165 1,165 1,165 1,165 1,165 1,165 1,165 1,165 1,165 1,165 1,165 1,165 1,165 1,165 1,165 1,165 1,165 1,165 1,165 1,165 1,165 1,165 1,165 1,165 1,165 1,165 1,165 1,165 1,165 1,165 1,165 1,165 1,165 1,165 1,165 1,165 1,165 1,165 1,165 1,165 1,165 1,165 1,165 1,165 1,165 1,165 1,165 1,165 1,165 1,165 1,165 1,165 1,165 1,165 1,165 1,165 1,165 1,165 1,165 1,165 1,165 1,165 1,165 1,165 1,165 1,165 1,165 1,165 1,165 1,165 1,165 1,165 1,165 1,165 1,165 1,165 1,165 1,165 1,165 1,165 1,165 1,165 1,165 1,165 1,165 1,165 1,165 1,165 1,165 1,165 1,165 1,165 1,165 1,165 1,165 1,165 1,165 1,165 1,165 1,165 1,165 1,165 1,165 1,165 1,165 1,165 1,165 1,165 1,165 1,165 1,165 1,165 1,165 1,165 1,165 1,165 1,165 1,165 1,165 1,165 1,165 1,165 1,165 1,165 1,16	AGENCY TOTAL	401,041	3,728,030	4,129,071	3,371,919	-	757,152
1979 EVANE FORMULA GRANT PROGRAM 1,660 11,667 11,667 11,667 14,772 ACREVO TOTAL 1,085 13,085 11,667 14,772 ACREVO TOTAL 1,085 1,085 1,165 1,165 1,165 1,165 1,165 1,165 1,165 1,165 1,165 1,165 1,165 1,165 1,165 1,165 1,165 1,165 1,165 1,165 1,165 1,165 1,165 1,165 1,165 1,165 1,165 1,165 1,165 1,165 1,165 1,165 1,165 1,165 1,165 1,165 1,165 1,165 1,165 1,165 1,165 1,165 1,165 1,165 1,165 1,165 1,165 1,165 1,165 1,165 1,165 1,165 1,165 1,165 1,165 1,165 1,165 1,165 1,165 1,165 1,165 1,165 1,165 1,165 1,165 1,165 1,165 1,165 1,165 1,165 1,165 1,165 1,165 1,165 1,165 1,165 1,165 1,165 1,165 1,165 1,165 1,165 1,165 1,165 1,165 1,165 1,165 1,165 1,165 1,165 1,165 1,165 1,165 1,165 1,165 1,165 1,165 1,165 1,165 1,165 1,165 1,165 1,165 1,165 1,165 1,165 1,165 1,165 1,165 1,165 1,165 1,165 1,165 1,165 1,165 1,165 1,165 1,165 1,165 1,165 1,165 1,165 1,165 1,165 1,165 1,165 1,165 1,165 1,165 1,165 1,165 1,165 1,165 1,165 1,165 1,165 1,165 1,165 1,165 1,165 1,165 1,165 1,165 1,165 1,165 1,165 1,165 1,165 1,165 1,165 1,165 1,165 1,165 1,165 1,165 1,165 1,165 1,165 1,165 1,165 1,165 1,165 1,165 1,165 1,165 1,165 1,165 1,165 1,165 1,165 1,165 1,165 1,165 1,165 1,165 1,165 1,165 1,165 1,165 1,165 1,165 1,165 1,165 1,165 1,165 1,165 1,165 1,165 1,165 1,165 1,165 1,165 1,165 1,165 1,165 1,165 1,165 1,165 1,165 1,165 1,165 1,165 1,165 1,165 1,165 1,165 1,165 1,165 1,165 1,165 1,165 1,165 1,165 1,165 1,165 1,165 1,165 1,165 1,165 1,165 1,165 1,165 1,165 1,165 1,165 1,165 1,165 1,165 1,165 1,165 1,165 1,165 1,165 1,165 1,165 1,165 1,165 1,16	BOARD OF PAROLE			٠			
99115 OFFIRE REDERAL ASSISTANCE 11,395 220 11,495 134,575 14,695 13,487 14,575 14,675 13,487 13,487 13,487 13,487 13,487 13,487 13,487 13,487 13,487 13,487 13,487 13,487 13,487 13,487 13,487 13,487 13,487 13,487 13,487 13,487 13,487 13,487 13,487 13,487 13,487 13,487 13,487 13,487 13,487 13,487 13,487 13,487 13,487 13,487 13,487 13,487 13,487 13,487 13,487 13,487 13,487 13,487 13,487 13,487 13,487 13,487 13,487 13,487 13,487 13,487 13,487 13,487 13,487 13,487 13,487 13,487 13,487 13,487 13,487 13,487 13,487 13,487 13,487 13,487 13,487 13,487 13,487 13,487 13,487 13,487 13,487 13,487 13,487 13,487 13,487 13,487 13,487 13,487 13,487 13,487 13,487 13,487 13,487 13,487 13,487 13,487 13,487 13,487 13,487 13,487 13,487 13,487 13,487 13,487 13,487 13,487 13,487 13,487 13,487 13,487 13,487 13,487 13,487 13,487 13,487 13,487 13,487 13,487 13,487 13,487 13,487 13,487 13,487 13,487 13,487 13,487 13,487 13,487 13,487 13,487 13,487 13,487 13,487 13,487 13,487 13,487 13,487 13,487 13,487 13,487 13,487 13,487 13,487 13,487 13,487 13,487 13,487 13,487 13,487 13,487 13,487 13,487 13,487 13,487 13,487 13,487 13,487 13,487 13,487 13,487 13,487 13,487 13,487 13,487 13,487 13,487 13,487 13,487 13,487 13,487 13,487 13,487 13,487 13,487 13,487 13,487 13,487 13,487 13,487 13,487 13,487 13,487 13,487 13,487 13,487 13,487 13,487 13,487 13,487 13,487 13,487 13,487 13,487 13,487 13,487 13,487 13,487 13,487 13,487 13,487 13,487 13,487 13,487 13,487 13,487 13,487 13,487 13,487 13,487 13,487 13,487 13,487 13,487 13,487 13,487 13,487 13,487 13,487 13,487 13,487 13,487 13,487 13,487 13,487 13,487 13,487 13,487 13,487 13,487 13,487 13,487 13,487 13,487 13,487 13,487 13,487 13,487 13,487 13,487 13,487 13,487 13,487 13,487 13,487 13,487 13,487 13,487 13,487 13,487 13,487 13,487 13,487 13,487 13,487 13,487 13,487 13,487 13,487 13,487 13,487 13,487 13,487 13,487 13,487 13,487 13,487 13,487 13,487 13,487 13,487 13,487 13,487 13,487 13,487 13,487 13,487 13,487 13,487 13,487 13,487 13,487 13,487 13,487 13,487 13,487 13,487 13,487 13,487 13,487 13,487		1 660	331 427	333.087	313 402		10 685
DEPARTMENT OF CHILDREN AND FAMILIES 1,145,958 1,145,958 1,145,958 1,145,958 1,145,958 1,145,958 1,145,958 1,145,958 1,145,958 1,145,958 1,145,958 1,145,958 1,145,958 1,145,958 1,145,958 1,145,958 1,145,958 1,145,958 1,145,958 1,145,958 1,145,958 1,145,958 1,145,958 1,145,958 1,145,958 1,145,958 1,145,958 1,145,958 1,145,958 1,145,958 1,145,958 1,145,958 1,145,958 1,145,958 1,145,958 1,145,958 1,145,958 1,145,958 1,145,958 1,145,958 1,145,958 1,145,958 1,145,958 1,145,958 1,145,958 1,145,958 1,145,958 1,145,958 1,145,958 1,145,958 1,145,958 1,145,958 1,145,958 1,145,958 1,145,958 1,145,958 1,145,958 1,145,958 1,145,958 1,145,958 1,145,958 1,145,958 1,145,958 1,145,958 1,145,958 1,145,958 1,145,958 1,145,958 1,145,958 1,145,958 1,145,958 1,145,958 1,145,958 1,145,958 1,145,958 1,145,958 1,145,958 1,145,958 1,145,958 1,145,958 1,145,958 1,145,958 1,145,958 1,145,958 1,145,958 1,145,958 1,145,958 1,145,958 1,145,958 1,145,958 1,145,958 1,145,958 1,145,958 1,145,958 1,145,958 1,145,958 1,145,958 1,145,958 1,145,958 1,145,958 1,145,958 1,145,958 1,145,958 1,145,958 1,145,958 1,145,958 1,145,958 1,145,958 1,145,958 1,145,958 1,145,958 1,145,958 1,145,958 1,145,958 1,145,958 1,145,958 1,145,958 1,145,958 1,145,958 1,145,958 1,145,958 1,145,958 1,145,958 1,145,958 1,145,958 1,145,958 1,145,958 1,145,958 1,145,958 1,145,958 1,145,958 1,145,958 1,145,958 1,145,958 1,145,958 1,145,958 1,145,958 1,145,958 1,145,958 1,145,958 1,145,958 1,145,958 1,145,958 1,145,958 1,145,958 1,145,958 1,145,958 1,145,958 1,145,958 1,145,958 1,145,958 1,145,958 1,145,958 1,145,958 1,145,958 1,145,958 1,145,958 1,145,958 1,145,958 1,145,958 1,145,958 1,145,958 1,145,958 1,145,958 1,145,958 1,145,958 1,145,958 1,		•	•	•	•		•
1923 DIVENNILE ACCOUNTABILITY INCENTIVE	AGENCY TOTAL	13,055	331,697	-			
1923 DIVENNILE ACCOUNTABILITY INCENTIVE	DEB (DOLLEN OF CAME DE CAME D						
1857 BYNNE FORMULA GRANT FROGRAM 1858 BOUNTILLE IR POCKAM FOR REGILECTED AND DELINQUENT CHILDREN 1958 SEPECIAL EDUCATION - 5TATE GRANTS 21,828 21,225 235,665 214,902 44,161 1869 WINCACTIONAL DELINCATION - 5TATE GRANTS 32,22 24,121 25,359,663 214,902 44,161 1869 WINCACTIONAL DELINCATION - 5TATE GRANTS 3,267 41,111 4,175 4,050 1,1367 5,267 1818 SART AND DRUG-PREE SCHOOLS - STATE GRANTS 5,267 11,111 20,841 11,367 5,267 1818 SART AND DRUG-PREE SCHOOLS - STATE GRANTS 5,267 11,111 20,841 11,367 3,267 1818 SART AND DRUG-PREE SCHOOLS - STATE GRANTS 5,267 11,111 20,841 11,367 3,267 1818 SART AND DRUG-PREE SCHOOLS - STATE GRANTS 5,267 11,111 20,841 11,367 3,267 1818 SART AND DRUG-PREE SCHOOLS - STATE GRANTS 5,267 11,111 20,841 11,367 3,273 1818 SART AND DRUG-PREE DELICATION ROORGAM STATEMENS 1,867 1,867 3,267 1,867 3,267 1918 SART AND DRUG-PREE PREE SCHOOLS - STATE GRANTS 5,267 1,867 3,267 1,867 3,267 1,867 3,267 1,867 3,267 1,867 3,267 1,867 3,267 1,867 1,867 1,867 1,867 1,867 1,867 1,867 1,867 1,867 1,867 1,867 1,867 1,867 1,867 1,867 1,867 1,867 1,867 1,867 1,867 1,867 1,867 1,867 1,867 1,867 1,867 1,867 1,867 1,867 1,867 1,867 1,867 1,867 1,867 1,867 1,867 1,867 1,867 1,867 1,867 1,867 1,867 1,867 1,867 1,867 1,867 1,867 1,867 1,867 1,867 1,867 1,867 1,867 1,867 1,867 1,867 1,867 1,867 1,867 1,867 1,867 1,867 1,867 1,867 1,867 1,867 1,867 1,867 1,867 1,867 1,867 1,867 1,867 1,867 1,867 1,867 1,867 1,867 1,867 1,867 1,867 1,867 1,867 1,867 1,867 1,867 1,867 1,867 1,867 1,867 1,867 1,867 1,867 1,867 1,867 1,867 1,867 1,867 1,867 1,867 1,867 1,867 1,867 1,867 1,867 1,867 1,867 1,867 1,867 1,867 1,867 1,867 1,867 1,867 1,867 1,867 1,8							
B401 TTILL I PROCRAM FOR NEGLECTED AND DELINQUENT CHILDREN 91,318 199,410 150,813 120,901 41,161 140,902 514,161 140,902 44,161 140,902 44,161 140,902 44,161 140,902 44,161 140,902 44,161 140,902 44,161 140,902 140,902 140,902 140,902 140,902 140,902 140,902 140,902 140,902 140,902 140,902 140,902 140,902 140,902 140,902 140,902 140,902 140,902 140,902 140,902 140,902 140,902 140,902 140,902 140,902 140,902 140,902 140,902 140,902 140,902 140,902 140,902 140,902 140,902 140,902 140,902 140,902 140,902 140,902 140,902 140,902 140,902 140,902 140,902 140,902 140,902 140,902 140,902 140,902 140,902 140,902 140,902 140,902 140,902 140,902 140,902 140,902 140,902 140,902 140,902 140,902 140,902 140,902 140,902 140,902 140,902 140,902 140,902 140,902 140,902 140,902 140,902 140,902 140,902 140,902 140,902 140,902 140,902 140,902 140,902 140,902 140,902 140,902 140,902 140,902 140,902 140,902 140,902 140,902 140,902 140,902 140,902 140,902 140,902 140,902 140,902 140,902 140,902 140,902 140,902 140,902 140,902 140,902 140,902 140,902 140,902 140,902 140,902 140,902 140,902 140,902 140,902 140,902 140,902 140,902 140,902 140,902 140,902 140,902 140,902 140,902 140,902 140,902 140,902 140,902 140,902 140,902 140,902 140,902 140,902 140,902 140,902 140,902 140,902 140,902 140,902 140,902 140,902 140,902 140,902 140,902 140,902 140,902 140,902 140,902 140,902 140,902 140,902 140,902 140,902 140,902 140,902 140,902 140,902 140,902 140,902 140,902 140,902 140,902 140,902 140,902 140,902 140,902 140,902 140,902 140,902 140,902 140,902 140,902 140,902 140,902 140,902 140,902 140,902 140,902 140,902 140,902 140,902 140,902 140,902 1						-	·
MACE					•	•	•
1968 WOCATIONAL EDUCATION - BASIC GRAINS TO STATES 342		•				-	
## 54F AND DRUG-RES CHICOLS - STATE GRANTS 9,23 11,111 20,044 1,367 2,257 2,258 1,258 2,258 2,258 2,258 2,258 2,258 2,258 2,258 2,258 2,258 2,258 2,258 2,258 2,258 2,258 2,258 2,258 2,258 2,258 2,258 2,258 2,258 2,258 2,258 2,258 2,258 2,258 2,258 2,258 2,258 2,258 2,258 2,258 2,258 2,258 2,258 2,258 2,258 2,258 2,258 2,258 2,258 2,258 2,258 2,258 2,258 2,258 2,258 2,258 2,258 2,258 2,258 2,258 2,258 2,258 2,258 2,258 2,258 2,258 2,258 2,258 2,258 2,258 2,258 2,258 2,258 2,258 2,258 2,258 2,258 2,258 2,258 2,258 2,258 2,258 2,258 2,258 2,258 2,258 2,258 2,258 2,258 2,258 2,258 2,258 2,258 2,258 2,258 2,258 2,258 2,258 2,258 2,258 2,258 2,258 2,258 2,258 2,258 2,258 2,258 2,258 2,258 2,258 2,258 2,258 2,258 2,258 2,258 2,258 2,258 2,258 2,258 2,258 2,258 2,258 2,258 2,258 2,258 2,258 2,258 2,258 2,258 2,258 2,258 2,258 2,258 2,258 2,258 2,258 2,258 2,258 2,258 2,258 2,258 2,258 2,258 2,258 2,258 2,258 2,258 2,258 2,258 2,258 2,258 2,258 2,258 2,258 2,258 2,258 2,258 2,258 2,258 2,258 2,258 2,258 2,258 2,258 2,258 2,258 2,258 2,258 2,258 2,258 2,258 2,258 2,258 2,258 2,258 2,258 2,258 2,258 2,258 2,258 2,258 2,258 2,258 2,258 2,258 2,258 2,258 2,258 2,258 2,258 2,258 2,258 2,258 2,258 2,258 2,258 2,258 2,258 2,258 2,258 2,258 2,258 2,258 2,258 2,258 2,258 2,258 2,258 2,258 2,258 2,258 2,258 2,258 2,258 2,258 2,258 2,258 2,258 2,258 2,258 2,258 2,258 2,258 2,258 2,258 2,258 2,258 2,258 2,258 2,258 2,258 2,258 2,258 2,258 2,258 2,258 2,258 2,258 2,258 2,258 2,258 2,258 2,258 2,258 2,258 2,258 2,258 2,258 2,258 2,258 2,258		•		-		_	
1,989 BNOVATIVE EDUCATION PROGRAM STRATEUIES 1,087 3,046 4,133 2,235 1,198 2,339 2,000 2,948 2,339 2,000 2,948 2,339 2,000 2,948 2,339 2,000 2,948 2,339 2,000 2,948 2,339 2,000 2,948 2,339 2,000 2,948 2,339 2,000 2,948 2,339 2,000 2,948 2,339 2,000 2,948 2,339 2,000 2,948 2,339 2,000 2,948 2,339 2,000 2,948 2,339 2,000 2,948 2,339 2,000 2,948 2,339 2,000 2,948 2,339 2,349 2,349 2,349 2,349 2,349 2,349 2,349 2,349 2,349 2,349 2,349 2,349 2,349 2,349 2,349 2,349 2,349 2,349 2,349 2,349 2,349 2,349 2,349 2,349 2,349 2,349 2,349 2,349 2,349 2,349 2,349 2,349 2,349 2,349 2,349 2,349 2,349 2,349 2,349 2,349 2,349 2,349 2,349 2,349 2,349 2,349 2,349 2,349 2,349 2,349 2,349 2,349 2,349 2,349 2,349 2,349 2,349 2,349 2,349 2,349 2,349 2,349 2,349 2,349 2,349 2,349 2,349 2,349 2,349 2,349 2,349 2,349 2,349 2,349 2,349 2,349 2,349 2,349 2,349 2,349 2,349 2,349 2,349 2,349 2,349 2,349 2,349 2,349 2,349 2,349 2,349 2,349 2,349 2,349 2,349 2,349 2,349 2,349 2,349 2,349 2,349 2,349 2,349 2,349 2,349 2,349 2,349 2,349 2,349 2,349 2,349 2,349 2,349 2,349 2,349 2,349 2,349 2,349 2,349 2,349 2,349 2,349 2,349 2,349 2,349 2,349 2,349 2,349 2,349 2,349 2,349 2,349 2,349 2,349 2,349 2,349 2,349 2,349 2,349 2,349 2,349 2,349 2,349 2,349 2,349 2,349 2,349 2,349 2,349 2,349 2,349 2,349 2,349 2,349 2,349 2,349 2,349 2,349 2,349 2,349 2,349 2,349 2,349 2,349 2,349 2,349 2,349 2,349 2,349 2,349 2,349 2,349 2,349 2,349 2,349 2,349 2,349 2,349 2,349 2,349 2,349 2,349 2,349 2,349 2,349 2,349 2,349 2,349 2,349 2,349 2,349 2,349 2,349 2,349 2,349 2,349	•	9,523	11,111	•		•	
93291 COMMUNITY BASED PREVENTION & 90,000 90,000 94,788 103,131 103,135 103,136 103,136 103,136 103,136 103,136 103,136 103,136 103,136 103,136 103,136 103,136 103,136 103,136 103,136 103,136 103,136 103,136 103,136 103,136 103,136 103,136 103,136 103,136 103,136 103,136 103,136 103,136 103,136 103,136 103,136 103,136 103,136 103,136 103,136 103,136 103,136 103,136 103,136 103,136 103,136 103,136 103,136 103,136 103,136 103,136 103,136 103,136 103,136 103,136 103,136 103,136 103,136 103,136 103,136 103,136 103,136 103,136 103,136 103,136 103,136 103,136 103,136 103,136 103,136 103,136 103,136 103,136 103,136 103,136 103,136 103,136 103,136 103,136 103,136 103,136 103,136 103,136 103,136 103,136 103,136 103,136 103,136 103,136 103,136 103,136 103,136 103,136 103,136 103,136 103,136 103,136 103,136 103,136 103,136 103,136 103,136 103,136 103,136 103,136 103,136 103,136 103,136 103,136 103,136 103,136 103,136 103,136 103,136 103,136 103,136 103,136 103,136 103,136 103,136 103,136 103,136 103,136 103,136 103,136 103,136 103,136 103,136 103,136 103,136 103,136 103,136 103,136 103,136 103,136 103,136 103,136 103,136 103,136 103,136 103,136 103,136 103,136 103,136 103,136 103,136 103,136 103,136 103,136 103,136 103,136 103,136 103,136 103,136 103,136 103,136 103,136 103,136 103,136 103,136 103,136 103,136 103,136 103,136 103,136 103,136 103,136 103,136 103,136 103,136 103,136 103,136 103,136 103,136 103,136 103,136 103,136 103,136 103,136 103,136 103,136 103,136 103,136 103,136 103,136 103,136 103,136 103,136 103,136 103,136 103,136 103,136 103,136 103,136 103,136 103,136 103,136 103,136 103,136 103,136 103,136 103,136 103,136 103,136 103,136 103,136 103,136 103,136 103,136 103,136 103,136 103,136 103,136 103,136 103,136 103,136 103,136 103,136 103,136 103,136 103,136 103,136 103,136 103,136 103,136 103,136 103,136 103,136 103,136 103,136 103,136 103,136 103,136 103,136 103,136 103,136 103,136 103,136 103,136 103,136 103,136 103,136 103,136 103,136 103,136 103,136 103,136 103,136 103,136 103,136 103,136 103,136 103,13	the contract of the contract o		-	•		-	1,527
93515 ARANDONED NRANTS 93613 ARANDONED STABLE FAMILIES 93613 ARANDONED NRANTS 93614 CHILD MELFARE SERVICES - STATE GRANTS 93615 ARANDONED OPPORTUNITIES NAMENTATION 93615 ARANDONE OPPORTUNITIES NAMENTATION & TREATMENT BLOCK GRANT 93615 ARANDONE ARANDONE OPPORTUNITIES NAMENTATION & TREATMENT BLOCK GRANT 93615 ARANDONE ARANDONE OPPORT GRANTS 93616 ARANDONE OPPORTUNITIES NAMENTATION & TREATMENT BLOCK GRANT 93616 ARANDONE OPPORTUNITIES NAMENTATION SERVICES BLOCK GRANT 9		1,087		•		-	•
93556 ROMOTING SAFE AND STABLE FAMILES 93636 ADDPTIVE INCENTIVE PAYABERTS 93640 ADDPTIVE INCENTIVE PAYABERTS 93640 ADDPTIVE INCENTIVE PAYABERTS 93640 ADDPTIVE INCENTIVE PAYABERTS 93640 ADDPTIVE INCENTIVE PAYABERTS 93642 ADDPTION OPPORTUNITIES - ADMINISTARTON 70,366 93656 POSED ADDRESS ADDRESS STATE GRANTS 93657 ADDPTION OPPORTUNITIES - ADMINISTARTON 93669 ADDPTION OPPORTUNITIES - ADMINISTARTON 93669 CHILD ABBISS AND REGIETE STATE GRANTS 93670 ADDRESS AND SERVES STATE GRANTS 93672 ADDPTION OPPORTUNITIES - ADMINISTARTON 93669 CHILD ABBISS AND REGIETE STATE GRANTS 93672 COMMUNITY - ASSED PREVENTION PROGRAM 1,509 93672 COMMUNITY - ASSED PREVENTION PROGRAM 1,509 93672 COMMUNITY - ASSED PREVENTION PROGRAM 1,509 93693 COMMUNITY - BASED PREVENTION REGISTARY 93693 COMMUNITY - BASED PREVENTION REGISTARY 93693 COMMUNITY - BASED PAYABER - PAYABER		255 137	•	· · · · · · · · · · · · · · · · · · ·		•	
93693 ADOPTIVE NCENTIVE PAYMENTS					•	•	,
91645 CHLD VERN SUSTICE GRANTS TO STATE 919,527 227,238 424,755 159,002 265,732 90465 CHLD VERN SUSTICE GRANTS 10 27,335 1,816,934 1,816,934 1,816,936 1,816,77 12,529 20,9365 CHLD RELPARE SERVICES STATE GRANTS 10 27,335 1,816,934 1,816,936 70,346 70,346 70,346 70,346 70,346 70,346 70,346 70,346 70,346 70,346 70,346 70,346 70,346 70,346 70,346 70,346 70,346 70,346 70,346 70,346 70,346 70,346 70,346 70,346 70,346 70,346 70,346 70,346 70,346 70,346 70,346 70,346 70,346 70,346 70,346 70,346 70,346 70,346 70,346 70,346 70,346 70,346 70,346 70,346 70,346 70,346 70,346 70,346 70,346 70,346 70,346 70,346 70,346 70,346 70,346 70,346 70,346 70,346 70,346 70,346 70,346 70,346 70,346 70,346 70,346 70,346 70,346 70,346 70,346 70,346 70,346 70,346 70,346 70,346 70,346 70,346 70,346 70,346 70,346 70,346 70,346 70,346 70,346 70,346 70,346 70,346 70,346 70,346 70,346 70,346 70,346 70,346 70,346 70,346 70,346 70,346 70,346 70,346 70,346 70,346 70,346 70,346 70,346 70,346 70,346 70,346 70,346 70,346 70,346 70,346 70,346 70,346 70,346 70,346 70,346 70,346 70,346 70,346 70,346 70,346 70,346 70,346 70,346 70,346 70,346 70,346 70,346 70,346 70,346 70,346 70,346 70,346 70,346 70,346 70,346 70,346 70,346 70,346 70,346 70,346 70,346 70,346 70,346 70,346 70,346 70,346 70,346 70,346 70,346 70,346 70,346 70,346 70,346 70,346 70,346 70,346 70,346 70,346 70,346 70,346 70,346 70,346 70,346 70,346 70,346 70,346 70,346 70,346 70,346 70,346 70,346 70,346 70,346 70,346 70,346 70,346 70,346 70,346 70,346 70,346 70,346 70,346 70,346 70,346 70,346 70,346 70,346 70,346 70,346 70,346 70,346 70,346 70,346 70,346 70,346 70,346 70,346 70,346 70,346 70,346 70,346 70,346 70,346 70,346 70,346 70,346 70,346 70,346 70,346 70,346 70,346 70,346 70,346 70,346 70,346 70,346 70,346 70,346 70,346 70,346 70,346 70,346 70,346 70,346 70,346 70,346 70,346 70,346 70,346 70,346 70,346 70,346 70,346 70,346 70,346 70,346 70,346 70,346 70,346 70,346 70,346 70,346 70,346 70,346 70,346 70,346 70,346 70,346 70,346 70,346 70,346 70,346 70,346 70,346 70,346 70,346 70,346 70,346							
93654 FOSTER CARE - THILE IV-E 90001 3E5,7535E CARE - THILE IV-E 90001 3E5,950 15,950 15,950 15,950 15,950 15,950 15,950 15,950 15,950 15,950 15,950 15,950 15,950 15,950 15,950 15,950 15,950 15,950 15,950 15,950 15,950 15,950 15,950 15,950 15,950 15,950 15,950 15,950 15,950 15,950 15,950 15,950 15,950 15,950 15,950 15,950 15,950 15,950 15,950 15,950 15,950 15,950 15,950 15,950 15,950 15,950 15,950 15,950 15,950 15,950 15,950 15,950 15,950 15,950 15,950 15,950 15,950 15,950 15,950 15,950 15,950 15,950 15,950 15,950 15,950 15,950 15,950 15,950 15,950 15,950 15,950 15,950 15,950 15,950 15,950 15,950 15,950 15,950 15,950 15,950 15,950 15,950 15,950 15,950 15,950 15,950 15,950 15,950 15,950 15,950 15,950 15,950 15,950 15,950 15,950 15,950 15,950 15,950 15,950 15,950 15,950 15,950 15,950 15,950 15,950 15,950 15,950 15,950 15,950 15,950 15,950 15,950 15,950 15,950 15,950 15,950 15,950 15,950 15,950 15,950 15,950 15,950 15,950 15,950 15,950 15,950 15,950 15,950 15,950 15,950 15,950 15,950 15,950 15,950 15,950 15,950 15,950 15,950 15,950 15,950 15,950 15,950 15,950 15,950 15,950 15,950 15,950 15,950 15,950 15,950 15,950 15,950 15,950 15,950 15,950 15,950 15,950 15,950 15,950 15,950 15,950 15,950 15,950 15,950 15,950 15,950 15,950 15,950 15,950 15,950 15,950 15,950 15,950 15,950 15,950 15,950 15,950 15,950 15,950 15,950 15,950 15,950 15,950 15,950 15,950 15,950 15,950 15,950 15,950 15,950 15,950 15,950 15,950 15,950 15,950 15,950 15,950 15,950 15,950 15,950 15,950 15,950 15,950 15,950 15,950 15,950 15,950 15,950 15,950 15,950 15,950 15,950 15,950 15,950 15,950 15,950 15,950 15,950 15,950 15,950 15,950 15,950 15,950 15,950 15,950 15,950 15,950 15,950 15,950 15,950 15,950 15,950 15,950 15,950 15,950 15,950 15,950 15,950 15		197,527			•	-	•
91645 FOSTER CARE - TITLE IV-E 91046 7 SOCIAL SERVICES BLOCK GRANT 90496 7 SOCIAL SERVICES BLOCK GRANT 90496 7 SOCIAL SERVICES BLOCK GRANT 1,509 91674 INDEPENDENT LIVING 91674 NDEFENDENT LIVING 91675 NDEFENDENT LIVING 91674 NDEFENDENT LIVING 91675 NDEFENDENT LIVING 9167			1,816,934		1,831,677	•	12,592
93696 SCIAL SERVICES BLOCK GRANT 9696 SCHILD SURES RAND KEGLECT STATE GRANTS 9696 SCHILD SURES RAND KEGLECT STATE GRANTS 9696 SCHILD SURES RAND KEGLECT STATE GRANTS 96769 CHILD ABUSE RAND KEGLECT STATE GRANTS 97696 CHILD ABUSE RAND KEGLECT STATE GRANTS 97696 CHILD RUSE REVENTION PROGRAM 1,509 13,509 13,509 13,504 13,504 13,504 13,504 13,504 13,504 13,504 13,504 13,504 13,504 13,504 13,504 13,504 13,504 13,504 13,504 13,504 13,504 13,504 13,504 13,504 13,504 13,504 13,504 13,504 13,504 13,504 13,504 13,504 13,504 13,504 13,504 13,504 13,504 13,504 13,504 13,504 13,504 13,504 13,504 13,504 13,504 13,504 13,504 13,504 13,504 13,504 13,504 13,504 13,504 13,504 13,504 13,504 13,504 13,504 13,504 13,504 13,504 13,504 13,504 13,504 13,504 13,504 13,504 13,504 13,504 13,504 13,504 13,504 13,504 13,504 13,504 13,504 13,504 13,504 13,504 13,504 13,504 13,504 13,504 13,504 13,504 13,504 13,504 13,504 13,504 13,504 13,504 13,504 13,504 13,504 13,504 13,504 13,504 13,504 13,504 13,504 13,504 13,504 13,504 13,504 13,504 13,504 13,504 13,504 13,504 13,504 13,504 13,504 13,504 13,504 13,504 13,504 13,504 13,504 13,504 13,504 13,504 13,504 13,504 13,504 13,504 13,504 13,504 13,504 13,504 13,504 13,504 13,504 13,504 13,504 13,504 13,504 13,504 13,504 13,504 13,504 13,504 13,504 13,504 13,504 13,504 13,504 13,504 13,504 13,504 13,504 13,504 13,504 13,504 13,504 13,504 13,504 13,504 13,504 13,504 13,504 13,504 13,504 13,504 13,504 13,504 13,504 13,504 13,504 13,504 13,504 13,504 13,504 13,504 13,504 13,504 13,504 13,504 13,504 13,504 13,504 13,504 13,504 13,504 13,504 13,504 13,504 13,504 13,504 13,504 13,504 13,504 13,504 13,504 13,504 13,504 13,504 13,504 13,504 13,504 13,504 13,504 13,504 13,504 13,504 13,504 13,504 13,504 13,504 13,504 13,504 13,504 13,504 13,504 13,504 13,504 13,504 13,504 13,504 13,504 13,504 13,504 13,504 13,504 13,504 13,504 13,504 13,504 13,504 13,504 13,504 13,504 13,504 13,504 13,504 13,504 13,504 13,504 13,504 13,504 13,504 13,504 13,504 13,504 13,504 13,504 13,504 13,504 13,504 13,504 13,504 13,504 13		•	-		•	-	-
9569 CHILD ABUSE AND NEGLECT STATE GRANTS 95767 COMMUNITY SAESUP REVENTION PROGRAM 1,509 93767 INDEPENDENT LIVING 91871 MIDEPENDENT LIVING 91871 MIDEPENDENT LIVING 91872 MIDEPENDENT LIVING 93785 COMMUNITY MENTAL HEALTH SERVICES BLOCK GRANT 114,09 93795 SUBSTANCE ABUSE PREVENTION & TREATMENT BLOCK GRANT 114,09 93795 SUBSTANCE ABUSE PREVENTION & TREATMENT BLOCK GRANT 114,09 93795 SUBSTANCE ABUSE PREVENTION & TREATMENT BLOCK GRANT 114,09 93795 COMMUNITY SERVICES BLOCK GRANT 5,619,691 20,175,671 20,175,671 20,175,671 20,175,671 20,175,671 20,175,671 20,175,671 20,175,671 20,175,671 20,175,671 20,175,671 20,175,671 20,175,671 20,175,671 20,175,671 20,175,671 20,175,671 20,175,671 20,175,671 20,175,751 20,175,671 20,175,671 20,175,671 20,175,671 20,175,671 20,175,671 20,175,671 20,175,671 20,175,671 20,175,671 20,175,671 20,175,671 20,175,671 20,175,671 20,175,671 20,175,671 20,175,671 20,175,671 20,175,671 20,175,671 20,175,671 20,175,671 20,175,671 20,175,671 20,175,671 20,175,671 20,175,671 20,175,671 20,175,671 20,175,671 20,175,671 20,175,671 20,175,671 20,175,671 20,175,671 20,175,671 20,175,671 20,175,671 20,175,671 20,175,671 20,175,671 20,175,671 20,175,671 20,175,671 20,175,671 20,175,671 20,175,671 20,175,671 20,175,671 20,175,671 20,175,671 20,175,671 20,175,671 20,175,671 20,175,671 20,175,671 20,175,671 20,175,671 20,175,671 20,175,671 20,175,671 20,175,671 20,175,671 20,175,671 20,175,671 20,175,671 20,175,671 20,175,671 20,175,671 20,175,671 20,175,671 20,175,671 20,175,671 20,175,671 20,175,671 20,175,671 20,175,671 20,175,671 20,175,671 20,175,671 20,175,671 20,175,671 20,175,671 20,175,671 20,175,671 20,175,671 20,175,671 20,175,671 20,175,671 20,175,671 20,175,671 20,175,671 20,175,671 20,175,671 20,175,671 20,175,671 20,175,671 20,175,671 20,175,671 20,175,671 20,175,671 20,175,671 20,175,671 20,175,671 20,175,671 20,175,671 20,175,671 20,175,671 20,175,671 20,175,671 20,175,671 20,175,671 20,175,671 20,175,671 20,175,671 20,175,671 20,175,671 20,175,671 20,175,671 20,175,671 20,175,671 20,175,67		50,001			•	-	•
95974 NODEPOSEDNT LIVINO 181506 1,509 1,509 1,505 1,505 1,505 1,505 1,505 1,505 1,505 1,505 1,505 1,505 1,505 1,505 1,505 1,505 1,505 1,505 1,505 1,505 1,505 1,505 1,505 1,505 1,505 1,505 1,505 1,505 1,505 1,505 1,505 1,505 1,505 1,505 1,505 1,505 1,505 1,505 1,505 1,505 1,505 1,505 1,505 1,505 1,505 1,505 1,505 1,505 1,505 1,505 1,505 1,505 1,505 1,505 1,505 1,505 1,505 1,505 1,505 1,505 1,505 1,505 1,505 1,505 1,505 1,505 1,505 1,505 1,505 1,505 1,505 1,505 1,505 1,505 1,505 1,505 1,505 1,505 1,505 1,505 1,505 1,505 1,505 1,505 1,505 1,505 1,505 1,505 1,505 1,505 1,505 1,505 1,505 1,505 1,505 1,505 1,505 1,505 1,505 1,505 1,505 1,505 1,505 1,505 1,505 1,505 1,505 1,505 1,505 1,505 1,505 1,505 1,505 1,505 1,505 1,505 1,505 1,505 1,505 1,505 1,505 1,505 1,505 1,505 1,505 1,505 1,505 1,505 1,505 1,505 1,505 1,505 1,505 1,505 1,505 1,505 1,505 1,505 1,505 1,505 1,505 1,505 1,505 1,505 1,505 1,505 1,505 1,505 1,505 1,505 1,505 1,505 1,505 1,505 1,505 1,505 1,505 1,505 1,505 1,505 1,505 1,505 1,505 1,505 1,505 1,505 1,505 1,505 1,505 1,505 1,505 1,505 1,505 1,505 1,505 1,505 1,505 1,505 1,505 1,505 1,505 1,505 1,505 1,505 1,505 1,505 1,505 1,505 1,505 1,505 1,505 1,505 1,505 1,505 1,505 1,505 1,505 1,505 1,505 1,505 1,505 1,505 1,505 1,505 1,505 1,505 1,505 1,505 1,505 1,505 1,505 1,505 1,505 1,505 1,505 1,505 1,505 1,505 1,505 1,505 1,505 1,505 1,505 1,505 1,505 1,505 1,505 1,505 1,505 1,505 1,505 1,505 1,505 1,505 1,505 1,505 1,505 1,505 1,505 1,505 1,505 1,505 1,505 1,505 1,505 1,505 1,505 1,505 1,505 1,505 1,505 1,505 1,505 1,505 1,505 1,505 1,505 1,505 1,505 1,505 1,505 1,505 1,505 1,505 1,505 1,505 1,505 1,505 1,505 1,505 1,505 1,505 1,505 1,505 1,505 1,505 1,505 1,505 1,505 1,505 1,505 1,505 1,505 1,505 1,505 1,505 1,505 1,505 1,505 1,505 1,505 1,505 1,505 1,505 1,505 1,505 1,505 1,505 1,505 1,505 1,505 1,505 1,505 1,505 1,505 1,505 1,505 1,505 1,505 1,505 1,505 1,505 1,505 1,505 1,505 1,505 1,505 1,505 1,505 1,505 1,505 1,505 1,505 1,505 1,505 1,505 1,505 1,505 1,505 1,505 1,505 1,505 1,505 1,505 1,505 1,50		604.363					
93945 NIDEPENDENT LIVING 912/201 1,396,847 1,396,847 1,997,835 299938 COMMUNITY MENTAL HEALTH SERVICES BLOCK GRANT 114/20 1207/215 1,321,232 242,736 894,64 39999 SUBSTANCE ABUSE PREVENTION & TREATMENT BLOCK GRANT 5,619,691 26,175,671 25,795,561 15,683,120 10,112,142 12,000 10,112,142 12,000 10,112,142 12,000 10,112,142 12,000 10,112,142 12,000 10,112,142 12,000 10,112,142 12,000 10,112,142 12,000 10,112,142 12,000 10,112,142 12,000 10,112,142 12,000 10,112,142 12,000 10,112,142 12,000 10,112,142 12,000 10,112,142 12,000 10,112,142 12,000 10,112,142 12,000 10,112,142 12,000 10,112,142 12,000 10,112,142 12,000 10,112,142 12,000 10,112,142 12,000 10,112,142 12,000 10,112,142 12,000 12,000 12,000 12,000 12,000 12,000 12,000 12,000 12,000 12,000 12,000 12,000 12,000 12,000 12,000 12,000 12,000 12,000 12,000 12,000 12,000 12,000 12,000 12,000 12,000 12,000 12,000 12,000 12,000 12,000 12,000 12,000 12,000 12,000 12,000 12,000 12,000 12,000 12,000 12,000 12,000 12,000 12,000 12,000 12,000 12,000 12,000 12,000 12,000 12,000 12,000 12,000 12,000 12,000 12,000 12,000 12,000 12,000 12,000 12,000 12,000 12,000 12,000 12,000 12,000 12,000 12,000 12,000 12,000 12,000 12,000 12,000 12,000 12,000 12,000 12,000 12,000 12,000 12,000 12,000 12,000 12,000 12,000 12,000 12,000 12,000 12,000 12,000 12,000 12,000 12,000 12,000 12,000 12,000 12,000 12,000 12,000 12,000 12,000 12,000 12,000 12,000 12,000 12,000 12,000 12,000 12,000 12,000 12,000 12,000 12,000 12,000 12,000 12,000 12,000 12,000 12,000 12,000 12,000 12,000 12,000 12,000 12,000 12,000 12,000 12,000 12,000 12,000 12,000 12,000 12,000 12,000 12,000 12,000 12,000 12,000 12,000			-	-	309,311	-	
99999 SUBSTANCE ABUSE PREVENTION & TREATMENT BLOCK GRANT			2,732,078	•	1,596,847	-	
COUNCIL TO ADMINISTER THE CHILDREN'S TRUST FUND 10,112,141		114,209			426,784	-	894,643
COUNCIL TO ADMINISTER THE CHILDREN'S TRUST FUND 93599 COMMUNITY SERVICES BLOCK GRANT 30,000 30,000 30,000 30,000 310,000 310,000 310,000 310,000 310,000 310,000 310,000 310,000 310,000 310,000 310,000 310,000 310,000 310,000 310,000 310,000 310,000 310,000 310,000 310,000 310,000 310,000 310,000 310,000 310,000 310,000 310,000 310,000 310,000 310,000 310,000 310,000 310,000 310,000 310,000 310,000 310,000 310,000 310,000 310,000 310,000 310,000 310,000 310,000 310,000 310,000 310,000 310,000 310,000 310,000 310,000 310,000 310,000 310,000 310,000 310,000 310,000 310,000 310,000 310,000 310,000 310,000 310,000 310,000 310,000 310,000 310,000 310,000 310,000 310,000 310,000 310,000 310,000 310,000 310,000 310,000 310,000 310,000 310,000 310,000 310,000 310,000 310,000 310,000 310,000 310,000 310,000 310,000 310,000 310,000 310,000 310,000 310,000 310,000 310,000 310,000 310,000 310,000 310,000 310,000 310,000 310,000 310,000 310,000 310,000 310,000 310,000 310,000 310,000 310,000 310,000 310,000 310,000 310,000 310,000 310,000 310,000 310,000 310,000 310,000 310,000 310,000 310,000 310,000 310,000 310,000 310,000 310,000 310,000 310,000 310,000 310,000 310,000 310,000 310,000 310,000 310,000 310,000 310,000 310,000 310,000 310,000 310,000 310,000 310,000 310,000 310,000 310,000 310,000 310,000 310,000 310,000 310,000 310,000 310,000 310,000 310,000 310,000 310,000 310,000 310,000 310,000 310,000 310,000 310,000 310,000 310,000 310,000 310,000 310,000 310,000 310,000 310,000 310,000 310,000 310,000 310,000 310,000 310,000 310,000 310,000 310,000 310,000 310,000 310,000 310,000 310,000 310,000 310,000 310,000 310,000 310,000		-	-	-		•	. •
30,000 30,000 30,000 30,000 30,000 30,000 30,000 30,000 30,000 30,000 30,000 30,000 30,000 30,000 30,000 30,000 30,000 30,000 30,000 30,000 30,000 30,000 30,000 30,000 30,000 30,000 30,000 30,000 30,000 30,000 30,000 30,000 30,000 30,000 30,000 30,000 30,000 30,000 30,000 30,000 30,000 30,000 30,000 30,000 30,000 30,000 30,000 30,000 30,000 30,000 30,000 30,000 30,000 30,000 30,000 30,000 30,000 30,000 30,000 30,000 30,000 30,000 30,000 30,000 30,000 30,000 30,000 30,000 30,000 30,000 30,000 30,000 30,000 30,000 30,000 30,000 30,000 30,000 30,000 30,000 30,000 30,000 30,000 30,000 30,000 30,000 30,000 30,000 30,000 30,000 30,000 30,000 30,000 30,000 30,000 30,000 30,000 30,000 30,000 30,000 30,000 30,000 30,000 30,000 30,000 30,000 30,000 30,000 30,000 30,000 30,000 30,000 30,000 30,000 30,000 30,000 30,000 30,000 30,000 30,000 30,000 30,000 30,000 30,000 30,000 30,000 30,000 30,000 30,000 30,000 30,000 30,000 30,000 30,000 30,000 30,000 30,000 30,000 30,000 30,000 30,000 30,000 30,000 30,000 30,000 30,000 30,000 30,000 30,000 30,000 30,000 30,000 30,000 30,000 30,000 30,000 30,000 30,000 30,000 30,000 30,000 30,000 30,000 30,000 30,000 30,000 30,000 30,000 30,000 30,000 30,000 30,000 30,000 30,000 30,000 30,000 30,000 30,000 30,000 30,000 30,000 30,000 30,000 30,000 30,000 30,000 30,000 30,000 30,000 30,000 30,000 30,000 30,000 30,000 30,000 30,000 30,000 30,000 30,000 30,000 30,000 30,000 30,000 30,000 30,000 30,000 30,000 30,000 30,000 30,000 30,000 30,000 30,000 30,000 30,000 30,000 30,000 30,000 30,000 30,000 30,000 30,000 30,000 30,000 30,000 30,000 30,000 3	AGENCI TOTAL	5,619,691	20,175,671	25,795,362	15,683,220	-	10,112,142
1939 COMMUNITY - BASED FAMILY RESOURCE AND SUPPORT GRANTS 366, 146 376, 812 742,958 224,080 518,878 366,146 406,812 772,958 224,080 548,878 366,146 406,812 772,958 224,080 548,878 366,146 406,812 772,958 224,080 548,878 366,146 406,812 772,958 224,080 548,878 366,146 406,812 772,958 224,080 548,878 366,146 406,812 772,958 224,080 548,878 366,146 406,812 772,958 224,080 548,878 366,146 366,146 366,146 366,146 366,146 366,146 366,146 366,146 366,146 366,146 366,146 366,146 366,146 366,146 366,146 366,146 366,146 366,146 366,146 366,146 366,146 366,146 366,146 366,146 366,146 366,146 366,146 366,146 366,146 366,146 366,146 366,146 366,146 366,146 366,146 366,146 366,146 366,146 366,146 366,146 366,146 366,146 366,146 366,146 366,146 366,146 366,146 366,146 366,146 366,146 366,146 366,146 366,146 366,146 366,146 366,146 366,146 366,146 366,146 366,146 366,146 366,146 366,146 366,146 366,146 366,146 366,146 366,146 366,146 366,146 366,146 366,146 366,146 366,146 366,146 366,146 366,146 366,146 366,146 366,146 366,146 366,146 366,146 366,146 366,146 366,146 366,146 366,146 366,146 366,146 366,146 366,146 366,146 366,146 366,146 366,146 366,146 366,146 366,146 366,146 366,146 366,146 366,146 366,146 366,146 366,146 366,146 366,146 366,146 366,146 366,146 366,146 366,146 366,146 366,146 366,146 366,146 366,146 366,146 366,146 366,146 366,146 366,146 366,146 366,146 366,146 366,146 366,146 366,146 366,146 366,146 366,146 366,146 366,146 366,146 366,146 366,146 366,146 366,146 366,146 366,146 366,146 366,146 366,146 366,146 366,146 366,146 366,146 366,146 366,146 366,146 366,146 366,146 366,146 366,146 366,146 366,146 366,146	COUNCIL TO ADMINISTER THE CHILDREN'S TRUST FUND						
93599 COMMUNITY - BASED FAMILY RESOURCE AND SUPPORT GRANTS 366,146 406,812 712,958 224,080 518,878 AGENCY TOTAL 366,146 406,812 772,958 224,080 584,878 AGENCY TOTAL 367,000 518,878 AGENCY TOTAL 367,000 518,878 AGENCY TOTAL 772,958 224,080 584,878 AGENCY TOTAL 772,959 224,080 772,958 224,080 584,878 AGENCY TOTAL 772,959 224,080 772,958 224,080 772,958 224,080 772,958 224,080 772,958 224,080 772,958 224,080 772,958 224,080 772,958 224,080 772,958 224,080 772,958 224,080 772,958 224,080 772,958 224,080 772,958 224,080 772,958 224,080 772,958 224,080 772,958 224,080 772,958 224,080 772,958 224,080 772,958 224,080 772,958 224,080 772,958 224,080 772,958 224,080 772,958 224,080 772,958 224,080 772,958 224,080 772,958 224,080 772,958 224,080 772,958 224,080 772,958 224,080 772,958 224,080 772,958 224,080 772,958 224,080 772,958 224,080 772,958 224,080 772,958 224,080 772,958 224,080 772,958 224,080 772,958 224,080 772,958 224,080 772,958 224,080 772,958 224,080 772,958 224,080 772,958 224,080 772,958 224,080 772,958 224,080 772,958 224,080 772,958 224,080 772,958 224,080 772,958 224,080 772,958 224,080 772,958 224,080 772,958 224,080 772,958 224,080 772,958 224,080 772,958 224,080 772,958 224,080 772,958 224,080 772,958 224,080 772,958 224,080 772,958 224,080 772,958 224,080 772,958 224,080 772,958 224,080 772,958 224,080 772,958 224,080 772,958 224,080 772,958 224,080 772,958 224,080 772,958 224,080 772,958 224,080 772,958 224,080 772,958 224,080 772,958 224,080 772,958 224,080 772,958 224,080 772,958 224,080 772,958 224,080 772,958 224,080 772,958 224,080 772,958 224,080 772,958 224,080 772,958 224,080 772,958 224,080 772,958 224,080 772,958 224,080 772,958 224,080 772,958 224,080 772,958 224,080 772,958 224,080 772,958 224,080 772,958 224,080 772,958 224,080 772,958 224,080 772,958 224,080 772,958 224,080 772,958 224,080 772,958 224,080 772,958 224,080 772,958 224,080 772,958 224,080 772,958 224,080 772,95	93569 COMMUNITY SERVICES BLOCK GRANT		30,000	30.000	_	_	30 000
Machina Mach	93590 COMMUNITY - BASED FAMILY RESOURCE AND SUPPORT GRANTS	366,146	•	•	224,080	-	,
16523 JUVENILE ACCOUNTABILITY INCENTIVE	AGENCY TOTAL	366,146	406,812	772,958	224,080	-	•
16523 JUVENILE ACCOUNTABILITY INCENTIVE	HIDICIAL DEDARTMENT						
10541 IJUYENILE JUSTICE AND DELINQUENCY PREVENTION 22,895 200,000 222,895 109,116 113,779 10556 10554 NATIONAL CRIMINAL HISTORY IMPROVEMENT PROGRAM 280,399 282,900 563,299 488,782 104,517 10555 NATIONAL SEX OFFENDER REGISTRY ASSISTANCE 7,92,192 4,455,000 12,047,192 3,322,592 8,224,600 16376 CRIME VICTIM ASSISTANCE 7,92,192 4,455,000 12,047,192 3,322,592 8,224,600 16376 CRIME VICTIM COMPENSATION 845,609 581,000 1,266,600 841,509 585,000 16376 CRIME VICTIM COMPENSATION 216,942 1,959,900 2,176,842 2,061,281 115,561 15880 EDWARD BYRNE MEMORIAL STATELOCAL DISCRETIONARY GRANTS 13,277 60,000 73,827 39,715 34,111 16385 DRUG COURT DISCRETIONARY GRANTS 13,277 60,000 73,827 39,715 34,111 16385 DRUG COURT DISCRETIONARY GRANTS 101,708 (72,223) 29,485 29,485 104,101 16385 VIOLENCE AGAINST WOMEN FORMULA GRANTS 19,085 45,000 948,600 948,600 948,600 16588 VIOLENCE AGAINST WOMEN FORMULA GRANTS 19,085 45,000 64,085 45,314 18,771 16590 GRANT TO ENCOURAGE ARREST POLICE/SPROTECTION ORDERS 8,414 293,417 301,831 281,339 20,492 16591 ESC OFFENDER MANAGEMENT 19,444 261,075 280,519 41,446 239,073 33386 STATE COURT IMPROVEMENT PROGRAM 117,865 101,948 219,813 89,782 130,031 33997 GRANTS FOR ACCESS & VISITATION PROGRAM 117,865 101,948 219,813 89,782 130,031 39397 GRANTS FOR ACCESS & VISITATION PROGRAM 117,865 101,948 219,813 89,782 10,005,384 10,321,207 10,005,384 10,321,207 10,005,384 10,321,207 10,005,384 10,321,207 10,005,384 10,321,207 10,005,384 10,321,207 10,321,207 10,321,207 10,321,207 10,321,207 10,321,207 10,321,207 10,321,207 10,321,207 10,321,207 10,321,207 10,321,207 10,321,207 10,321,207 10,321,207 10,321,207 10,321,207 10,321,207 10,321,207 10,321,207 10,321,207 10,321,207 10,321,207 10,321,207 10,321,207 10,321,207 10,321,207 10,321,207 10,321,207 10		40.607	1.626.101	1 (7(700			
16555 NATIONAL CRIMINAL HISTORY IMPROVEMENT PROGRAM 280,399 282,900 563,299 458,782 104,517 10555 NATIONAL SEX OFFENDER REGISTRY ASSISTANCE 8,515 6,113 2,402 16575 CRIME VICTIM ASSISTANCE 7,592,192 4,455,000 12,047,192 3,322,592 8,724,600 16576 CRIME VICTIM ASSISTANCE 7,592,192 4,455,000 1,426,609 841,509 585,100 16576 CRIME VICTIM COMPENSATION 845,609 581,000 1,426,609 841,509 585,100 16579 BYRNE FORMULA GRANT PROGRAM 216,942 1,959,900 2,176,842 2,061,281 115,561 16580 EDWARD BYRNE MEMORIAL STATELOCAL DISCRETIONARY GRANTS 13,827 60,000 73,827 39,715 34,112 16585 DRUG COURT DISCRETIONARY GRANTS 13,827 60,000 73,827 39,715 34,112 16585 DRUG COURT DISCRETIONARY GRANTS 101,708 (72,223) 29,485 29,485 16585 DVIOLENCE ORDRITONARY GRANT 101,708 (72,223) 29,485 29,485 104,100 105,100 105,100 105,100 105,100 105,100 105,100 105,100 105,100 105,100 105,100 105,100 105,100 105,100 105,100 105,100 105,100 105,100 105,100 105,100 105,100 105,100 105,100 105,100 105,100 105,100 105,100 105,100 105,100 105,100 105,100 105,100 105,100 105,100 105,100 105,100 105,100 105,100 105,100 105,100 105,100 105,100 105,100 105,100 105,100 105,100 105,100 105,100 105,100 105,100 105,100 105,100 105,100 105,100 105,100 105,100 105,100 105,100 105,100 105,100 105,100 105,100 105,100 105,100 105,100 105,100 105,100 105,100 105,100 105,100 105,100 105,100 105,100 105,100 105,100 105,100 105,100 105,100 105,100 105,100 105,100 105,100 105,100 105,100 105,100 105,100 105,100 105,100 105,100 105,100 105,100 105,100 105,100 105,100 105,100 105,100 105,100 105,100 105,100 105,100 105,100 105,100 105,100 105,100 105,100 105,100 105,100 105,100 105,100 105,100 105,100 105,100 105,100 105,100 105,100 105,100 1		-				•	
16555 NATIONAL SEX OFFENDER REGISTRY ASSISTANCE						•	
16575 CRIME VICTIM COMPENSATION			· -	•		-	
16579 BYRNE FORMULA GRANT PROGRAM 216,942 1,959,900 2,176,842 2,061,281 115,561 1680 EDWARD BYRNE MEMORIAL STATEL-OCAL DISCRETIONARY GRANTS 81,131 82,500 163,631 4,466 159,165 1682 CRIME VICTIM ASSISTANCE/DISCRETIONARY GRANTS 13,827 60,000 73,827 39,715 34,112 16585 DRUG COURT DISCRETIONARY GRANTS 101,708 (72,223) 29,485 29,485 16586 VIOLENT OFFENDER INCARCERATION & 101,708 (72,223) 29,485 29,485 16586 VIOLENCE AGAINST WOMEN FORMULA GRANTS 19,085 45,000 64,085 45,314 18,771 16590 GRANT TO ENCOURAGE ARREST POLICIES/PROTECTION ORDERS 8,414 293,417 301,831 281,339 20,492 16591 SEX OFFENDER INCARCERATION & 19,444 261,075 280,519 41,446 239,073 29,595 253,075 20,200,075 20,200,075 20,200,075 20,200,075 20,200,075 20,200,075 20,200,075 20,200,075 20,200,075 20,200,075 20,200,075 20,200,075 20,200,075 20,200,075 20,200,075 20,200,075 20,200,075 20,200,075 20,200,075 20,200,075 20,200,075 20,200,075 20,200,075 20,200,075 20,200,075 20,200,075 20,200,075 20,200,075 20,200,075 20,200,075 20,200,075 20,200,075 20,200,075 20,200,075 20,200,075 20,200,075 20,200,075 20,200,075 20,200,075 20,200,075 20,200,075 20,200,075 20,200,075 20,200,075 20,200,075 20,200,075 20,200,075 20,200,075 20,200,075 20,200,075 20,200,075 20,200,075 20,200,075 20,200,075 20,200,075 20,200,075 20,200,075 20,200,075 20,200,075 20,200,075 20,200,075 20,200,075 20,200,075 20,200,075 20,200,075 20,200,075 20,200,075 20,200,075 20,200,075 20,200,075 20,200,075 20,200,075 20,200,075 20,200,075 20,200,075 20,200,075 20,200,075 20,200,075 20,200,075 20,200,075 20,200,075 20,200,075 20,200,075 20,200,075 20,200,075 20,200,075 20,200,075 20,200,075 20,200,075 20,200,075 20,200,075 20,200,075 20,200,075 20,200,075 20,200,075 20,200,075 20,200,075 20,200,075 20,200,075 20				12,047,192		-	
16586 EDWARD BYRNE MEMORIAL STATE/LOCAL DISCRETIONARY GRANTS 13,827 60,000 73,827 39,715 34,112 16582 CRIME VICTIM ASSISTANCE/DISCRETIONARY GRANTS 13,827 60,000 73,827 39,715 34,112 16585 DRUG COURT DISCRETIONARY GRANTS 101,708 (72,223) 29,485 29,485 72,485 16586 VIOLENT OFFENDER INCARCERATION & TRUTH IN SENTENCING 948,600 948,600 948,600 16588 VIOLENCE AGAINST WOMEN FORMULA GRANTS 19,085 45,000 64,085 45,314 18,7711 16590 GRANT TO ENCOURAGE ARREST POLICIES/PROTECTION ORDERS 8,414 293,417 301,831 281,339 20,492 16591 SEX OFFENDER MANAGEMENT 19,444 261,075 280,519 41,446 239,073 39386 STATE COURT IMPROVEMENT PROGRAM 117,865 101,948 219,813 89,782 130,031 39397 GRANTS FOR ACCESS & VISITATION PROGRAMS 18,503 104,147 122,650 118,976 3,674 AGENCY TOTAL 9,387,226 10,939,365 20,226,591 10,005,384 10,321,207 PUBLIC DEFENDER SERVICES COMMISSION 16523 IUVENILE ACCOUNTABILITY INCENTIVE 28,352 533,159 561,511 561,511 16549 PART E - STATE CHALLENGE ACTIVITIES 3,000 3,000 3,000 16579 BYRNE FORMULA GRANT PROGRAM 49,347 823,529 872,876 861,986 10,890 16579 BYRNE FORMULA GRANT PROGRAM 49,347 823,529 872,876 861,986 10,890 16579 BYRNE FORMULA GRANT PROGRAM 49,347 823,529 872,876 861,986 10,890 16579 BYRNE FORMULA GRANT PROGRAM 49,347 823,529 872,876 861,986 10,890 16579 BYRNE FORMULA GRANT PROGRAM 49,347 823,529 872,876 861,986 10,890 16579 BYRNE FORMULA GRANT PROGRAM 49,347 823,529 872,876 861,986 10,890 16579 BYRNE FORMULA GRANT PROGRAM 49,347 823,529 872,876 861,986 10,890 16579 BYRNE FORMULA GRANT PROGRAM 49,347 823,529 872,876 861,986 10,890 16579 BYRNE FORMULA GRANT PROGRAM 49,347 823,529 872,876 861,986 10,890 16579 BYRNE FORMULA GRANT PROGRAM 49,347 823,529 872,876 861,986 10,890 16579 BYRNE FORMULA GRANT PROGRAM 49,347		•			•	-	585,100
15882 CRIME VICTIM ASSISTANCE/DISCRETIONARY GRANTS 13,827 60,000 73,827 39,715 34,112 16585 DRUG COURT DISCRETIONARY GRANT 101,708 (72,223) 29,485 29,485 29,485 16586 VIOLENT OFFENDER INCARCERATION & TRUTH IN SENTENCING 948,600 948,600 948,600 948,600 16588 VIOLENCE AGAINST WOMEN FORMULA GRANTS 19,085 45,000 64,085 45,314 18,771 16590 GRANT TO ENCOURAGE ARREST POLICIES/PROTECTION ORDERS 8,414 293,417 301,831 281,339 20,492 16591 SEX OFFENDER MANAGEMENT 19,444 261,075 280,519 41,446 239,073 193586 STATE COURT IMPROVEMENT PROGRAM 117,865 101,948 219,813 89,782 130,031 193597 GRANTS FOR ACCESS & VISITATION PROGRAMS 18,503 104,147 122,650 118,976 3,674 AGENCY TOTAL 9,387,226 10,939,365 20,326,591 10,005,384 10,321,207 PUBLIC DEFENDER SERVICES COMMISSION 16523 JUVENILE ACCOUNTABILITY INCENTIVE 28,352 533,159 561,511 561,511 561,511 16549 PART E - STATE CHALLENGE ACTIVITIES 3,000 3,000 3,000 3,000 16579 BYRNE FORMULA GRANT PROGRAM 49,347 823,529 872,876 861,986 1,890 16579 BYRNE FORMULA GRANT PROGRAM 49,347 823,529 872,876 861,986 1,890 16579 BYRNE FORMULA GRANT PROGRAM 49,347 823,529 872,876 861,986 1,487,387 1,426,497 10,890 16579 BYRNE FORMULA GRANT PROGRAM 49,347 823,529 872,876 861,986 1,487,387 1,426,497 10,890 16578 BYRNE FORMULA GRANT PROGRAM 49,347 823,529 872,876 861,986 1,487,387 1,426,497 10,890 16578 BYRNE FORMULA GRANT PROGRAM 49,347 823,529 872,876 861,986 1,487,487 1,426,497 10,890 16578 BYRNE FORMULA GRANT PROGRAM 49,347 823,529 872,876 861,986 1,487,487 1,426,497 10,890 16578 BYRNE FORMULA GRANT PROGRAM 49,347 823,529 872,876 861,986 1,487,487 1,426,497 10,890 16578 BYRNE FORMULA GRANT PROGRAM 49,347 893,948,981 1,487,487 1,426,497 10,890 16578 BYRNE FORMULA GRANT PROGRAM 49,347 893,948,981 1,487,497 1,426,497 10,890 16578 BYRN		·				•	
10585 DRUG COURT DISCRETIONARY GRANT						-	
16588 VIOLENT OFFENDER INCARCERATION & TRUTH IN SENTENCING 948,600 948,600 948,600 948,600 16588 VIOLENCE AGAINST WOMEN FORMULA GRANTS 19,085 45,000 64,085 45,314 18,771 16599 GRANT TO ENCOURAGE ARREST POLICIES/PROTECTION ORDERS 8,414 293,417 301,831 281,339 20,492 16591 SEX OFFENDER MANAGEMENT 19,444 261,075 280,519 41,446 239,073 93586 STATE COURT IMPROVEMENT PROGRAM 117,865 101,948 219,813 89,782 130,031 93597 GRANTS FOR ACCESS & VISITATION PROGRAMS 18,503 104,147 122,650 118,976 3,674 AGENCY TOTAL 9,387,226 10,939,365 20,326,591 10,005,384 10,321,207 10,005,384 10,321,207 10,005,384 10,321,207 10,005,384 10,321,207 10,005,384 10,321,207 10,005,384 10,321,207 10,005,384 10,321,207 10,005,384 10,321,207 10,005,384 10,321,207 10,005,384 10,321,207 10,005,384 10,321,207 10,005,384 10,321,207 10,005,384 10,321,207 10,005,384 10,321,207 10,005,384 10,321,207 10,005,384 10,321,207 10,005,384 10,321,207 10,005,384 10,321,207 10,005,384 10,321,207 10,005,384 10,321,207 10,005,384 10,321,207 10,005,384 10,321,207 10,005,384 10,321,207 10,005,384 10,321,207 10,005,384 10,321,207 10,005,384 10,321,207 10,005,384 10,321,207 10,005,384 10,321,207 10,005,384 10,321,207 10,005,384 10,321,207 10,005,384 10,321,207 10,005,384 10,321,207 10,005,384 10,321,207 10,005,384 10,321,207 10,005,384 10,321,207 10,005,384 10,321,207 10,005,384 10,321,207 10,005,384 10,321,207 10,005,384 10,321,207 10,005,384 10,321,207 10,005,384 10,321,207 10,005,384 10,321,207 10,005,384 10,321,207 10,005,384 10,321,207 10,005,384 10,321,207 10,005,384 10,321,207 10,005,384 10,321,207 10,005,384 10,321,207 10,005,384 10,321,207 10,005,384 10,321,207 10,321,207 10,321,207 10,321,207 10,321,207 10,321,207 10,321,207 10,321,207 10,321,207 10,321,207 10,321,207					-	-	34,112
16590 GRANT TO ENCOURAGE ARREST POLICIES/PROTECTION ORDERS 8,414 293,417 301,831 281,339 20,492 16591 SEX OFFENDER MANAGEMENT 19,444 261,075 280,519 41,446 229,073 19358 STATE COURT IMPROVEMENT PROGRAM 117,865 101,948 219,813 89,782 130,031 193597 GRANTS FOR ACCESS & VISITATION PROGRAMS 18,503 104,147 122,650 118,976 3,674 AGENCY TOTAL 9,387,226 10,939,365 20,326,591 10,005,384 10,321,207 PUBLIC DEFENDER SERVICES COMMISSION 16523 JUVENILE ACCOUNTABILITY INCENTIVE 28,352 533,159 561,511 561,511 16549 PART E - STATE CHALLENGE ACTIVITIES - 3,000 3,000 3,000 3,000 - 16579 BYRNE FORMULA GRANT PROGRAM 49,347 823,529 872,876 861,986 - 10,890 AGENCY TOTAL 77,699 1,359,688 1,437,387 1,426,497 - 10,890 AGENCY TOTAL 428,973,942 939,348,982 1,368,322,924 877,542,203 - 490,780,721 LESS INTERAGENCY TRANSFERS 428,973,942 895,221,853 1,324,195,795 833,415,074 - 490,780,721 TOTAL FEDERAL AND OTHER GRANTS 428,973,942 895,221,853 1,324,195,795 833,415,074 - 490,786,721 TOTAL FEDERAL AND OTHER GRANTS 428,973,942 895,221,853 1,324,195,795 833,415,074 - 490,786,721 TOTAL FEDERAL AND OTHER GRANTS 428,973,942 895,221,853 1,324,195,795 833,415,074 - 490,786,721 TOTAL FEDERAL AND OTHER GRANTS 428,973,942 895,221,853 1,324,195,795 833,415,074 - 490,786,721 TOTAL FEDERAL AND OTHER GRANTS 428,973,942 895,221,853 1,324,195,795 833,415,074 - 490,786,721 TOTAL FEDERAL AND OTHER GRANTS 428,973,942 895,221,853 1,324,195,795 833,415,074 - 490,786,721 TOTAL FEDERAL AND OTHER GRANTS 428,973,942 895,221,853 1,324,195,795 833,415,074 - 490,786,721 TOTAL FEDERAL AND OTHER GRANTS 428,973,942 895,221,853 1,324,195,795 833,415,074 - 490,786,721 TOTAL FEDERAL AND OTHER GRANTS 428,973,942 848,942 1,448,943 1,448,943 1,448,943 1,448,943 1,448,943 1,448,943 1,448,943		•		•		•	-
19,444 261,075 280,519 41,446 239,073 238,585 239,585 239,585 239,585 239,585 239,585 239,585 239,585 239,585 239,585 239,585 239,585 239,585 239,585 239,585 239,585 239,585 239,585 239,585 239,585 239,585 239,585 239,585 239,585 239,585 239,585 239,585 239,585 239,585 239,585 239,585 239,585 239,585 239,585 239,585 239,585 239,585 239,585 239,585 239,585 239,585 239,585 239,585 239,585 239,585 239,585 239,585 239,585 239,585 239,585 239,585 239,585 239,585 239,585 239,585 239,585 239,585 239,585 239,585 239,585 239,585 239,585 239,585 239,585 239,585 239,585 239,585 239,585 239,585 239,585 239,585 239,585 239,585 239,585 239,585 239,585 239,585 239,585 239,585 239,585 239,585 239,585 239,585 239,585 239,585 239,585 239,585 239,585 239,585 239,585 239,585 239,585 239,585 239,585 239,585 239,585 239,585 239,585 239,585 239,585 239,585 239,585 239,585 239,585 239,585 239,585 239,585 239,585 239,585 239,585 239,585 239,585 239,585 239,585 239,585 239,585 239,585 239,585 239,585 239,585 239,585 239,585 239,585 239,585 239,585 239,585 239,585 239,585 239,585 239,585 239,585 239,585 239,585 239,585 239,585 239,585 239,585 239,585 239,585 239,585 239,585 239,585 239,585 239,585 239,585 239,585 239,585 239,585 239,585 239,585 239,585 239,585 239,585 239,585 239,585 239,585 239,585 239,585 239,585 239,585 239,585 239,585 239,585 239,585 239,585 239,585 239,585 239,585 239,585 239,585 239,585 239,585 239,585 239,585 239,585 239,585 239,585 239,585 239,585 239,585 239,585 239,585 239,585 239,585 239,585 239,585 239,585 239,585 239,585 239,585 239,585 239,585 239,585 239,585 239,585 239,585 239,585 239,585 239,585 239,58		19,085	45,000	64,085		-	18,771
93586 STATE COURT IMPROVEMENT PROGRAM 93597 GRANTS FOR ACCESS & VISITATION PROGRAMS 117,865 118,503 104,147 112,650 118,976 3,674 AGENCY TOTAL 9,387,226 10,939,365 20,326,591 10,005,384 10,321,207 PUBLIC DEFENDER SERVICES COMMISSION 16523 JUVENILE ACCOUNTABILITY INCENTIVE 28,352 33,159 561,511 561,511 - 16549 PART E - STATE CHALLENGE ACTIVITIES 3,000 3,000 3,000 3,000 16579 BYRNE FORMULA GRANT PROGRAM 49,347 49,347 823,529 872,876 861,986 10,890 AGENCY TOTAL 77,699 1,359,688 1,437,387 1,426,497 10,890 10548 10548,973,942 10548,973,942 10548,973,942 10548,973,942 10548,973,942 10548,973,942 10548,973,942 10548,973,942 10548,973,942 10548,973,942 10548,973,942 10548,973,942 10548,973,942 10548,973,942 10548,973,942 10548,973,942 10548,973,942 10548,973,942 10548,973,942 10548,973,942 10548,973,942 10548,973,942 10548,973,942 10548,973,942 10548,973,942 10548,973,942 10548,973,942 10548,973,942 10548,973,942 10548,973,942 10548,973,942 10548,973,942 10548,973,942 10548,973,942 10548,973,942 10548,973,942 10548,973,942 10548,973,942 10548,973,942 10548,973,942 10548,973,942 10548,973,942 10548,973,942 10548,973,942 10548,973,942 10548,973,942 10548,973,942 10548,973,942 10548,973,942 10548,973,942 10548,973,942 10548,973,942 10548,973,942 10548,973,942 10548,973,942 10548,973,942 10548,973,942 10548,973,942 10548,973,942 10548,973,942 10548,973,942 10548,973,942 10548,973,942 10548,973,942 10548,973,942 10548,973,942 10548,973,942 10548,973,942 10548,973,942 10548,973,942 10548,973,942 10548,973,942 10548,973,942 10548,973,942 10548,973,942 10548,973,942 10548,973,942 10548,973,942 10548,973,942 10548,973,942 10548,973,942 10548,973,942 10548,973,942 10548,973,942 10548,973,942 10548,973,942 10548,973,942 10548,973,942 10548,973,942 10548,973,942 10548,973,942 10548,973,942 10548,973,942 10548,973,942 10548,973,942 10548,973,942 10548,973,942 10548,973,942 10548,973,942 10548,973,942 10548,973,942 10548,973,942 10548,973,942 10548,973,942 10548,973,973,942 10548,973,942 10548,973,942 10548,973,942 10548,973,942 10					-		-
93597 GRANTS FOR ACCESS & VISITATION PROGRAMS 18,503 104,147 122,650 118,976 - 3,674 AGENCY TOTAL PUBLIC DEFENDER SERVICES COMMISSION 16523 JUVENILE ACCOUNTABILITY INCENTIVE 28,352 533,159 561,511 561,511 - 1 16549 PART E - STATE CHALLENGE ACTIVITIES - 3,000 3,000 3,000 - 1 16579 BYRNE FORMULA GRANT PROGRAM 49,347 823,529 872,876 861,986 - 10,890 AGENCY TOTAL 77,699 1,359,688 1,437,387 1,426,497 - 10,890 TOTALS 428,973,942 939,348,982 1,368,322,924 877,542,203 - 490,780,721 LESS INTERAGENCY TRANSFERS (44,127,129) (44,127,129) (44,127,129) - 1 TOTAL FEDERAL GRANTS 428,973,942 895,221,853 1,324,195,795 833,415,074 - 490,780,721 TOTAL FEDERAL AND OTHER GRANTS 700,079,861 1,195,120,129 1,895,199,990 1,098,258,283 120,076 796,821,631				•	-	-	
AGENCY TOTAL 9,387,226 10,939,365 20,326,591 10,005,384 - 10,321,207 PUBLIC DEFENDER SERVICES COMMISSION 16523 JUVENILE ACCOUNTABILITY INCENTIVE 28,352 533,159 561,511 561,511 - 16549 PART E - STATE CHALLENGE ACTIVITIES - 3,000 3,000 3,000 - 16579 BYRNE FORMULA GRANT PROGRAM 49,347 823,529 872,876 861,986 - 10,890 AGENCY TOTAL 77,699 1,355,688 1,437,387 1,426,497 - 10,890 TOTALS 428,973,942 939,348,982 1,368,322,924 877,542,203 - 490,780,721 LESS INTERAGENCY TRANSFERS (44,127,129) (44,127,129) (44,127,129) TOTAL FEDERAL GRANTS 428,973,942 895,221,853 1,324,195,795 833,415,074 - 490,780,721 TOTAL FEDERAL AND OTHER GRANTS 700,079,861 1,195,120,129 1,895,199,990 1,098,258,283 120,076 796,821,631					-	-	•
PUBLIC DEFENDER SERVICES COMMISSION 16523 JUVENILE ACCOUNTABILITY INCENTIVE 28,352 533,159 561,511 561,511 - 16549 PART E - STATE CHALLENGE ACTIVITIES - 3,000 3,000 3,000 - 16579 BYRNE FORMULA GRANT PROGRAM 49,347 823,529 872,876 861,986 - 10,890 AGENCY TOTAL 77,699 1,359,688 1,437,387 1,426,497 - 10,890 TOTALS 428,973,942 939,348,982 1,368,322,924 877,542,203 - 490,780,721 LESS INTERAGENCY TRANSFERS - (44,127,129) (44,127,129) (44,127,129) (44,127,129) - 490,780,721 TOTAL FEDERAL AND OTHER GRANTS 428,973,942 895,221,853 1,324,195,795 833,415,074 - 490,780,721 TOTAL FEDERAL AND OTHER GRANTS 700,079,861 1,195,120,129 1,895,199,990 1,098,258,283 120,076 796,821,631						-	
16523 JUVENILE ACCOUNTABILITY INCENTIVE 28,352 533,159 561,511 561,511 - 16549 PART E - STATE CHALLENGE ACTIVITIES - 3,000 3,000 3,000 3,000 16579 BYRNE FORMULA GRANT PROGRAM 49,347 823,529 872,876 861,986 10,890 AGENCY TOTAL 77,699 1,359,688 1,437,387 1,426,497 10,890 TOTALS 428,973,942 939,348,982 1,368,322,924 877,542,203 490,780,721 LESS INTERAGENCY TRANSFERS - (44,127,129) (44,127,129) (44,127,129) - 490,780,721 TOTAL FEDERAL GRANTS 428,973,942 895,221,853 1,324,195,795 833,415,074 - 490,780,721 TOTAL FEDERAL AND OTHER GRANTS 700,079,861 1,195,120,129 1,895,199,990 1,098,258,283 120,076 796,821,631	n	, , ,	,	-,,-/-	- 3,500,004	-	1041401
16549 PART E - STATE CHALLENGE ACTIVITIES 3,000 3,000 3,000 3,000 3,000 16579 BYRNE FORMULA GRANT PROGRAM 49,347 823,529 872,876 861,986 10,890 428,973,942 3,595,688 1,437,387 1,426,497 10,890 1,000 1,400 1,400 1,400 1,400 1,400 1,400 1,400 1,400 1,400 1,400 1,400 1,400 1,400 1,400 1,400 1,400 1,400 1,400 1,400 1,400 1,400 1,400 1,400 1,400 1,400 1,400 1,400 1,400 1,400 1,400 1,400 1,400 1,400 1,400 1,400 1,400 1,400 1,400 1,400 1,400 1,400 1,400 1,400 1,400 1,400 1,400 1,400 1,400 1,400 1,400 1,400 1,400 1,400 1,400 1,400 1,400 1,400 1,400 1,400 1,400 1,400 1,400 1,400 1,400 1,400 1,400 1,400 1,400 1,400 1,400 1,400 1,400 1,400 1,400 1,400 1,400 1,400 1,400 1,400 1,400 1,400 1,400 1,400 1,400 1,400 1,400 1,400 1,400 1,400 1,400 1,400 1,400 1,400 1,400 1,400 1,400 1,400 1,400 1,400 1,400 1,400 1,400 1,400 1,400 1,400 1,400 1,400 1,400 1,400 1,400 1,400 1,400 1,400 1,400 1,400 1,400 1,400 1,400 1,400 1,400 1,400 1,400 1,400 1,400 1,400 1,400 1,400 1,400 1,400 1,400 1,400 1,400 1,400 1,400 1,400 1,400 1,400 1,400 1,400 1,400 1,400 1,400 1,400 1,400 1,400 1,400 1,400 1,400 1,400 1,400 1,400 1,400 1,400 1,400 1,400 1,400 1,400 1,400 1,400 1,400 1,400 1,400 1,400 1,400 1,400 1,400 1,400 1,400 1,400 1,400 1,400 1,400 1,400 1,400 1,400 1,400 1,400 1,400 1,400 1,400 1,400 1,400 1,400 1,400 1,400 1,400 1,400 1,400 1,400 1,400 1,400 1,400 1,400 1,400 1,400 1,400 1,400 1,400 1,400 1,400 1,400 1,400 1,400 1,400 1,400 1,400 1,400 1,400 1,400 1,400 1,400 1,400 1,400 1,400 1,400 1,400 1,400 1,400 1,400 1,400 1,400 1,400 1,400 1,400 1,400 1,400 1							•
16579 BYRNE FORMULA GRANT PROGRAM AGENCY TOTAL 49,347 7,699 1,359,688 1,437,387 1,426,497 - 10,890 1,359,688 1,437,387 1,426,497 - 10,890 1,359,688 1,437,387 1,426,497 - 10,890 1,359,688 1,437,387 1,426,497 - 10,890 1,359,688 1,437,387 1,426,497 - 10,890 1,359,688 1,437,387 1,426,497 - 490,780,721 1,452,102 1,452,102 1,452,102 1,452,102 1,452,102 1,452,102 1,452,102 1,452,102 1,452,102 1,452,102 1,452,102 1,452,102 1,452,102 1,452,102 1,452,102 1,452,102 1,452,102 1,452,102 1,452,102 1,452,102 1,452,102 1,452,102 1,452,102 1,452,102 1,452,102 1,452,102 1,452,102 1,452,102 1,452,102 1,452,102 1,452,102 1,452,102 1,452,102 1,452,102 1,452,102 1,452,102 1,452,102 1,452,102 1,452,102 1,452,102 1,452,102 1,452,102 1,452,102 1,452,102 1,452,102 1,452,102 1,452,102 1,452,102 1,452,102 1,452,102 1,452,102 1,452,102 1,452,102 1,452,102 1,452,102 1,452,102 1,452,102 1,452,102 1,452,102 1,452,102 1,452,102 1,452,102 1,452,102 1,452,102 1,452,102 1,452,102 1,452,102 1,452,102 1,452,102 1,452,102 1,452,102 1,452,102 1,452,102 1,452,102 1,452,102 1,452,102 1,452,102 1,452,102 1,452,102 1,452,102 1,452,102 1,452,102 1,452,102 1,452,102 1,452,102 1,452,102 1,452,102 1,452,102 1,452,102 1,452,102 1,452,102 1,452,102 1,452,102 1,452,102 1,452,102 1,452,102 1,452,102 1,452,102 1,452,102 1,452,102 1,452,102 1,452,102 1,452,102 1,452,102 1,452,102 1,452,102 1,452,102 1,452,102 1,452,102 1,452,102 1,452,102 1,452,102 1,452,102 1,452,102 1,452,102 1,452,102 1,452,102 1,452,102 1,452,102 1,452,102 1,452,102 1,452,102 1,452,102 1,452,102 1,452,102 1,452,102 1,452,102 1,452,102 1,452,102 1,452,102 1,452,102 1,452,102 1,452,102 1,452,102 1,452,102 1,452,102 1,452,102 1,452,102 1,452,102 1,452,102 1,452,102 1,452,102 1,452,102 1,452,102 1,452,102 1,452,102 1,452,102 1,452,102 1,452,102 1,452,102 1,452,102 1,452,102 1,452,102 1,452,102 1,452,102 1,452,102 1,452,102 1,452,102 1,452,102 1,452,102 1,452,102 1,452,102 1,452,102 1,452,102 1,452,102 1,452,102 1,452,102 1,452,102 1,452,102 1,452,102 1,452,102 1,452,1		28,352			561,511		-
AGENCY TOTAL 77,699 1,359,688 1,437,387 1,426,497 - 10,890 TOTALS 428,973,942 939,348,982 1,368,322,924 877,542,203 - 490,780,721 LESS INTERAGENCY TRANSFERS - (44,127,129) (44,127,129) (44,127,129) TOTAL FEDERAL GRANTS 428,973,942 895,221,853 1,324,195,795 833,415,074 - 490,780,721 TOTAL FEDERAL AND OTHER GRANTS 700,079,861 1,195,120,129 1,895,199,990 1,098,258,283 120,076 796,821,631		40.0:-		•		-	· · · -
TOTALS 428,973,942 939,348,982 1,368,322,924 877,542,203 - 490,780,721 LESS INTERAGENCY TRANSFERS - (44,127,129) (44,127,129) (44,127,129) - (44,127,129) TOTAL FEDERAL GRANTS 428,973,942 895,221,853 1,324,195,795 833,415,074 - 490,780,721 TOTAL FEDERAL AND OTHER GRANTS 700,079,861 1,195,120,129 1,895,199,990 1,098,258,283 120,076 796,821,631		-				-	
LESS INTERAGENCY TRANSFERS - (44,127,129) (44,127,129) (44,127,129) - 490,780,721 TOTAL FEDERAL GRANTS 428,973,942 895,221,853 1,324,195,795 833,415,074 - 490,780,721 TOTAL FEDERAL AND OTHER GRANTS 700,079,861 1,195,120,129 1,895,199,990 1,098,258,283 120,076 796,821,631							
TOTAL FEDERAL GRANTS 428,973,942 895,221,853 1,324,195,795 833,415,074 - 490,780,721 TOTAL FEDERAL AND OTHER GRANTS 700,079,861 1,195,120,129 1,895,199,990 1,098,258,283 120,076 796,821,631		740,7/3,742				•	490,780,721
TOTAL FEDERAL AND OTHER GRANTS 700,079,861 1,195,120,129 1,895,199,990 1,098,258,283 120,076 796,821,631		478 973 942				*	400 700
CRAND TOTALS							
S 13,410,310,846 S 1,002,146,509 S 14,412,457,355 S 13,285,284,141 S 161,727,655 S 965,445,559				1,895,199,990	1,098,258,283	120,076	796,821,631
	GRAND I OTALS	5 13,410,310,846	\$ 1,002,146,509	S 14,412,457,355	\$ 13,285,284,141	\$ 161,727,655	\$ 965,445,559

. .

SPECIAL REVENUE FUNDS

Statements:

EXHIBIT C

Balance Sheet

SCHEDULE C-1

Statement of Cash Receipts and Disbursements

Comments:

Special revenue funds account for the proceeds of specific revenue sources (other than for major capital projects) that are legally restricted to expenditure for specified purposes.

Transportation Fund Statements:

SCHEDULE C-2

Balance Sheet

SCHEDULE C-3

Statement of Unappropriated Surplus

SCHEDULE C-4

Statement of Estimated and Realized Revenue

SCHEDULE C-5

Statement of Appropriations and Expenditures

Comments:

The Transportation Fund operates under a budget adopted by the General Assembly. Its major sources of revenue are motor fuels taxes and motor vehicle receipts.

Other Budgeted Special Revenue Funds:

SCHEDULE C-6

Statement of Appropriations and Expenditures

SPECIAL REVENUE FUNDS BALANCE SHEET JUNE 30, 2002

ASSETS

FUND NO.		CASH AND SHORT TERM INVESTMENTS	ACCRUED TAXES AND INTEREST RECEIVABLE	FEDERAL AND OTHER GRANTS RECEIVABLE AND UNEXPENDED	LOANS RECEIVABLE	DUE FROM OTHER FUNDS
1102	Expressway Repair	\$ 725,446	\$ -	\$ -	\$ -	\$ -
1103	Banking	24,046,572	-	<u>.</u>		
1104	Insurance	8,309,598	_			28,046
1105 -		30,250,470	_	<u>.</u> .	78,030	28,040
1106	Consumer Counsel and Public Utility Control	4,624,011	_	_	70,030	-
1108	Workers Compensation	13,167,038	_	_	_	81,617
1111	Siting Council	244,538	_		_	81,017
1114	Mashantucket Pequot and Mohegan Fund	13,000,000	_	_	_	-
1115	Soldiers, Sailors and Marines	39,819	_	_	_	-
1120	Public Bus Transportation	3,442,762	_	_	_	
1123	Municipal Employees Retirement	1,110,181	_	_		-
1129	Regional Market Operation	641,625	_	_		_
1139	Criminal Injuries Compensation Fund	2,343,180	· -	_	_	11,038
1143	Vending Facilities Operators Fringe Benefits	13,358		_	_	153
1154	Recreation and Natural Heritage Trust	1,655,283	-	_	_	133
1163	State University Operating Fund	69,492,956	_	-	_	406,088
1164	Regional Comm/Tech Colleges Operating Fund	49,581,573	_		_	225,948
1169.	Tax Exempt Proceeds Fund	44,591,690	_	-		223,740
	Environmental Quality	27,406,307	-			3,446,110
1181	Conservation Fund	7,307,130	-	•	_	1,875
1201 .	Transportation	163,159,486	41,253,060	219,507,821		11,500,000
1400	Special Assesment Unemployment Compensation	2,328,424		,	_	11,500,000
1501	Economic Development	18,233,423	-	_	6,396,311	_
1502	Economic Assistance Bond Fund	(16,240,307)	-	-	-	
1503	-Economic Assistance Revolving Fund	22,536,770		<u>.</u>	85,624,220	-
1504	Connecticut Works	3,977,706		-	58,138,312	-
1507	Tobacco Settlement	69,958	-	-	•	27,167
	Individual Development Account Reserve Fund	100,575	-	-		
	Housing Repayment & Revolving Loans - Taxable	15,466,714	-		130,293,016	-
	Housing Repayment & Revolving Loans - Tax Exempt	2,507,848	-	-	-	-
1801	Housing Assistance Bond Fund - Taxable	5,334,944	.	•	-	
	Housing Assistance Bond Fund - Tax Exempt	19,674,576	-	4		_
1824	Vocational Education Equipment	51,112	-	-	_	_
	Flood Relief Purposes	28,422	-	-	-	-
1832	High Technology Development	51,737	-	-	-	-
1842 🗓	1 - F	5,378	-	-	•	-
1843	Child Care Facilities	160,000	-	•	•	
1864	Estuarine Embayments Grants	48,750	•	•	-	-
	Local Capital Improvement	2,653	-	•	-	-
1872	Capital Equipment Purchase	6,964,213	-	•	-	-
	Economic Development and Other Grants	1,876,880	-	-	•	-
1877	Shellfish	249,967	-	• •	-	-
	Housing for Homeless Persons with AIDS	.105,394	-	-	-	-
1900	Budget Reserve	594,697,530	-	-	· -	-
	Bond Exemption Acquisition Fund	4,034	-	· -		
1961	Special Contaminated Property Remediation/Insurance	(232,015)	-	-	·	-
	Hartford Downtown Redevelopment	34,752,422	-	-	<u>-</u>	-
	Employment Security	1,656,609	-	-	-	25,061
	Grants to Local Governments and Others	63,511,868	-	-	-	· <u>-</u>
	University/Health Center Operating Fund	106,461,890	-	• *	•	671,882
various	University/Health Center Research Foundation	39,579,989		<u> </u>	<u> </u>	44,630
	Totals	\$1,389,120,487	\$41,253,060	\$ 219,507,821	\$280,529,889	\$16,469,615

LIABILITIES, RESERVES, FUND BALANCES AND SURPLUS

					-	•			TOTAL
					DEFERRED				LIABILITIES,"
				DUE TO	FEDERAL AND	RESERVE		FUND	RESERVES,
LONG TE	PM		TOTAL	OTHER	OTHER GRANT		APPROPRIATIONS	BALANCES	FUND BALANCES
INVESTME		•	ASSETS	FUNDS	REVENUE	RECEIVABLES		AND SURPLUS	
INVESTIVE	1113	•	ASSETS	FONDS	REVENUE	RECEIVABLES	CONTINUED	AND SURPLUS	AND SURPLUS
\$	-	\$	725,446	\$ -	\$ -	\$ -	\$ 21,288	\$ 704,158	\$ 725,446
	-		24,046,572		•	-	510,000	23,536,572	24,046,572
	-		8,337,644	-	-		556,901	7,780,743	8,337,644
	-		30,328,500	-		78,030	4,465	30,246,005	30,328,500
			4,624,011	-	-		•	4,624,011	
			13,248,655	_			-	13,248,655	13,248,655
• •			244,538	-	. •	-	6,193	238,345	244,538
	-		13,000,000	-	-	-	•	13,000,000	13,000,000
	_		39,819	-	-	_		39,819	39,819
			3,442,762	-	-		2,091,864	1,350,898	3,442,762
	-		1,110,181	•	<u>.</u> .		275,492	834,689	1,110,181
			641,625	-	_	_	2.0,.,2	641,625	641,625
	-		2,354,218	•		-		2,354,218	2,354,218
• ′	_		13,511	-		_	1,009	12,502	13,511
•			1,655,283	_			1,207,845	447,438	1,655,283
			69,899,044			_	143,316,182	(73,417,138)	
			49,807,521				71,980,642	(22,173,121)	49,807,521
			44,591,690	_		_	44,591,690	(22,173,121)	44,591,690
			30,852,417	_	_		9,098,416	21,754,001	
			7,309,005			_	3,537,098	3,771,907	7,309,005
	_		435,420,367		12,499,111	-	233,239,398	189,681,858	
			2,328,424	•	-, .,,,,,,,,,,,,,,,,,,,,,,,,,,,,,,,,,,,		233,237,370	2,328,424	
			24,629,734	-		6,396,311	8,384,048		24,629,734
			(16,240,307)	-	-	0,570,511	25,162,787	(41,403,094)	
			108,160,990	-	_	85,624,220	2,065,475	20,471,295	108,160,990
			62,116,018	-		58,138,312	-,000,	3,977,706	62,116,018
-	-		97,125	· •	-		•	97,125	97,125
383,	873		484,448	-	-		483,423	1,025	484,448
	-		145,759,730	•	-	. 130,293,016	3,633,103	11,833,611	145,759,730
•			2,507,848	-	-	-	•	2,507,848	2,507,848
	-		5,334,944	•	-	-	10,700,763	(5,365,819)	5,334,944
	•		19,674,576	-	- ,	•	14,377,264	5,297,312	19,674,576
	-		51,112	-	•	•	-	51,112	51,112
	-		28,422	-	-	-	3,932	24,490	28,422
	•		51,737	-	-	-	49,617	2,120	51,737°
	•		5,378	•	-	•	•	5,378	5,378
	•		160,000	-	-		-	160,000	160,000
	-		48,750	-	-	•	48,750	·	48,750
	•		2,653	•	•	-	891	1,762	2,653
	•		6,964,213	-	-	-	27,966,378	(21,002,165)	6,964,213
	•		1,876,880	-	-	•	4,294,225	(2,417,345)	1,876,880
	-		249,967	-	-	•	-	249,967	249,967
•	•		105,394	-	-	-	550,000	(444,606)	105,394
	•		594,697,530	594,697,530		-	-	•	594,697,530
	-		4,034	-	-	-	548	3,486	4,034
	- .		(232,015)	٠.	-	·. •		(232,015)	(232,015)
	-		34,752,422	•	-		214,534,110	(179,781,688)	34,752,422
*	•		1,681,670	-		•	17,695,224	(16,013,554)	
	•		63,511,868	•	-	· •	130,335,598	(66,823,730)	
. :	•		107,133,772	-	-	•	52,192,199	. 54,941,573	107,133,772
<u> </u>	<u> </u>	_	39,624,619	<u>-</u>	. 	·	12,158,758	27,465,861	39,624,619
\$ 383,	873 ·	S	1,947,264,745	-\$594,697,530	\$12,499,111	\$ 280,529,889	\$1,035,075,576	\$ 24,462,639	\$ 1,947,264,745
	== :	. ==		(. ==== ,				

SPECIAL REVENUE FUNDS STATEMENT OF CASH RECEIPTS AND DISBURSEMENTS FISCAL YEAR ENDED JUNE 30, 2002

RECEIPTS AND

FUND		CASH AND SHORT TERM INVESTMENTS		OTHER	SALE OF
NO.		JULY 1, 2001	TAXES	RECEIPTS	BONDS
1011	Workers' Compensation Loss Portfolio	\$ ·-	\$ -	\$ -	\$ 53,000,000
1102	Expressway Repair	725,446			-
1103	Banking	22,440,173	-	15,149,765	_
1104	Insurance	9,234,280	-	20,081,894	_
1105	Probate Court Administration	26,704,724	-	10,195,252	-
1106	Consumer Counsel and Public Utility Control	5,924,096	-	17,562,133	
1108	Workers' Compensation	13,389,244	-	20,672,581	
1111	Siting Council	364,687	<u>-</u> :	1,262,035	
1114	Mashantucket Pequot and Mohegan Fund	314,147	-		_
1115	Soldiers, Sailors and Marines	626,506	•	•	
1120	Public Bus Transportation	3,796,760	•	22,465,714	-
1123	Municipal Employees Retirement	1,203,901	-	1,084,262	-
1129	Regional Market Operations	666,381	-	894,638	-
1139	Criminal Injuries Compensation	1,282,180	-	2,457,571	-
1143	Vending Facilities Operators Fringe Benefits	24,922	-	29,738	•
1154	Recreation and Natural Heritage Trust	1,631,326	-	23,957	
1163	State University Operating Fund	77,898,322		412,792,049	
1164	Regional Comm/Tech Colleges Operating Fund	41,264,009		109,739,774	-
1169	Tax Exempt Proceeds Fund	44,581,128	-	39,721,249	
1175	Low-Level Radioactive Waste Management Fund	2,010,951	•	42,834	-
1177	Environmental Quality	22,652,374	22,751,621	7,841,929	-
1181 -	Conservation Fund	6,689,671	3,000,000	10,427,117	-
1201	Transportation	136,338,972	537,823,555	480,059,718	•
1400	Special Assesment Unemployment Compensation	759,080	3,473,791	25,776	-
1501	Economic Development	17,754,520	-	2,328,190	-
1502	Economic Assistance Bond Fund	(17,313,266)	•	237,829	48,300,128
1503	Economic Assistance Revolving Fund	21,140,195	-	3,944,447	. •
1504	Connecticut Works	3,977,706	-	-	-
1507	Tobacco Settlement	1,408,075	-	140,063,004	-
1508	Individual Development Account Reserve Fund	335,992	•	283,403	•
1601	Housing Repayment & Revolving Loans - Taxable	14,914,874	-	3,073,923	•
1602	Housing Repayment & Revolving Loans - Tax Exempt	2,462,348	-	45,500	-
1801	Housing Assistance Bond Fund - Taxable	6,475,082	•	20,804	10,940,000
1802	Housing Assistance Bond Fund - Tax Exempt	4,599,972	-	68,920	20,615,000
1824	Vocational Education Equipment	51,112	-	•	-
1825	Flood Relief Purposes	28,422	-		-
1832	High Technology Development	46,980	-	-	-
1842	Vocational Education Equipment	5,378	-	•	-
1843	Child Care Facilities	100,000	-	-	260,000
1864 1870	Estuarine Embayments Grants	48,750	-	-	-
1872	Local Capital Improvement	(7,498,181)	-	995	37,500,000
	Capital Equipment Purchase Economic Development and Other Grants	5,589,196	- '	25,572	20,643,076
1874 1877	Shellfish	3,038,217	•	16,046	-
1879		249,967	-	122.255	•
1900	Housing for Homeless Persons with AIDS Budget Reserve	328,039	-	177,355	-
1951	Bond Exemption Acquisition Fund	564,037,776	-	•	-
1931	Special Contaminated Property Remediation/Insurance	4,034	-	77.012	270 000
1961	Hartford Downtown Redevelopment	(119,828)	-	77,813	270,000
Various	•	75,020,154	•	- 	63,198,312
Various Various	Employment Security Grants to Local Governments and Others	8,360,725	-	70,718,610	122 104 054
Various		26,400,340	-	212,056	132,106,076
Various Various	University/Health Center Descarch Foundation	96,422,843	-	807,914,662	-
v al lous	University/Health Center Research Foundation	35,193,132	0.7/7.0:5:	138,190,799	-
•		\$ 1,283,585,834	\$ 567,048,967	\$ 2,339,929,914	\$ 386,832,592

TRANSFERS

DISBURSEMENTS

INTERFUND TRANSFERS	TRANSFERS FROM TRUSTEE OR TRUST FUND	TOTALS	CURRENT EXPENSE FIXED CHARGES AND CAPITAL OUTLAY	S PURCHASE OF LONG TERM INVESTMENTS	TOTAL DISBURSEMENTS	CASH AND SHORT TERM INVESTMENTS JUNE 30, 2002
s -	\$ -	\$ 53,000,000	\$ 53,000,000	\$ -	\$ 53,000,000	\$ -
-		725,446	•	•	-	725,446
-		37,589,938	13,543,366	•	13,543,366	24,046,572
74,849	-	29,391,023	21,081,425	-	21,081,425	8,309,598
(1,137,271)	-	35,762,705	5,512,235	-	5,512,235	30,250,470
•	-	23,486,229	18,862,218	. •	18,862,218	4,624,011
189,223	-	34,251,048	21,084,010	-	21,084,010	13,167,038
•	-	1,626,722	1,382,184	•	1,382,184	244,538
147,685,853	-	148,000,000	135,000,000	-	135,000,000	13,000,000
2,620,672	-	3,247,178	3,207,359	-	3,207,359	39,819
-	•	26,262,474	22,819,712	•	22,819,712	3,442,762
•	-	2,288,163	1,177,982	-	1,177,982	1,110,181
•	-	1,561,019	919,394	-	919,394	641,625
10,889	-	3,750,640	1,407,460	•	1,407,460	2,343,180
-	-	54,660	41,302	-	41,302	13,358
-	•	1,655,283	-		-	1,655,283
(15,975,170)	•	474,715,201	405,222,245	-	405,222,245	69,492,956
507,595	•	151,511,378	101,929,805	-	101,929,805	49,581,573
-	-	84,302,377	39,710,687	-	39,710,687	44,591,690
(2,062,015)	8,279	49	49	-	49	-
5,809,840	.=	59,055,764	31,649,457	-	31,649,457	27,406,307
(408,651)	•	19,708,137	12,401,007	-	12,401,007	7,307,130
(2,922,041)	•	1,151,300,204	988,140,718	-	988,140,718	163,159,486
(1,800,115)	25,582	2,484,114	155,690	-	155,690	2,328,424
•	-	20,082,710	1,849,287	-	1,849,287	18,233,423
-	-	31,224,691	47,464,998	-	47,464,998	(16,240,307)
•	-	25,084,642	2,547,872	-	2,547,872	22,536,770
- (1.11.101.101)		3,977,706	•	•	•	3,977,706
(141,401,121)	•	69,958	124.047	383,873	518,820	69,958
-	-	619,395 17,988,797	134,947 2,522,083	303,073	2,522,083	100,575 15,466,714
-	•	2,507,848	2,322,063	_	2,322,063	2,507,848
-	_	17,435,886	12,100,942	-	12,100,942	5,334,944
_	_	25,283,892	5,609,316	_	5,609,316	19,674,576
_	_	51,112	5,005,510	-	5,005,510	51,112
	-	28,422	-	-	-	28,422
_	-	46,980	(4,757)	-	(4,757)	51,737
-	_	5,378	-	-	-	5,378
-	-	360,000	200,000	_	200,000	160,000
-	-	48,750	•	-	-	48,750
-	-	30,002,814	30,000,161	-	30,000,161	2,653
•	-	26,257,844	19,293,631	-	19,293,631	6,964,213
-	-	3,054,263	1,177,383	-	1,177,383	1,876,880
-	•	249,967	•	-	-	249,967
-	-	505,394	400,000	-	400,000	105,394
30,659,754	-	594,697,530	-	-	-	594,697,530
-	-	4,034	-	-	-	4,034
-	-	227,985	460,000	-	460,000	(232,015)
-	-	138,218,466	103,466,044	- .	103,466,044	34,752,422
3,357,904	-	82,437,239	80,780,630	•	80,780,630	1,656,609
	· -	158,718,472	95,206,604	-	95,206,604	63,511,868
189,597	-	904,527,102	798,065,212	, -	798,065,212	106,461,890
98,160	-	173,482,091	133,902,102	-	133,902,102	39,579,989
\$ 25,497,952	\$ 33,861	\$ 4,602,929,120	\$ 3,213,424,760	\$ 383,873	\$ 3,213,808,633	\$ 1,389,120,487

TRANSPORTATION FUND BALANCE SHEET JUNE 30, 2002

Assets	
Cash and Short Term Investments	\$ 163,159,486
Accrued Taxes Receivable	37,169,000
Accrued Interest Receivable	4,084,060
Federal and Other Grants Receivable	14,460,651
Unexpended Grant Awards	205,047,170
Due from Other Funds - Year End Adjustments	11,500,000
Total Assets	\$ 435,420,367
Liabilities, Reserves and Surplus	·
Liabilities	
Deferred Federal and Other Grant Revenue	\$ 12,499,111
Reserves	
Appropriations to be Continued to Fiscal Year 2002-2003	222 220 200
Appropriations to be Continued to Fiscal Teal 2002-2003	233,239,398
Unappropriated Surplus - Schedule C-3	189,681,858
Total Liabilities, Reserves and Surplus	\$ 435,420,367

TRANSPORTATION FUND STATEMENT OF UNAPPROPRIATED SURPLUS FISCAL YEAR ENDED JUNE 30, 2002

Realized Revenue - Schedule C-4	\$ 1,000,118,611
Expenditures - Schedule C-5	975,880,255
Excess Revenue over Expenditures	24,238,356
Miscellaneous Adjustments	3,166,875
Prior Year Budgeted Appropriations Continued to Fiscal Year 2001-2002	54,748,268
Budgeted Appropriations Continued to Fiscal Year 2002-2003	(28,192,228)
Surplus	53,961,271
Unappropriated Surplus, July 1, 2001	135,720,587
Unappropriated Surplus, June 30, 2002	\$ 189,681,858

TRANSPORTATION FUND STATEMENT OF ESTIMATED AND REALIZED REVENUE FISCAL YEAR ENDED JUNE 30, 2002

	Realized <u>Revenue</u>	Budgeted <u>Revenue</u>	Realized Over (Under) <u>Budgeted</u>
TAXES	•	÷	_
Motor Fuels Tax	\$ 430,287,048	\$ 413,900,000	\$ 16,387,048
Oil Companies	46,000,000	46,000,000	· -
Sales Tax - DMV	65,223,507	60,000,000	5,223,507
Totals	541,510,555	519,900,000	21,610,555
Less Refunds of Taxes	(7,776,572)	(5,500,000)	(2,276,572)
Net Taxes	533,733,983	514,400,000	19,333,983
OTHER REVENUE		40.5.00.000	
Motor Vehicle Receipts	200,690,202	197,300,000	3,390,202
Licenses, Permits and Fees	130,703,846	123,000,000	7,703,846
Interest Income	40,479,951	37,000,000	3,479,951
Federal Grants	3,310,446	3,000,000	310,446
Transfers to Other Funds	(3,000,000)	(3,000,000)	-
Transfers to Emissions Enterprise Fund	(6,500,000)	(6,500,000)	
Totals	365,684,445	350,800,000	14,884,445
Less Refunds of Payments	(2,524,621)	(2,800,000)	275,379
Net Other Revenue	363,159,824	348,000,000	15,159,824
Total Budgeted Revenue	896,893,807	\$ 862,400,000	\$ 34,493,807
Restricted Federal and			
Other Grant Revenue	103,224,804		
Total	\$ 1,000,118,611	•	

STATE OF CONNECTICUT TRANSPORTATION FUND STATEMENT OF APPROPRIATIONS AND EXPENDITURES FISCAL YEAR ENDED JUNE 30, 2002

INITIAL APPROPRIATION		APPROPRIATION ADJUSTMENTS	TOTAL APPROPRIATIONS	EXPENDITURES	APPROP LAPSED	PRIATIONS CONTINUED	
GENERAL GOVERNMENT							
STATE INSURANCE AND RISK MANAGEMENT BOAF	RD						
OTHER EXPENSES	\$ 2,252,000	s -	\$ 2,252,000	\$ 1,673,306	\$ 578,694	\$.	
TOTAL GENERAL GOVERNMENT	2,252,000	-	2,252,000	1,673,306	578,694		
REGULATION AND PROTECTION							
DEPARTMENT OF MOTOR VEHICLES							
PERSONAL SERVICES	38,296,233	(907.000)	27.400.222	26 506 007			
OTHER EXPENSES	13,350,819	(807,000) 718,037	37,489,233 14,068,856	36,586,997 13,386,856	902,236	682,000	
EQUIPMENT	664,979	-	664,979	664,562	417		
REFLECTIVE LICENSE PLATES	9,003,241	-	9,003,241	4,457,206	-	4,546,035	
INSURANCE ENFORCEMENT	459,542	-	459,542	459,542	-		
CVISN PROJECT NORTHEAST CT COUNCIL OF GOVERNMENT	2,090,802	125,000	2,090,802	83,383	·	2,007,419	
TOTAL REGULATION AND PROTECTION	63,865,616	36,037	63,901,653	<u>118,872</u> 55,757,418	908,781	· 7,235,454	
TRANSPORTATION							
DEPARTMENT OF TRANSPORTATION							
PERSONAL SERVICES	131,076,202	(2,542,232)	128,533,970	128,528,468	5,502		
OTHER EXPENSES EQUIPMENT	32,255,662 2,212,015	897,032	33,152,694	29,602,758	3,549,936	201.622	
HIGHWAY PLANNING AND RESEARCH	3,573,603	•	2,212,015 3,573,603	1,830,367 2,695,211	15	381,633 878,392	
MINOR CAPITOL PROJECTS	646,052	•	646,052	316,992	- · · · <u>-</u>	329,060	
HIGHWAY AND BRIDGE RENEWAL EQUIPMENT	4,402,948	-	4,402,948	3,896,556	2	506,390	
TRANSIT EQUIPMENT	26,792,283	-	26,792,283	20,969,030	. •	5,823,253	
HANDICAPPED ACCESS PROGRAM	7,828,800	900,000	8,728,800	8,728,800	-	-	
HOSPITAL TRANSIT FOR DIALYSIS RAIL OPERATIONS	113,000 65,795,592	66 716	113,000	113,000	-	2 024 200	
BUS OPERATIONS	67,461,199	66,716 6,310,000	65,862,308 73,771,199	62,938,108 70,589,517		2,924,200 3,181,682	
DIAL-A-RIDE	2,500,000	. 0,510,000	2,500,000	2,500,000	7, 7	3,101,002	
HIGHWAY AND BRIDGE RENEWAL - 2001	2,463,559	-	2,463,559	2,463,559	<i>*</i>		
HIGHWAY AND BRIDGE RENEWAL - 2002	12,000,000	•	12,000,000	11,870,696	·	129,304	
EMERGENCY RELIEF-TOWN REPAIRS TOTAL TRANSPORTATION	716,642 359,837,557	5,774,717	365,612,274	347,043,062	3,555,455	859,843	
TOTAL MAINS ON A TON		3,774,717	303,012,274	347,043,002	. 3,333,433	15,013,757	
NON-FUNCTIONAL							
DEBT SERVICE	406,139,466		406,139,466	395,973,952	10,165,514		
RESERVE FOR SALARY ADJUSTMENTS	4,313,070	1,342,232	5,655,302		•	5,655,302	
WORKERS' COMPENSATION UNEMPLOYMENT COMPENSATION	3,227,296 269,000	(84.000)	3,227,296	1,722,963	1,504,333	•	
STATE EMPLOYEES RETIREMENT CONTRIBUTIONS	36,676,000	(84,000)	185,000 36,676,000	173,378 36,676,000	11,622		
GROUP LIFE INSURANCE	240,000	(25,000)	215,000	202,493	12,507		
EMPLOYERS SOCIAL SECURITY TAX	13,357,598	200,000	13,557,598	13,174,214	383,384	-	
STATE EMPLOYEES HEALTH SERVICE COST	20,030,200	509,000	20,539,200	20,246,525	292,675	-	
INSURANCE RECOVERIES	287,715	12,140	299,855	12,140		287,715	
TOTAL NON-FUNCTIONAL TOTAL BUDGETED APPROPRIATIONS	484,540,345 910,495,518	1,954,372 7,765,126	918,260,644	468,181,665 872,655,451	12,370,035	5,943,017 28,192,228	
TOTAL DEDGLILD ALTROI MATIONS	910,493,316	7,703,120	316,200,044	872,033,431	17,412,903	20,192,220	
FEDERAL AND OTHER GRANTS							
OTHER GRANTS AND RESTRICTED ACCOUNTS					•		
DEPARTMENT OF MOTOR VEHICLES				•			
MARINE VESSEL ACCOUNT	-	412,710	412,710	412,710	-		
AGENCY TOTAL	-	412,710	412,710	412,710	•	,. -	
DEPARTMENT OF TRANSPORTATION							
TOURISM FUND	-	658,898	658,898	655,922	-	2,976	
PIGGYBACK SERVICE DEVELOPMENT	6,782	-	6,782	•	-	6,782	
PUBLIC BUS TRANSPORTATION-LOCAL SUBSIDY	1,715		1,715		-	1,715	
EMPLOYEE HEALTH AND FITNESS CENTER CONSTRUCTION OF DARIEN WELCOME CENTER	32,282	21,122	53,404	25,640	-	27,764	
CONSTRUCTION OF DARIEN WELCOME CENTER PRE-PLACEMENT PHYSICALS	37,236	28,500	37,236 28,500	28,500	-	37,236	
ENFORCEMENT GRANT	53,246	20,300	53,246	20,300	-	53,246	
ACCESS ROAD-UCONN TECHNICAL PARK	59,322		59,322	•		59,322	
PHASE II ACCESS ROAD - UCONN TECHNOLOGY PARK	11,434		11,434	-	-	11,434	
REMEDIATION OF DOT MAINTENANCE FACILITY - PORTLAND	•	170,000	170,000	-	-	170,000	
MOTORCYCLE RIDER EDUCATION PROGRAM	336,796	151,156	487,952	258,490	-	229,462	
HIGHWAY AND BRIDGE RENEWAL GRANTS HIGHWAY & BRIDGE PROJECTS	7,4 8 9,693 530,737	225,299	7,714,992 530,737	147,074	-	7,567,918 530,737	
HIGHWAY & BRIDGE PROJECTS HIGHWAY & BRIDGE PROJECTS	386,352	•	386,352	•	•	386,352	

•	INITIAL	APPROPRIATION	TOTAL		APPROPI	RIATIONS
	APPROPRIATIONS	ADJUSTMENTS	APPROPRIATIONS	EXPENDITURES	LAPSED	CONTINUED
BRADLEY IMPROVEMENT FUND GRANT		176,130	176,130	120,286	•	55,844
BRADLEY AIR 2001 CONSTRUCTION PROJECT ACCOUNT GRANT	-	501,037	501,037	445,602	•	55,435
BIA IMPROVEMENT FUND	40,501	356,655	397,156	227,544	-	169,612
NON-STATE FUNDS FOR SEMINARS HOSTED BY AGENCY	13,050	. 10,800	23,850	13,050	•	10,800
AMTRAK PASSTHROUGH FUNDS-NORTHEAST CORRIDOR	18,650,174	29,600,000	48,250,174	2,368,784	-	45,881,390
AMTRAK PASSTHROUGH FUNDS - ELECTRIFICATION	258,101	•	258,101	•	-	258,101
CONNECTICUT OPERATION LIFESAVER	9,886	3,000	12,886	3,000	•	9,886
SECURITY FENCE-GATE KEYS	7,760	490	8,250	150	. •	8,100
TRAFFIC CITATION/ADJUDICATION SYSTEM STUDY	•	10,000	10,000	•	-	10,000
AGENCY TOTAL	27,925,067	31,913,087	59,838,154	4,294,042		55,544,112
TOTAL OTHER GRANTS	27,925,067	32,325,797	60,250,864	4,706,752	-	55,544,112
FEDERAL GRANTS				1.	i .	
DEPARTMENT OF TRANSPORTATION						
20106 AIRPORT IMPROVEMENT PROGRAM	0.112.722	206,834	0.210.667	£ 702 700		2 525,250
	9,112,723	•	9,319,557	5,793,789	-	3,525,768
20205 HIGHWAY PLANNING AND CONSTRUCTION	147,676,330	59,045,591	206,721,921	79,660,886	•	127,061,035
20308 LOCAL RAIL FREIGHT ASSISTANCE 20500 FEDERAL TRANSIT CAPITAL INVESTMENT GRANTS	49,161 1,797,955	4,286,436	49,161 6,084,391	3.081,698		49,161
20505 FEDERAL TRANSIT CAPITAL INVESTMENT GRANTS 20505 FEDERAL TRANSIT - METROPOLITAN PLANNING GRANTS	910,717	4,280,430	910,717	538,280		3,002,693
20507 FEDERAL TRANSIT - METROPOLITAN PLANNING GRANTS 20507 FEDERAL TRANSIT - FORMULA GRAMTS	375,597	· .	375,597	330,280	-	372,437
20509 FORMULA GRANTS FOR OTHER THAN URBANIZED AREAS	3,385,759	3,349,534	•	2.711.060	•	375,597
20509 FORMULA GRANTS FOR OTHER THAN ORBANIZED AREAS 20514 TRANSIT PLANNING AND RESEARCH	25,737	3,349,334	6,735,293 25,737	2,711,950 13,194	•	4,023,343
	8,283,016	0.490.006	•	•	-	12,543
20600 STATE AND COMMUNITY HIGHWAY SAFETY		9,489,006	17,772,022	6,718,255	-	11,053,767
83516 DISASTER ASSISTANCE 99122 URBAN MASS TRANSPORTATION	21,000 5,714	•	21,000 5,714	-	-	21,000
		= = = = = = = = = = = = = = = = = = = =				5,714
TOTAL FEDERAL GRANTS	171,643,709	76,377,401	248,021,110	98,518,052		149,503,058
TOTAL FEDERAL AND OTHER GRANTS	199,568,776	108,703,198	308,271,974	103,224,804		205,047,170
GRAND TOTAL	\$ 1,110,064,294	\$ 116,468,324	\$ 1,226,532,618	\$ 975,880,255	\$ 17,412,965	\$ 233,239,398

OTHER BUDGETED SPECIAL REVENUE FUNDS STATEMENT OF APPROPRIATIONS AND EXPENDITURES FISCAL YEAR ENDED JUNE 30, 2002

UND				OPRIATIONS	EXE	ENDITURES	1	APSED	NATIONS CONTINUED
0.10									
135 000 000	٠,	_	•	135 000 000	•	135 000 000	•		•
	•						3	•	\$ -
135,000,000	\$						<u>s</u>		<u> </u>
						_			•
						•			
4,500	\$	-	\$	4,500	\$	1,650	\$	2,850	s -
-		-		243,000		242,350		650	•
247,500		•		247,500		244,000		3,500	- 1 - 1 - 1 - 1 - 1 - 1 - 1 - 1 - 1 - 1
									,
801,238		-		801,238		730,283		70,955	
		-		439,453		409,232		30,221	•
		-							-
		•						•	•
		<u>-</u>	-		_				
3,403,171	<u>-</u>		<u>-</u>	3,403,191	<u>_</u>	3,207,359	7	195,832	<u>s</u>
								•	
394,383	\$	-	\$	394,383	\$	361,070	\$	33,313	\$ -
305,000		95,000	•	400,000		380,124		19,876	•
		-		16,000		6,774		9,226	•
		95,000		810,383		747,968			
		<u> </u>	_						
885,715	<u>====</u>	95,000	<u>s</u>	980,715	<u>s</u>	918,273	<u>s</u>	62,442	<u> </u>
				•					
8,517,902	\$	-	\$	8,517,902	\$	7,907,461	S	610,441	\$ -
2,640,399		(28,286)		2,612,113		1,774,001		578,112	260,000
252,858		•		252,858		1,278		1,580	250,000
		20.204						145,749	-
		20,200				-		- 1 236 902	510,000
			_		_				
13,323,204	<u>=</u>		3	15,325,204	<u>=</u>	13,4/9,322	<u>=</u>	1,335,882	\$ 510,000
11,696,921	\$	•	\$	11,696,921	\$	11,102,239	\$	594,682	\$ -
3,686,882		-		3,686,882		3,347,546		-	339,336
		•		· ·		•			•
		-						-	•
20,941,277		•		20,941,277		19,871,812		730,129	339,336
272,772		-		272,772		264,638		8,134	•
300,351		-		300,351		286,351		14,000	-
113,130		-		113,130		112,810		320	-
686,253		<u> </u>		686,253		663,799		22,454	
21,627,530	<u>\$</u>	-	<u>\$</u>	21,627,530	<u>s</u>	20,535,611	<u>s</u>	752,583	\$ 339,336
	4,500 243,000 247,500 801,238 439,453 15,000 1,900,000 3,155,691 3,403,191 394,383 305,000 16,000 715,383 170,332 885,715 8,517,902 2,640,399 252,858 3,534,732 379,313 15,325,204 11,696,921 3,686,882 197,000 4,854,114 506,360 20,941,277 272,772 300,351 113,130 686,253	135,000,000 135,000,000 \$ 4,500 243,000 247,500 801,238 439,453 15,000 1,900,000 3,155,691 3,403,191 \$ 394,383 305,000 16,000 715,383 170,332 885,715 \$ 8,517,902 2,640,399 252,858 3,534,732 379,313 15,325,204 15,325,204 \$ 11,696,921 3,686,882 197,000 4,854,114 506,360 20,941,277 272,772 300,351 113,130 686,253	135,000,000	135,000,000	135,000,000 - 135,000,000 135,000,000 S - \$ 135,000,000 4,500 S - \$ 4,500 243,000 - 243,000 247,500 - 247,500 801,238 - 801,238 439,453 - 439,453 15,000 - 1,900,000 3,155,691 - 3,155,691 3,403,191 S - \$ 3,403,191 394,383 S - \$ 3,403,191	135,000,000 - 135,000,000 S 135,000,000 S - \$ 135,000,000 S 4,500 S - \$ 1,500 S 243,000 - 243,000 - 243,000 247,500 - 247,500 - 15,000 1,900,000 - 1,900,000 - 1,900,000 3,155,691 - 3,155,691 - 3,155,691 3,403,191 S - \$ 3,403,191 S 394,383 S - \$ 394,383 S 305,000 95,000 400,000 16,000 16,000 175,332 885,715 \$ 95,000 \$ 80,715 \$ \$ 8,517,902 \$ \$ 8,517,902 \$ 22,848 - 22,	135,000,000 - 135,000,000 \$ 135,000,000 135,000,000 \$ 135,000,000 \$ 135,000,000 4,500 \$ - \$ 4,500 \$ 1,650 243,000 - 243,000 242,350 247,500 - 247,500 244,000 801,238 - 801,238 730,283 439,453 - 439,453 409,232 15,000 - 15,000 5,514 1,900,000 - 1,900,000 1,818,330 3,155,691 - 3,155,691 2,963,359 3,403,191 \$ 3,207,359 3,403,191 \$ 3,207,359 394,383 \$ - \$ 394,383 \$ 361,070 305,000 95,000 400,000 380,124 16,000 - 16,000 6,774 715,383 95,000 810,383 747,968 170,332 170,332 170,305 885,715 \$ 95,000 \$ 80,715 \$ 918,273 8,517,902 \$ 7,907,461 2,640,	135,000,000	135,000,000

NITIAL APPROPRIATION AUSTREEMS APPOPRIATION SUPPOPED APPOPRIATION CONSUMER COUNSEL AND PUBLIC UTILITY CONTRUST										<u>S</u>	CHEDU	LE C-6	
CONSUMER COUNSEL AND PUBLIC UTILITY CONTROL FUND OFFICE OF CONSUMER COUNSEL PESSONAL SERVICES \$1,349,308 \$ (45,000) \$ 1,304,308 \$ 1,206,454 \$ 97,854 \$ \$ 01,001,000 \$ 133,524 \$ 16,927 \$ 16,597 \$ 16,007 \$ 1,001,000 \$ 18,197 \$ 3 \$ 0.000,000 \$ 1,000 \$ 18,197 \$ 3 \$ 0.000,000 \$ 1,000 \$ 18,197 \$ 3 \$ 0.000,000 \$ 1,000,000 \$ 1,000,000 \$ 1,000,000 \$ 1,000,000 \$ 1,000,000 \$ 1,000,000 \$ 1,000,000 \$ 1,000,000 \$ 1,000,000 \$ 1,000,000 \$ 1,000,000 \$ 1,000,000 \$ 1,000,000 \$ 1,000,000 \$ 1,000,000 \$ 1,000,000 \$ 1,000,000 \$ 1,000,000 \$ 1,000,000 \$ 1,000,000 \$ 1,000,000 \$ 1,000,000 \$ 1,000,000 \$ 1,000,000 \$ 1,000,000 \$ 1,000,000 \$ 1,000,000 \$ 1,000,000 \$ 1,000,000 \$ 1,000,000 \$ 1,000,000 \$ 1,000,000 \$ 1,000,000 \$ 1,000,000 \$ 1,000,000 \$ 1,000,000 \$ 1,000,000 \$ 1,000,000 \$ 1,000,000 \$ 1,000,000 \$ 1,000,000 \$ 1,000,000 \$ 1,000,000 \$ 1,000,000 \$ 1,000,000 \$ 1,000,000 \$ 1,000,000 \$ 1,000,000 \$ 1,000,000 \$ 1,000,000 \$ 1,000,000 \$ 1,000,000 \$ 1,000,000 \$ 1,000,000 \$ 1,000,000 \$ 1,000,000 \$ 1,000,000 \$ 1,000,000 \$ 1,000,000 \$ 1,000,000 \$ 1,000,000 \$ 1,000,000 \$ 1,000,000 \$ 1,000,000 \$ 1,000,000 \$ 1,000,000 \$ 1,000,000 \$ 1,000,000 \$ 1,000,000 \$ 1,000,000 \$ 1,000,000 \$ 1,000,000 \$ 1,000,000 \$ 1,000,000 \$ 1,000,000 \$ 1,000,000 \$ 1,000,000 \$ 1,000,000 \$ 1,000,000 \$ 1,000,000 \$ 1,000,000 \$ 1,000,000 \$ 1,000,000 \$ 1,000,000 \$ 1,000,000 \$ 1,000,000 \$ 1,000,000 \$ 1,000,000 \$ 1,000,000 \$ 1,000,000 \$ 1,000,000 \$ 1,000,000 \$ 1,000,000 \$ 1,000,000 \$ 1,000,000 \$ 1,000,000 \$ 1,000,000 \$ 1,000,000 \$ 1,000,000 \$ 1,000,000 \$ 1,000,000 \$ 1,000,000 \$ 1,000,000 \$ 1,000,000 \$ 1,000,000 \$ 1,000,000 \$ 1,000,000 \$ 1,000,000 \$ 1,000,000 \$ 1,000,000 \$ 1,000,000 \$ 1,000,000 \$ 1,000,000 \$ 1,000,000 \$ 1,000,000 \$ 1,000,000 \$ 1,000,000 \$ 1,000,000 \$ 1,000,000 \$ 1,000,000 \$ 1,000,000 \$ 1,000,000 \$ 1,000,000 \$ 1,000,000 \$ 1,000,000 \$ 1,000,000 \$ 1,000,000 \$ 1,000,000 \$ 1,000,000 \$ 1,000,000 \$ 1,000,000 \$ 1,000,000 \$ 1,000,000 \$ 1,000,000 \$ 1,000,000 \$ 1,000,000 \$ 1,000,000 \$ 1,000,000 \$ 1,000,000 \$ 1,000,000 \$ 1,000,000 \$ 1,000,000 \$ 1,000,000 \$ 1,000,000 \$ 1,000,000								EVI	DENDITUDES	٠.			uen
OFFICE OF CONSUMER COUNSEL. PERSONAL SERVICES \$ 1,349,308 \$ (45,000) \$ 1,304,308 \$ 1,206,454 \$ 97,854 \$ 0 COTHER EXPENSES 489,924 4 1,600 333,524 316,927 16,597 - 0 FOUNDEDT 16,800 1,400 18,200 18,197 3 - 0 INDIRECT OVERHEAD 199,899 - 0 199,899 197,593 2,306 - 0 AGENCY TOTAL 2,616,873 - 0 2,616,873 2,451,143 164,790 - 0 DEPARTMENT OF PUBLIC UTILITY CONTROL - 0 10,701,969 9,972,008 79,961 - 0 OTHER EXPENSES 1,0701,969 9,972,008 79,961 - 0 0 10,701,969 9,972,008 79,961 - 0 0 0 10,701,969 9,972,008 79,961 - 0 0 0 0 0 0 0 0 0 0 0 0 0 0 0 0 0 0 0 0 0					•	Will	ROFRIATIONS	EAI	ENDITORES		Arseb	CONTIN	UED
PERSONAL SERVICES		ITY C	ONTRO	L FU	ND							í	•
Comparison 16,800													
FOURMENT		\$		\$. , ,	\$		\$		\$,	\$	-
PRINCE BENEFITS 560,942 560,942 512,972 47,970 100 100 109,899 119,899 119,899 119,899 119,899 119,899 119,899 119,899 119,899 119,899 119,899 119,899 119,899 119,899 119,899 119,899 119,899 119,899 119,899 119,899 119,899 119,899 119,899 119,899 119,899 119,899 119,899 119,899 119,899 119,899 119,899 119,899 119,899 119,899 119,899 119,899 119,899 119,899 119,899 119,899 119,899 119,899 119,899 119,899 119,899 119,899 119,899 119,899 119,899 119,899 119,899 119,899 119,899 119,899 119,899 119,899 119,899 119,899 119,899 119,899 119,899 119,899 119,899 119,899 119,899 119,899 119,899 119,899 119,899 119,899 119,899 119,899 119,899 119,899 119,899 119,899 119,899 119,899 119,899 119,899 119,899 119,899 119,899 119,899 119,899 119,899 119,899 119,899 119,899 119,899 119,899 119,899 119,899 119,899 119,899 119,899 119,899 119,899 119,899 119,899 119,899 119,899 119,899 119,899 119,899 119,899 119,899 119,899 119,899 119,899 119,899 119,899 119,899 119,899 119,899 119,899 119,899 119,899 119,899 119,899 119,899 119,899 119,899 119,899 119,899 119,899 119,899 119,899 119,899 119,899 119,899 119,899 119,899 119,899 119,899 119,899 119,899 119,899 119,899 119,899 119,899 119,899 119,899 119,899 119,899 119,899 119,899 119,899 119,899 119,899 119,899 119,899 119,899 119,899 119,899 119,899 119,899 119,899 119,899 119,899 119,899 119,899 119,899 119,899 119,899 119,899 119,899 119,899 119,899 119,899 119,899 119,899 119,899 119,899 119,899 119,899 119,899 119,899 119,899 119,899 119,899 119,899 119,899 119,899 119,899 119,899 119,899 119,899 119,899 119,899 119,899 119,899 119,899 119,899 119,899 119,899 119,899 119,8					•		•		•		•		-
NOTICECT OVERHEAD 199,899 199,899 199,899 197,593 2,306 2,616,873 2,616,873 2,451,433 164,730 1,200 1,200,6873 2,451,433 164,730 1,200,700 1,200,700 1,200,700 1,200,700 1,200,700 1,200,700 1,200,700 1,200,700 1,200,700 1,200,700 1,200,700 1,200,700 1,200,700 1,200,700 1,200,700 1,200,700 1,200,700 1,200,700 1,200,700 1,200,700 1,200,700 1,200,700 1,200,700 1,200,700 1,200,700 1,200,700 1,200,700 1,200,700 1,200,700 1,200,700 1,200,700 1,200,700 1,200,700 1,200,700 1,200,700 1,200,700 1,200,700 1,200,700 1,200,700 1,200,700 1,200,700 1,200,700 1,200,700 1,200,700 1,200,700 1,200,700 1,200,700 1,200,700 1,200,700 1,200,700 1,200,700 1,200,700 1,200,700 1,200,700 1,200,700 1,200,700 1,200,700 1,200,700 1,200,700 1,200,700 1,200,700 1,200,700 1,200,700 1,200,700 1,200,700 1,200,700 1,200,700 1,200,700 1,200,700 1,200,700 1,200,700 1,200,700 1,200,700 1,200,700 1,200,700 1,200,700 1,200,700 1,200,700 1,200,700 1,200,700 1,200,700 1,200,700 1,200,700 1,200,700 1,200,700 1,200,700 1,200,700 1,200,700 1,200,700 1,200,700 1,200,700 1,200,700 1,200,700 1,200,700 1,200,700 1,200,700 1,200,700 1,200,700 1,200,700 1,200,700 1,200,700 1,200,700 1,200,700 1,200,700 1,200,700 1,200,700 1,200,700 1,200,700 1,200,700 1,200,700 1,200,700 1,200,700 1,200,700 1,200,700 1,200,700 1,200,700 1,200,700 1,200,700 1,200,700 1,200,700 1,200,700 1,200,700 1,200,700 1,200,700 1,200,700 1,200,700 1,200,700 1,200,700 1,200,700 1,200,700 1,200,700 1,200,700 1,200,700 1,200,700 1,200,700 1,200,700 1,200,700 1,200,700 1,200,700 1,200,700 1,200,700 1,200,700 1,200,700 1,200,700 1,200,700 1,200,700 1,200,700 1,200,700 1,200,700 1,200,700 1,200,700 1,200,700 1,200,700 1,200,700 1,200,700 1,200,700 1,200,700 1,2	-				1,400								-
AGENCY TOTAL 2,616,873 2,616,873 2,452,143 164,730					-		-	•	•		•		-
DEPARTMENT OF PUBLIC UTILITY CONTROL PERSONAL SERVICES 10,701,969 OTHER EXPENSES 2,300,508 2,300,508 2,300,508 2,300,508 2,004,750 255,758 CEQUIPMENT 182,790 182,790 182,790 182,790 182,790 182,790 182,790 182,790 182,790 182,790 182,790 182,790 182,790 182,790 182,790 182,790 182,790 182,790 182,790 182,790 182,790 182,790 182,790 182,790 182,790 182,790 182,790 182,790 182,790 182,790 182,790 182,790 182,790 182,790 182,790 182,790 183,857,894 182,790 183,857,894 183,857,894 183,857,894 183,857,894 183,857,894 183,857,894 183,857,894 183,857,894 183,857,894 183,857,894 183,857,894 183,857,894 183,857,894 183,857,894 183,857,894 183,857,894 183,857,894 183,857,894 183,857,894 183,857,894 183,857,894 183,857,894 183,857,894 183,857,894 183,857,894 183,857,894 183,857,894 183,857,894 183,857,894 183,857,894 183,857,894 183,857,894 183,857,894 183,857,894 183,857,894 183,857,894 183,857,894 183,857,894 183,857,894 183,857,894 183,857,894 183,857,894 183,857,894 183,857,894 183,857,894 183,857,894 183,857,894 183,857,894 183,857,894 183,857,894 183,857,894 183,857,894 183,857,894 183,857,894 183,857,894 183,857,894 183,857,894 183,857,894 183,857,894 183,857,894 183,857,894 183,857,894 183,857,894 183,857,894 183,857,894 183,857,894 183,857,894 183,857,894 183,857,894 183,857,894 183,857,894 183,857,894 183,857,894 183,857,894 183,857,894 183,857,894 183,857,894 183,857,894 183,857,894 183,857,894 183,857,894 183,857,894 183,857,894 183,857,894 183,857,894 183,857,894 183,857,894 183,857,894 183,857,894 183,857,894 183,857,894 183,857,894 183,857,894 183,857,894 183,857,894 183,857,894 183,857,894 183,857,894 183,857,894 183,857,894 183,857,894 183,857,894 183,857,894 183,857,894 183,857,894 183,857,894 183,857,894 183,857,894 183,857,894 183,857,894 183,857,894 183,857,894 183,857,894 183,852,894 183,857,894 183,857,894 183,857,894 183,857,894 183,8			•		-		-		•		,		-
PERSONAL SERVICES	AGENCY TOTAL		2,616,873		•		2,616,873		2,452,143		164,730		-
CTHER EXPENSES 2,300,508 2,300,508 2,044,750 255,758 2 2 2 2 2 2 2 2 2	DEPARTMENT OF PUBLIC UTILITY CONTROL	-							۲.				
REQUIPMENT	PERSONAL SERVICES		10,701,969		-		10,701,969		9,972,008		729,961		-
RINGE BENEFITS	OTHER EXPENSES		2,300,508		-		2,300,508		2,044,750		255,758		-
NDIRECT OVERHEAD 160,469 160,469 160,469 160,469 160,469 160,469 160,469 160,469 160,469 160,469 160,469 160,469 160,469 160,469 160,469 160,469 160,469 160,469 160,469 160,469 160,469 160,469 160,469 160,469 160,469 160,469 160,469 160,469 160,469 160,469 160,469 160,469 160,469 160,469 160,469 160,469 160,469 160,469 160,469 160,469 160,469 160,469 160,469 160,469 160,469 160,469 160,469 160,469 160,469 160,469 160,469 160,469 160,469 160,469 160,469 160,469 160,469 160,469 160,469 160,469 160,469 160,469 160,469 160,469 160,469 160,469 160,469 160,469 160,469 160,469 160,469 160,469 160,469 160,469 160,469 160,469 160,469 160,469 160,469 160,469 160,469 160,469 160,469 160,469 160,469 160,469 160,469 160,469 160,469 160,469 160,469 160,469 160,469 160,469 160,469 160,469 160,469 160,469 160,469 160,469 160,469 160,469 160,469 160,469 160,469 160,469 160,469 160,469 160,469 160,469 160,469 160,469 160,469 160,469 160,469 160,469 160,469 160,469 160,469 160,469 160,469 160,469 160,469 160,469 160,469 160,469 160,469 160,469 160,469 160,469 160,469 160,469 160,469 160,469 160,469 160,469 160,469 160,469 160,469 160,469 160,469 160,469 160,469 160,469 160,469 160,469 160,469 160,469 160,469 160,469 160,469 160,469 160,469 160,469 160,469 160,469 160,469 160,469 160,469 160,469 160,469 160,469 160,469 160,469 160,469 160,469 160,469 160,469 160,469 160,469 160,469 160,469 160,469 160,469 160,469 160,469 160,469 160,469 160,469 160,469 160,469 160,469 160,469 160,469 160,469 160,469 160,469 160,469 160,469 160,469 160,469 160,469 160,469 160,469 160,469 160,469 160,469 160,469 160,469 160,469 160,469 160,469 160,4	EQUIPMENT		182,790		-		182,790		83,957		98,833		-
NUCLEAR ENERGY ADVISORY COUNCIL AGENCY TOTAL 17,813,360 17,813,360 117,813,360 117,813,360 117,813,360 117,813,360 117,813,360 117,813,360 117,813,360 117,813,360 11,813,360 11,813,360 11,813,360 11,813,360 11,813,360 11,813,360 11,813,360 11,813,360 11,813,360 11,813,360 11,813,360 11,813,360 11,813,360 11,813,360 11,813,360 11,813,360 11,813,360 11,813,360 11,813,360 11,813,360 11,813,360 11,813,360 11,813,360 11,813,360 11,813,360 11,813,360 11,813,360 11,813,360 11,813,360 11,813,360 11,813,360 11,813,360 11,813,360 11,813,360 11,813,360 11,813,360 11,813,360 11,813,360 11,813,360 11,813,360 11,813,360 11,813,360 11,813,360 11,813,360 11,813,360 11,813,360 11,813,360 11,813,360 11,813,360 11,813,360 11,813,360 11,813,360 11,813,360 11,813,360 11,813,360 11,813,360 11,813,360 11,813,360 11,813,360 11,813,360 11,813,360 11,813,360 11,813,360 11,813,360 11,813,360 11,813,360 11,818,57,894 11,818,57,894 11,818,57,894 11,818,57,894 11,818,57,894 11,818,57,894 11,818,57,894 11,818,57,894 11,818,57,894 11,818,57,894 11,818,57,894 11,818,57,894 11,818,57,894 11,818,57,894 11,818,57,894 11,818,57,894 11,818,57,894 11,818,57,894 11,818,57,894 11,818,57,894 11,818,57,894 11,818,57,894 11,818,57,894 11,818,57,894 11,818,57,894 11,818,57,894 11,818,57,894 11,818,57,894 11,818,57,894 11,818,57,894 11,818,57,894 11,818,57,894 11,818,57,894 11,818,57,894 11,818,57,894 11,818,57,894 11,818,57,894 11,818,57,894 11,818,57,894 11,818,57,894 11,818,57,894 11,818,57,894 11,818,57,894 11,818,57,894 11,818,57,894 11,818,57,894 11,818,57,894 11,818,57,894 11,818,57,894 11,818,57,894 11,818,57,894 11,818,57,894 11,818,57,894 11,818,57,894 11,818,57,894 11,818,57,894 11,818,57,894 11,818,57,894 11,818,57,894 11,818,57,894 11,818,57,894 11,818,57,894 11,818,57,894 11,818,57,894 11,818,57,894 11,818,57,894 11,818,57,894 11,818,57,894 11,818,57,894 11,818,57,894 11,818,57,894 11,818,57,894 11,818,57,894 11,818,57,894 11,818,57,894 11,818,57,894 11,818,57,894 11,818,57,894 11,818,57,894 11,818,57,894 11,818,57,894 11,818,57,894 11,818,57	FRINGE BENEFITS		4,457,624		-		4,457,624		4,144,002		313,622		-
AGENCY TOTAL 17,813,360	INDIRECT OVERHEAD		160,469		-		160,469		160,469		-		-
TOTAL CONSUMER COUNSEL AND PUBLIC UTILITY CONTROL FUND	NUCLEAR ENERGY ADVISORY COUNCIL		10,000		-		10,000		565		9,435		-
PUBLIC UTILITY CONTROL FUND S 20,430,233 S - S 20,430,233 S 18,857,894 S 1,572,339 S 2,657 S - S 2,657 S 2,571,463 S - S 2,657 S - S 2,657 S 2,571,463 S 2,571,463 S - S 2,657 S 2,571,463 S 2,571,4	AGENCY TOTAL		17,813,360		-	_	17,813,360	_	16,405,751	_	1,407,609		
DEPARTMENT OF LABOR CCUPATIONAL HEALTH CLINICS S 690,244 S - S 690,244 S 687,587 S 2,657 S - AGENCY TOTAL 690,244 - 690,244 687,587 Z,657 S - AGENCY TOTAL 690,244 - 690,244 687,587 Z,657 S - AGENCY TOTAL 690,244 - 690,244 687,587 Z,657 S - AGENCY TOTAL 690,244 - 690,244 687,587 Z,657 S - AGENCY TOTAL - 9,358,437 - 9,358,437 - 9,358,437 - 3,545,576 3,100,046 445,530 - 20,000 - 1,500,000 S - S 1,500,000 S 1,403,730 S 96,270 S - AGENCY TOTAL 1,500,000 S - S 1,500,000 S 1,403,730 S 96,270 S - AGENCY TOTAL 1,500,000 S - S 1,500,000 S 1,403,730 S 6,270 S - AGENCY TOTAL 1,500,000 S - S 1,500,000 S 1,403,730 S 6,270 S - AGENCY TOTAL 1,500,000 S - S 1,500,000 S 1,403,730 S 6,270 S - AGENCY TOTAL 1,500,000 S 1,500,000 S 1,403,730 S 6,270 S - AGENCY TOTAL 1,500,000 S 1,500,000 S 1,403,730 S 6,270 S - AGENCY TOTAL 1,500,000 S 1,500,000 S 1,403,730 S 6,270 S - AGENCY TOTAL 1,500,000 S 1,500,000 S 1,403,730 S 6,270 S - AGENCY TOTAL 1,500,000 S 1,500,000 S 1,403,730 S 6,270 S - AGENCY TOTAL 1,500,000 S 1,500,000 S 1,403,730 S 6,270 S - AGENCY TOTAL 1,500,000 S 1,500,000 S 1,403,730 S 6,270 S - AGENCY TOTAL 1,500,000 S 1,500,000 S 1,403,730 S 6,270 S - AGENCY TOTAL 1,500,000 S 1,500,000 S 1,403,730 S 6,270 S - AGENCY TOTAL 1,500,000 S 1,500,000 S 1,403,730 S 6,270 S - AGENCY TOTAL 1,500,000 S 1,403,730 S 6,270 S - AGENCY TOTAL 1,500,000 S 1,500,000 S 1,403,730 S 6,270 S - S 6,270 S 1,500,000 S 1,403,730 S 6,270		<u>s</u>	20,430,233	<u>s</u>		<u>s</u>	20,430,233	<u>s</u>	18,857,894	<u>\$</u>	1,572,339	\$	<u>-</u>
DEPARTMENT OF LABOR CCUPATIONAL HEALTH CLINICS S 690,244 S - S 690,244 S 687,587 S 2,657 S - AGENCY TOTAL 690,244 - 690,244 687,587 Z,657 S - AGENCY TOTAL 690,244 - 690,244 687,587 Z,657 S - AGENCY TOTAL 690,244 - 690,244 687,587 Z,657 S - AGENCY TOTAL 690,244 - 690,244 687,587 Z,657 S - AGENCY TOTAL - 9,358,437 - 9,358,437 - 9,358,437 - 3,545,576 3,100,046 445,530 - 20,000 - 1,500,000 S - S 1,500,000 S 1,403,730 S 96,270 S - AGENCY TOTAL 1,500,000 S - S 1,500,000 S 1,403,730 S 96,270 S - AGENCY TOTAL 1,500,000 S - S 1,500,000 S 1,403,730 S 6,270 S - AGENCY TOTAL 1,500,000 S - S 1,500,000 S 1,403,730 S 6,270 S - AGENCY TOTAL 1,500,000 S - S 1,500,000 S 1,403,730 S 6,270 S - AGENCY TOTAL 1,500,000 S 1,500,000 S 1,403,730 S 6,270 S - AGENCY TOTAL 1,500,000 S 1,500,000 S 1,403,730 S 6,270 S - AGENCY TOTAL 1,500,000 S 1,500,000 S 1,403,730 S 6,270 S - AGENCY TOTAL 1,500,000 S 1,500,000 S 1,403,730 S 6,270 S - AGENCY TOTAL 1,500,000 S 1,500,000 S 1,403,730 S 6,270 S - AGENCY TOTAL 1,500,000 S 1,500,000 S 1,403,730 S 6,270 S - AGENCY TOTAL 1,500,000 S 1,500,000 S 1,403,730 S 6,270 S - AGENCY TOTAL 1,500,000 S 1,500,000 S 1,403,730 S 6,270 S - AGENCY TOTAL 1,500,000 S 1,500,000 S 1,403,730 S 6,270 S - AGENCY TOTAL 1,500,000 S 1,500,000 S 1,403,730 S 6,270 S - AGENCY TOTAL 1,500,000 S 1,403,730 S 6,270 S - AGENCY TOTAL 1,500,000 S 1,500,000 S 1,403,730 S 6,270 S - S 6,270 S 1,500,000 S 1,403,730 S 6,270	WODERS COMBENS ATION FUND												
OCCUPATIONAL HEALTH CLINICS \$ 690,244 \$ - \$ 690,244 \$ 687,587 \$ 2,657 \$ - \$ 4690,244 \$ 687,587 \$ 2,657 \$ - \$ 4690,244 \$ 687,587 \$ 2,657 \$ - \$ 4690,244 \$ 687,587 \$ 2,657 \$ - \$ 4690,244 \$ 687,587 \$ 2,657 \$ - \$ 4690,244 \$ 687,587 \$ 2,657 \$ - \$ 4690,244 \$ 687,587 \$ 2,657 \$ - \$ 4690,244 \$ 687,587 \$ 2,657 \$ - \$ 4690,244 \$ 687,587 \$ 2,657 \$ - \$ 4690,244 \$ 687,587 \$ 2,657 \$ - \$ 4690,244 \$ 687,587 \$ 2,657 \$ - \$ 4690,244 \$ 687,587 \$ 2,657 \$ - \$ 4690,244 \$ 687,587 \$ 2,657 \$ - \$ 4690,244 \$ 687,587 \$ 2,657 \$ - \$ 4690,244 \$ 4687,587 \$ 2,657 \$ - \$ 4690,244 \$ 4690,244 \$ 4690,244 \$ 4690,244 \$ 4690,244 \$ 4690,244 \$ 4690,244 \$ 4690,244 \$ 4690,244 \$ 4690,244 \$ 4690,244 \$ 4690,244 \$ 4690,244 \$ 4690,244 \$ 4690,244 \$ 4690,244 \$ 4690,244 \$ 4690,244 \$ 4690,244 \$ 4690,244 \$ 4690,244 \$ 4690,244 \$ 4690,244 \$ 4690,244 \$ 4690,244 \$ 4690,244 \$ 4690,244 \$ 4690,244 \$ 4690,244 \$ 4690,244 \$ 4690,244 \$ 4690,244 \$ 4690,244 \$ 4690,244 \$ 4690,244 \$ 4690,244 \$ 4690,244 \$ 4690,244 \$ 4690,244 \$ 4690,244 \$ 4690,244 \$ 4690,244 \$ 4690,244 \$ 4690,244 \$ 4690,244 \$ 4690,244 \$ 4690,244 \$ 4690,244 \$ 4690,244 \$ 4690,244 \$ 4690,244 \$ 4690,244 \$ 4690,244 \$ 4690,244 \$ 4690,244 \$ 4690,244 \$ 4690,244 \$ 4690,244 \$ 4690,244 \$ 4690,244 \$ 4690,244 \$ 4690,244 \$ 4690,244 \$ 4690,244 \$ 4690,244 \$ 4690,244 \$ 4690,244 \$ 4690,244 \$ 4690,244 \$ 4690,244 \$ 4690,244 \$ 4690,244 \$ 4690,244 \$ 4690,244 \$ 4690,244 \$ 4690,244 \$ 4690,244 \$ 4690,244 \$ 4690,244 \$ 4690,244 \$ 4690,244 \$ 4690,244 \$ 4690,244 \$ 4690,244 \$ 4690,244 \$ 4690,244 \$ 4690,244 \$ 4690,244 \$ 4690,244 \$ 4690,244 \$ 4690,244 \$ 4690,244 \$ 4690,244 \$ 4690,244 \$ 4690,244 \$ 4690,244 \$ 4690,244 \$ 4690,244 \$ 4690,244 \$ 4690,244 \$ 4690,244 \$ 4690,244 \$ 4690,244 \$ 4690,244 \$ 4690,244 \$ 4690,244 \$ 4690,244 \$ 4690,244 \$ 4690,244 \$ 4690,244 \$ 4690,244 \$ 4690,244 \$ 4690,244 \$ 4690,244 \$ 4690,244 \$ 4690,244 \$ 4690,244 \$ 4690,244 \$ 4690,244 \$ 4690,244 \$ 4690,244 \$ 4690,244 \$ 4690,244 \$ 4690,244 \$ 4690,244 \$ 4690,244 \$ 4690,244 \$ 4690,244 \$ 4690,244 \$ 4690,244 \$ 4690,244 \$ 4690,244 \$ 4690,244 \$ 4690,244 \$ 4690,244 \$ 4690,244 \$ 4690,244 \$													
AGENCY TOTAL ### OF 10													
WORKERS' COMPENSATION COMMISSION PERSONAL SERVICES 9,358,437 - 9,358,437 8,524,095 834,342 - OTHER EXPENSES 3,545,576 - 3,545,576 3,100,046 445,530 - EQUIPMENT 125,076 - 125,076 124,724 352 - CRIMINAL JUSTICE FRAUD UNIT 450,097 - 450,097 428,460 21,637 - REHABILITATIVE SERVICES 4,422,988 - 4,422,988 3,741,992 680,996 - FRINGE BENEFITS 3,489,637 - 3,489,637 3,234,690 254,947 - INDIRECT OVERHEAD 1,546,155 - 1,546,155 1,215,153 331,002 - AGENCY TOTAL 22,937,966 - 22,937,966 20,369,160 2,568,806 - TOTAL WORKERS' COMPENSATION FUND 5 23,628,210 \$ 21,056,747 \$ 2,571,463 \$ - CRIMINAL INJURIES COMPENSATION \$ 1,500,000 \$ - \$ 1,500,000 \$ 1,403,730 \$ 96,270 \$ - CRIMINAL INJURIES COMPENSATION \$ 1,500,000 \$ - \$	OCCUPATIONAL HEALTH CLINICS	\$	690,244	\$	-	\$	690,244	\$	687,587	\$	2,657	\$	-
PERSONAL SERVICES 9,358,437 - 9,358,437 8,524,095 834,342 - OTHER EXPENSES 3,545,576 - 3,545,576 3,100,046 445,530 - EQUIPMENT 125,076 - 125,076 124,724 352 - CRIMINAL JUSTICE FRAUD UNIT 450,097 - 450,097 428,460 21,637 - REHABILITATIVE SERVICES 4,422,988 - 4,422,988 3,741,992 680,996 - FRINGE BENEFITS 3,489,637 - 3,489,637 3,234,690 254,947 - INDIRECT OVERHEAD 1,546,155 - 1,546,155 1,215,153 331,002 - AGENCY TOTAL 22,937,966 - 22,937,966 20,369,160 2,568,806 - TOTAL WORKERS' COMPENSATION FUND \$ 23,628,210 \$ 21,056,747 \$ 2,571,463 \$ - CRIMINAL INJURIES COMPENSATION \$ 1,500,000 \$ - \$ 1,500,000 \$ 1,403,730 \$ 96,270 \$ - AGENCY TOTAL 1,500,000 \$ - \$ 1,500,000 1,403,730 96,270 \$ -	AGENCY TOTAL		690,244		-		690,244		687,587		2,657		-
OTHER EXPENSES 3,545,576 - 3,545,576 3,100,046 445,530 - EQUIPMENT 125,076 - 125,076 124,724 352 - CRIMINAL JUSTICE FRAUD UNIT 450,097 - 450,097 428,460 21,637 - REHABILITATIVE SERVICES 4,422,988 - 4,422,988 3,741,992 680,996 - FRINGE BENEFITS 3,489,637 3,489,637 3,489,637 3,348,637 3,234,690 254,947 - INDIRECT OVERHEAD 1,546,155 - 1,546,155 1,215,153 331,002 - AGENCY TOTAL 22,937,966 - 22,937,966 20,369,160 2,568,806 - TOTAL WORKERS' COMPENSATION FUND JUDICIAL DEPARTMENT CRIMINAL INJURIES COMPENSATION \$ 1,500,000 \$ 1,500,000 \$ 1,500,000 1,403,730 96,270 - AGENCY TOTAL 1,500,000 1,500,000 1,403,730 96,270 - 1,500,000 1,403,730 96,270 - 1,500,000 1,403,730 96,270 - 1,500,000 1,403,730 1,500,700 1,500,000 1,403,730 1,500,700 1,500,000 1,403,730 1,500,700 1,500,000 1,403,730 1,500,700 1,500,000 1,403,730 1,500,700 1,500,000 1,403,730 1,500,700 1,500,000 1,603,730 1,603,730 1,603,730 1,603,730 1,603,730 1,603,730 1,603,730 1,603,730 1,603,730 1,603,730 1,603,730 1,603,730 1,603,730 1,603,730 1,603,730 1,603,730 1,603,730 1,603,730 1,603,730 1,603,730 1,603,730 1,603,730 1,603,730 1,603,730 1,603,730 1,603,730 1,603,730 1,603,730 1,603,730 1,603,730 1,603,730 1,603,730 1,603,730 1,603,730 1,603,730 1,603,730 1,603,730 1,603,730 1,603,730 1,603,730 1,603,730 1,603,730 1,603,730 1,603,730 1,603,730 1,603,730 1,603,730 1,603,730 1,603,730 1,603,730 1,603,730 1,603,730 1,603,730 1,603,730 1,603,730 1,603,730 1,603,730 1,603,730 1,603,730 1,603,730 1,603,730 1,603,730 1,603,730 1,603,730 1,603,730 1,603,730 1,603,730 1,603,730 1,603,730 1,603,730 1,603,730 1,603,730 1,603,730 1,603,730 1,603,730 1,603,730 1,603,730 1,603,730 1,603,730 1,603,730 1,603,730 1,603,730 1,603,730 1,603,730 1,603,730 1,603,730 1,603,730 1,603,730 1,603,730 1,603,730 1,603,730 1,603,730 1,603,730 1,603,730 1,603,730 1,603,730 1,603,730 1,603,730 1,603,730 1,603,730 1,603,73	WORKERS' COMPENSATION COMMISSION												
CRIMINAL JUSTICE FRAUD UNIT 450,097 425,076 124,724 352 -	PERSONAL SERVICES		9,358,437		-		9,358,437		8,524,095		834,342		-
CRIMINAL JUSTICE FRAUD UNIT 450,097 - 450,097 428,460 21,637 - REHABILITATIVE SERVICES 4,422,988 - 4,422,988 3,741,992 680,996 - FRINGE BENEFITS 3,489,637 - 3,489,637 3,234,690 254,947 - INDIRECT OVERHEAD 1,546,155 - 1,546,155 1,215,153 331,002 - AGENCY TOTAL 22,937,966 - 22,937,966 20,369,160 2,568,806 - TOTAL WORKERS' COMPENSATION FUND \$ 23,628,210 \$ - \$ 23,628,210 \$ 21,056,747 \$ 2,571,463 \$ - CRIMINAL INJURIES COMPENSATION FUND JUDICIAL DEPARTMENT CRIMINAL INJURIES COMPENSATION \$ 1,500,000 \$ - \$ 1,500,000 \$ 1,403,730 \$ 96,270 \$ - AGENCY TOTAL 1,500,000 - \$ 1,500,000 1,403,730 96,270 -	OTHER EXPENSES		3,545,576		-		3,545,576		3,100,046		445,530		-
REHABILITATIVE SERVICES 4,422,988 - 4,422,988 3,741,992 680,996 - FRINGE BENEFITS 3,489,637 - 3,489,637 3,234,690 254,947 - INDIRECT OVERHEAD 1,546,155 - 1,546,155 1,215,153 331,002 - AGENCY TOTAL 22,937,966 - 22,937,966 20,369,160 2,568,806 - TOTAL WORKERS' COMPENSATION FUND \$ 23,628,210 \$ - \$ 23,628,210 \$ 21,056,747 \$ 2,571,463 \$ - CRIMINAL INJURIES COMPENSATION FUND JUDICIAL DEPARTMENT CRIMINAL INJURIES COMPENSATION \$ 1,500,000 \$ - \$ 1,500,000 \$ 1,403,730 \$ 96,270 \$ - AGENCY TOTAL 1,500,000 - 1,500,000 1,403,730 96,270 -			125,076		-		125,076		124,724		352		-
FRINGE BENEFITS 3,489,637 - 3,489,637 3,234,690 254,947 - INDIRECT OVERHEAD 1,546,155 - 1,546,155 1,215,153 331,002 - AGENCY TOTAL 22,937,966 - 22,937,966 20,369,160 2,568,806 - TOTAL WORKERS' COMPENSATION FUND S 23,628,210 S - \$ 23,628,210 S 21,056,747 S 2,571,463 S - CRIMINAL INJURIES COMPENSATION FUND JUDICIAL DEPARTMENT CRIMINAL INJURIES COMPENSATION S 1,500,000 S - \$ 1,500,000 S 1,403,730 S 96,270 AGENCY TOTAL 1,500,000 C 1,500,000 C 1,500,000 C 1,603,730 C 1,6			-		-		•				-		-
INDIRECT OVERHEAD					-						,		-
AGENCY TOTAL TOTAL WORKERS' COMPENSATION FUND S 23,628,210 S - S 23,628,210 S 21,056,747 S 2,571,463 S - CRIMINAL INJURIES COMPENSATION FUND JUDICIAL DEPARTMENT CRIMINAL INJURIES COMPENSATION \$ 1,500,000 S - S 1,500,000 S 1,403,730 S 96,270 S - AGENCY TOTAL 1,500,000 - 1,500,000 1,403,730 96,270 -					•								-
TOTAL WORKERS' COMPENSATION FUND S 23,628,210 S - S 23,628,210 S 21,056,747 S 2,571,463 S - CRIMINAL INJURIES COMPENSATION FUND JUDICIAL DEPARTMENT CRIMINAL INJURIES COMPENSATION S 1,500,000 S - S 1,500,000 S 1,403,730 S 96,270 S - AGENCY TOTAL 1,500,000 - 1,500,000 1,403,730 96,270 -					-								-
CRIMINAL INJURIES COMPENSATION FUND JUDICIAL DEPARTMENT CRIMINAL INJURIES COMPENSATION \$ 1,500,000 \$ - \$ 1,500,000 \$ 1,403,730 \$ 96,270 \$ - AGENCY TOTAL 1,500,000 - 1,500,000 1,403,730 96,270 -		_		_	-	_		_		_			<u> </u>
JUDICIAL DEPARTMENT CRIMINAL INJURIES COMPENSATION \$ 1,500,000 \$ - \$ 1,500,000 \$ 1,403,730 \$ 96,270 \$ - \$ 1,500,000 \$ - \$ 1,500,000 \$ 1,500,000 \$ - \$ 1,500,000 \$ 96,270 \$ - \$ 1,500,000 \$ 1,500,000 \$ 1,500,000 \$ 1,500,000 \$ 1,500,000 \$ 1,500,000 \$ 1,500,000 \$ 1,500,000 \$ 1,500,000 \$ 1,500,000 \$ 1,500,000 \$ 1,500,000 \$ 1,500,000 \$ 1,500,000 \$ 1,500,000 \$ 1,500,000 \$ 1,500,000 \$ 1,500,000 \$ 1,500,000 \$ 1,500,000 \$ 1,500,000 \$ 1,500,000 \$ 1,500,000 \$ 1,500,000 \$ 1,500,000 \$ 1,500,000 \$ 1,500,000 \$ 1,500,000 \$ 1,500,000 \$ 1,500,000 \$ 1,500,000 \$ 1,500,000 \$ 1,500,000 \$ 1,500,000 \$ 1,500,000 \$ 1,500,000 \$ 1,500,000 \$ 1,500,000 \$ 1,500,000 \$ 1,500,000 \$ 1,500,000 \$ 1,500,000 \$ 1,500,000 \$ 1,500,000 \$ 1,500,000 \$ 1,500,000 \$ 1,500,000 \$ 1,500,000 \$ 1,500,000 \$ 1,500,000 \$ 1,500,000 \$ 1,500,000 \$ 1,500,000 \$ 1,500,000 \$ 1,500,000 \$ 1,500,000 \$ 1,500,	TOTAL WORKERS' COMPENSATION FUND	<u>\$</u>	23,628,210	<u>s</u>	-	<u>\$</u>	23,628,210	\$	21,056,747	<u>s</u>	2,571,463	\$	<u> </u>
JUDICIAL DEPARTMENT CRIMINAL INJURIES COMPENSATION \$ 1,500,000 \$ - \$ 1,500,000 \$ 1,403,730 \$ 96,270 \$ - \$ 1,500,000 \$ - \$ 1,500,000 \$ 1,500,000 \$ - \$ 1,500,000 \$ 96,270 \$ - \$ 1,500,000 \$ 1,500,000 \$ 1,500,000 \$ 1,500,000 \$ 1,500,000 \$ 1,500,000 \$ 1,500,000 \$ 1,500,000 \$ 1,500,000 \$ 1,500,000 \$ 1,500,000 \$ 1,500,000 \$ 1,500,000 \$ 1,500,000 \$ 1,500,000 \$ 1,500,000 \$ 1,500,000 \$ 1,500,000 \$ 1,500,000 \$ 1,500,000 \$ 1,500,000 \$ 1,500,000 \$ 1,500,000 \$ 1,500,000 \$ 1,500,000 \$ 1,500,000 \$ 1,500,000 \$ 1,500,000 \$ 1,500,000 \$ 1,500,000 \$ 1,500,000 \$ 1,500,000 \$ 1,500,000 \$ 1,500,000 \$ 1,500,000 \$ 1,500,000 \$ 1,500,000 \$ 1,500,000 \$ 1,500,000 \$ 1,500,000 \$ 1,500,000 \$ 1,500,000 \$ 1,500,000 \$ 1,500,000 \$ 1,500,000 \$ 1,500,000 \$ 1,500,000 \$ 1,500,000 \$ 1,500,000 \$ 1,500,000 \$ 1,500,000 \$ 1,500,000 \$ 1,500,000 \$ 1,500,000 \$ 1,500,000 \$ 1,500,000 \$ 1,500,	CRIMINAL INJURIES COMPENSATION FI	J ND											
AGENCY TOTAL 1,500,000 - 1,500,000 1,403,730 96,270 -													
	CRIMINAL INJURIES COMPENSATION	\$	1,500,000	\$	-	\$	1,500,000	\$	1,403,730	\$	96,270	\$	-
TOTAL CRIMINAL INJURIES COMPENSATION FUND \$ 1,500,000 \$ - \$ 1,500,000 \$ 1,403,730 \$ 96,270 \$ -	AGENCY TOTAL		1,500,000				1,500,000		1,403,730		96,270		-
	TOTAL CRIMINAL INJURIES COMPENSATION FUND	\$	1,500,000	\$		\$	1,500,000	\$	1,403,730	\$	96,270	s	-

DEBT SERVICE FUNDS

Statements:

EXHIBIT D

Balance Sheet

SCHEDULE D-1

Statement of Cash Receipts and Disbursements

Comments:

Debt service funds are established by the General Assembly to accumulate resources to pay bond principal and interest. Examples are the self-liquidating projects of educational institutions, highways and bridges, and similar projects.

DEBT SERVICE FUNDS BALANCE SHEET JUNE 30, 2002

	2002 UNIVERSITY BOND LIQUIDATION	2008 STATE UNIVERSITY DORMITORY
Assets		
Cash and Short Term Investments	\$ 4,210,393	\$ 47,600,553
Cash and Investments with Trustee	-	-
Restricted Investment Income Receivable	-	-
Long Term Investments		-
Total Assets	\$ 4,210,393	\$ 47,600,553
Liabilities, Reserves and Fund Balances		•
Fund Balances	\$ 4,210,393	\$ 47,600,553
Total Liabilities, Reserves and Fund Balances	\$ 4,210,393	\$ 47,600,553

DEBT SERVICE FUNDS STATEMENT OF CASH RECEIPTS AND DISBURSEMENTS FISCAL YEAR ENDED JUNE 30, 2002

	2002 UNIVERSITY BOND LIQUIDATION	2008 STATE UNIVERSITY DORMITORY
Cash and Short Term Investments, July 1, 2001	\$ 5,692,622	\$ 47,739,888
Receipts and Transfers:		
Other Receipts	157,254	1,162,003
Sale of Long Term Investments	-	• -
Other Interfund Transfers	1,012,004	16,901,296
Totals	6,861,880	65,803,187
Disbursements:		
Current Expenses, Fixed Charges and Capital Outlay	2,651,487	18,202,634
Cash and Short Term Investments, June 30, 2002	<u>\$ 4,210,393</u>	\$ 47,600,553

EXHIBIT D

2020	2025 TRANSPORTATION	
RENTAL HOUSING	SPECIAL TAX OBLIGATION	TOTAL
\$ 80,396,062	\$ -	\$ 132,207,008
-	590,374,005	590,374,005
•	-	-
_		
\$ 80,396,062	\$ 590,374,005	<u>\$ 722,581,013</u>
80,396,062	\$ 590,374,005	\$ 722,581,013
\$ 80,396,062	\$ 590,374,005	\$ 722,581,013

2020 RENTAL HOUSING	2022 RENTAL HOUSING FUND B	2025 TRANSPORTATION SPECIAL TAX OBLIGATION	TOTAL		
\$ 20,202,420	\$ (349)	\$ -	\$ 73,634,581		
4,538,370 56,329,000 (670,728)	6,496,836 (6,496,487)	332,714,113 - 16,442,169	345,068,576 56,329,000 27,188,254		
80,399,062		349,156,282	502,220,411		
3,000	·	349,156,282	370,013,403		
\$ 80,396,062	\$	<u> - </u>	\$ 132,207,008		

CAPITAL PROJECTS FUNDS

Statements:

EXHIBIT E

Balance Sheet

EXHIBIT E-a

Combining Balance Sheet

SCHEDULE E-1

Statement of Cash Receipts and Disbursements

SCHEDULE E-1a

Combining Statement of Cash Receipts and Disbursements

SCHEDULE E-2

Bonds Outstanding

SCHEDULE E-3

Changes in Bonds Outstanding

SCHEDULE E-4

Bonds Outstanding by Years of Maturity

SCHEDULE E-5

Bond Commission Allocations Available

Comments:

Capital projects funds are established to account for grants and for bond issue proceeds in accordance with acts passed by the General Assembly which specify the purpose of the issues and limit the amount to be spent. Actual bond retirement is made through the General Fund or the various debt service funds. Bond proceeds which are not required immediately are invested for additional revenue. Funds required before bond issue date are obtained by sale of short term notes.

CAPITAL PROJECTS FUNDS BALANCE SHEET JUNE 30, 2002

ASSETS

FUND			CASH AN		FEDERAL AND OTHER GRANTS		LOANS
NO.			INVESTME		RECEIVABLE	RE	CEIVABLE
3012	Rental Housing	•	\$ 7,544	. 727	\$ -	\$	72,241,798
3016	Regional Market		. *	,700	÷	Ψ	
3056	Intrastate Highways			,102	_		_
3057	Interstate and Defense Highways		4,964	•	4,782		_
3061	Specific Highway Purposes		-	,069	4,702		_
3071	Specific Highway Purposes		1,057		126,572		
3080	Elimination of Water Pollution		2,770		120,572		-
3084	Specific Highway Purposes		1,628		108,337		, , , , , , , , , , , , , , , , , , ,
3089	School Construction		6,240	-	100,557		-
3090	School Construction		68,418		-		• • • • • • • • • • • • • • • • • • •
3092	Specific Highway Purposes			,552)	(9,679)		-
3745	Mass Transportation			2,507)	2,232,648		•
3745 3746	Transportation Facilities			5,868	2,232,040		-
3782	Acquisition of Hartford Seminary		30),0U0 1	-		-
3782	Agricultural Land Preservation		2,274	1 702	-		. •
3784	Water Treatment Facilities			,435	, -		-
378 4 3785	Transportation Improvement			2,298	-		-
3786 3786	Transportation Improvement			,,29 6 7,752	14.000		•
3795	Community Conservation and Development		46,747		14,000		-
3793 3797	University and State University Facilities				-		-
3802	University and State University Facilities			2,700 3,499			-
3802	Transportation Improvement			, ,499	•		-
3813	Health Center Costs and Beach Erosion	•		1,235	-		•
3814	University and State University Facilities			5,588	•		-
3815	Transportation Improvement			5,797	-		-
3822	Transportation Improvement			5,981	-		-
3823	University and State University Facilities			7,737	- ,		-
3833	Transportation Improvement			9,120	•		-
3834	University and State University Facilities			,120	•		
3836	Transportation Improvement			3,213	90.500		-
3837	Transportation Improvement			3,213 3,368	89,509		. -
3838	Transportation Improvement			2,136	, -		-
3842	Infrastructure Improvement		102,223		1 156 262 405		, •
3843	Legislative Office Building			1,976	1,156,362,495		-
3844	University and State University Facilities			3,215	-		-
3852	University and State University Facilities				-		
3862	University and State University Facilities			7,948	-		-
3863	Middletown Cluster Rail Service		135	9,914	-		-
3864	Fire Training School Facility			972	-		-
3872	University Athletic Facilities		25	859	-		-
	•			7,187	•		•
3873 3876	Correctional Institution Inmate Housing			0,740			-
3876	University and State University Facilities		1,/05	5,270	-		-
3877	University Athletic Facilities Increased Costs		// -	68	•		•
3912	Public Works Capital Projects Revolving	- 42 - 1		7,690)	-		•
3983	Ct Juvenile Training School Construction		1,364		440.400		-
Various	Capital Improvements & Other Purposes (See Exhibit E-a)		(37,083		463,483		-
			\$ 210,355	5,785	\$ 1,159,392,147	<u>\$</u>	72,241,798

LIABILITIES, RESERVES AND FUND BALANCES

	TOTAL ASSETS	RESERVE FOR RECEIVABLES	APPROPRIATIONS CONTINUED	FUND BALANCES	TOTAL LIABILITIES, RESERVES AND FUND BALANCES
\$	79,786,525	\$ 72,241,798	\$ 11,342,122	\$ (3,797,395)	\$ 79,786,525
	25,700	-	25,697	3	25,700
	130,102	•	130,102	-	130,102
	4,969,260	4,782	4,969,260	(4,782)	4,969,260
	50,069	-	50,069	-	50,069
	1,184,008	126,572	1,184,008	(126,572)	1,184,008
	2,770,326	-	3,780,551	(1,010,225)	2,770,326
	1,737,271	108,337	4,187,271	(2,558,337)	1,737,271
	6,240,420	-	5,340,420	900,000	6,240,420
	68,418,636	-	118,194,712	(49,776,076)	68,418,636
	(539,231)	(9,679)	913,184	(1,442,736)	(539,231)
	2,090,141	2,232,648	2,090,141	(2,232,648)	2,090,141
	56,868	-	59,823	(2,955)	56,868
	1	-		1	1,
	2,274,703	-	6,580,702	(4,305,999)	2,274,703
	81,435	-	81,435	-	81,435
	92,298	14.000	92,298	(14.000)	92,298
	31,752	14,000	31,752	(14,000)	31,752
	46,747,700	-	243,240,347	(196,492,647)	46,747,700
	2,700 13,499	-	2,700 13,499	-	2,700
	11,731	<u>.</u>	12,740	(1,009)	13,499 11,731
•	24,235		24,235	(1,009)	24,235
	45,588	_	45,588	_	45,588
	26,797	_	26,797	_	26,797
	56,981	-	56,981	-	56,981
	97,737	-	97,737	•	97,737
	129,120	-	129,120	•	129,120
	121,223	•	121,223	-	121,223
	187,722	89,509	349,188	(250,975)	187,722
	103,368	· -	103,368	•	103,368
	52,136	-	52,136	-	52,136
	1,258,586,047	1,156,362,495	1,546,102,170	(1,443,878,618)	1,258,586,047
	44,976	•	44,976	•	44,976
	198,215	-	• -	198,215	198,215
	27,948	-	135,913	(107,965)	27,948
	139,914	-	155,914	(16,000)	139,914
	972	-	972	-	972
	859	-	859	-	859
	27,187	-	•	27,187	27,187
	110,740	-	110,740	-	110,740
	1,705,270	- .	2,125,920	(420,650)	1,705,270
	68	•	-	68	68
	(617,690)	-	(617,690)		(617,690)
	1,364,863	462 492	557,113 568,123,774	807,750	1,364,863
	(36,620,460)	463,483		(605,207,717)	(36,620,460)
\$	1,441,989,730	\$ 1,231,633,945	\$ 2,520,069,867	\$ (2,309,714,082)	\$ 1,441,989,730

CAPITAL PROJECT FUNDS - COMBINING BALANCE SHEET CAPITAL IMPROVEMENTS AND OTHER PURPOSES JUNE 30, 2002

ASSETS

FUND NO.	CASH AND SHORT TERM INVESTMENTS	FEDERAL AND OTHER GRANTS RECEIVABLE	TOTAL ASSETS
3001 Fiscal Year 2000	\$ 22,033,509	\$ -	\$ 22,033,509
3011 Fiscal Year 2001	(165,484,449)	•	(165,484,449)
3086 Fiscal Year 1969	51,330	-	51,330
3094 Fiscal Year 1972	29,397	- ·	29,397
3731 Fiscal Year 1973	93,958	-	93,958
3741 Fiscal Year 1974	356,792		356,792
3761 Fiscal Year 1976	(241,158)	382,714	141,556
3771 Fiscal Year 1977	1,896,205	-	1,896,205
3781 Fiscal Year 1978	118,105	•	118,105
3791 Fiscal Year 1979	1,214,186		1,214,186
3801 Fiscal Year 1980	2,627,878	33,511	2,661,389
3811 Fiscal Year 1981	1,542,851	47,258	1,590,109
3831 Fiscal Year 1983	3,051,658	-	3,051,658
3841 Fiscal Year 1984	2,277,380	-	2,277,380
3851 Fiscal Year 1985	2,646,971	-	2,646,971
3861 Fiscal Year 1986	(385,727)	-	(385,727)
3871 Fiscal Year 1987	348,788	-	348,788
3891 Fiscal Year 1989	2,430,934	•	2,430,934
3901 Fiscal Year 1990	3,881,661		3,881,661
3911 Fiscal Year 1991	504,874	-	504,874
3921 Fiscal Year 1992	20,501,247	- -	20,501,247
3931 Fiscal Year 1993 and 1994	2,902,794	•	2,902,794
3951 Fiscal Year 1995	2,790,938	-	2,790,938
3961 Fiscal Year 1996	21,122,491	•	21,122,491
3971 Fiscal Year 1997	4,988,742	-	4,988,742
3981 Fiscal Year 1998	13,115,667	-	13,115,667
3991 Fiscal Year 1999	18,499,035	· <u>-</u>	18,499,035
	\$ (37,083,943)	\$ 463,483	\$ (36,620,460)

LIABILITIES, RESERVES AND FUND BALANCES

RESERVE FOR RECEIVABLES	APPROPRIATIONS CONTINUED		FUND BALANCES	R	TOTAL LIABILITIES, ESERVES AND IND BALANCES
\$ -	\$ 92,385,387	\$	(70,351,878)	\$	22,033,509
-	131,250,091		(296,734,540)		(165,484,449)
-	3,250,112		(3,198,782)		51,330
-	882,430		(853,033)		29,397
-	1,992,737		(1,898,779)		93,958
-	4,797,163		(4,440,371)		356,792
382,714	141,556		(382,714)		141,556
-	2,301,594		(405,389)		1,896,205
•	4,617,679		(4,499,574)		118,105
-	2,338,788		(1,124,602)		1,214,186
33,511	3,197,173		(569,295)		2,661,389
47,258	3,827,437		(2,284,586)		1,590,109
-	4,525,790		(1,474,132)		3,051,658
•	4,923,710		(2,646,330)		2,277,380
	5,997,387		(3,350,416)		2,646,971
-	8,774,955		(9,160,682)		(385,727)
-	15,327,797		(14,979,009)		348,788
-	6,656,689		(4,225,755)		2,430,934
•	9,554,810		(5,673,149)		3,881,661
-	5,084,552		(4,579,678)		504,874
-	20,554,247		(53,000)		20,501,247
· · ·	16,055,859		(13,153,065)		2,902,794
-	28,481,417		(25,690,479)		2,790,938
	40,000,840		(18,878,349)		21,122,491
	31,044,616		(26,055,874)		4,988,742
-	28,145,580		(15,029,913)		13,115,667
· _	92,013,378	_	(73,514,343)		18,499,035
\$ 463,483	\$ 568,123,774	\$	(605,207,717)	\$	(36,620,460)

CAPITAL PROJECTS FUNDS STATEMENT OF CASH RECEIPTS AND DISBURSEMENTS FISCAL YEAR ENDED JUNE 30, 2002

RECEIPTS AND TRANSFERS

		CASH AND SHORT TERM INVESTMENTS JULY 1, 2001	FEDERAL AND OTHER GRANTS	SALE OF BONDS	OTHER RECEIPTS
3012	Rental Housing	\$ 5,588,533	\$ -	\$ -	\$ 7,128
3016	Regional Market	25,697	_	•	3
3056	Intrastate Highways	130,102		_	_
3057	Interstate and Defense Highways	4,964,478	_	_	_
3061	Specific Highway Purposes	50,069	•	_	_
3071	Specific Highway Purposes	1,057,436	_	_	_
3080	Elimination of Water Pollution	3,064,928		_	_
3084	Specific Highway Purposes	1,628,934	-	_	_
3089	School Construction	6,240,420		_	_
3090	School Construction	(7,477,598)	· -	447,795,000	109,167
3092	Specific Highway Purposes	(529,552)	_	117,755,000	102,107
3745	Mass Transportation	(144,563)	167	_	_
3746	Transportation Facilities	56,868	-	_	_
3782	Acquistion of Hartford Seminary	1	_	_	_
3783	Agricultural Land Preservation	4,272,519	-	-	1,132,348
3784	Water Treatment Facilities	81,435	_		1,152,540
3785	Transportation Improvement	92,298	-	_	_
3786	Transportation Improvement	17,752	-	_	_
3795	Community Conservation and Development	18,295,863	-	83,366,796	90,657
3797	University and State University Facilities	2,700	-	-	,0,057
3802	University and State University Facilities	13,499	-	_	_
3803	Transportation Improvement	11,731	-		_
3813	Health Center Costs and Beach Erosion	24,235	-	_	
3814	University and State University Facilities	45,588	-	-	-
3815	Transportation Improvement	26,797	-	_	-
3822	Transportation Improvement	56,981	_	_	•
3823	University and State University Facilities	97,737	-	_	•
3833	Transportation Improvement	129,120	_	_	_
3834	University and State University Facilities	121,223	-	_	-
3836	Transportation Improvement	101,914	797	_	
3837	Transportation Improvement	103,368	-	-	•
3838	Transportation Improvement	52,136	_	•	_
3842	Infrastructure Improvement	57,305,319	477,269,471	287,000,000	4,408,732
3843	Legislative Office Building	44,976	_		.,.00,752
3844	University and State University Facilities	198,215	-	-	_
3852	University and State University Facilities	27,948	_		_
3862	University and State University Facilities	139,914	· .	_	_
3863	Middletown Cluster Rail Service	972	-	-	_
3864	Fire Training School Facility	859	-	-	_
3872	University Athletic Facilities	27,187	-	-	_
3873	Correction Institution Inmate Housing	110,740	-	-	_
3876	University and State University Facilities	1,710,048		-	_
3877	University Athletic Facilities Increased Costs	68	-	_	-
3912	Public Works Capital Projects Revolving	(5,589,761)		_	_
3983	Connecticut Juvenile Training School Construction	4,095,288	_		-
Various	Capital Improvements and Other Purposes (Note 1)	97,619,034	241,484	276,015,502	2,483,905
	Totals	\$ 193,893,456	\$ 477,511,919	\$ 1,094,177,298	\$ 8,231,940
Not <u>e 1:</u>	See Schedule E-1a for detail	-			

DISBURSEMENTS

INTERFUND TRANSFERS		TOTALS	PROJECT EXPENSES AND CAPITAL OUTLAY	.SI	CASH AND HORT TERM IVESTMENTS UNE 30, 2002
\$ 7,167,215	\$	12,762,876	\$ 5,218,149	\$	7,544,727
		25,700	<u>.</u>		25,700
-		130,102	· -		130,102
· •		4,964,478	· •		4,964,478
-		50,069	_		50,069
-		1,057,436	•		1,057,436
-		3,064,928	294,602		2,770,326
-		1,628,934	-> 1,002		1,628,934
-		6,240,420			6,240,420
_	.,	440,426,569	372,007,933		68,418,636
_		(529,552)	5,2,007,755		(529,552)
_		(144,396)	(1,889)		(142,507)
_		56,868	(1,007)		56,868
_		30,808 1	_		30,000
-		5,404,867	3,130,164		2,274,703
		81,435	3,130,104		81,435
_		92,298			92,298
-		17,752	_		17,752
· .		101,753,316	55,005,616		46,747,700
_		2,700	55,005,010		2,700
-		13,499	•		
-			•		13,499
-		11,731 24,235	•		11,731
•			•		24,235
-		45,588	-		45,588
-		26,797	•		26,797
-		56,981	-		56,981
		97,737	-		97,737
-		129,120 121,223	-		129,120
-			4 400		121,223
-		102,711	4,498		98,213
-		103,368	•		103,368
(16.442.160)		52,136	707 217 001		52,136
(16,442,169)	•	809,541,353	707,317,801		102,223,552
. •		44,976	• •		44,976
-		198,215	-		198,215
•		27,948	•		27,948
-		139,914	, -		139,914
-		972	-		972
-		859	•		859
-		27,187	- -		27,187
-		110,740			110,740
-		1,710,048	4,778		1,705,270
-		68	/4.0==.0==		68
-		(5,589,761)	(4,972,071)		(617,690)
-		4,095,288	2,730,425		1,364,863
·		376,359,925	413,443,868		(37,083,943)
\$ (9,274,954)	\$	1,764,539,659	\$ 1,554,183,874	<u>\$</u>	210,355,785

CAPITAL PROJECTS FUNDS COMBINING STATEMENT OF CASH RECEIPTS AND DISBURSEMENTS CAPITAL IMPROVEMENTS AND OTHER PURPOSES FISCAL YEAR ENDED JUNE 30, 2002

RECEIPTS AND TRANSFERS

		SH INV	CASH AND ORT TERM VESTMENTS JLY 1, 2001	FEDE AND O	THER		ALE OF BONDS		OTHER ECEIPTS
3001	Fiscal Year 2000	\$	7,245,601	\$	-	\$ 9	96,633,441	\$	211,027
3011	Fiscal Year 2001		-		-		-		13,915
3086	Fiscal Year 1969		51,330		-				-
3094	Fiscal Year 1972		29,397		-		-		-
3731	Fiscal Year 1973		93,958		-		-		•
3741	Fiscal Year 1974		356,792		-		-		-
3761	Fiscal Year 1976		(241,158)		-		-		, -
3771	Fiscal Year 1977		1,896,205		-		•		-
3781	Fiscal Year 1978		118,105		-		-		•
3791	Fiscal Year 1979		1,214,186		-		-		-
3801	Fiscal Year 1980	•	2,627,878		-		• •		-
3811	Fiscal Year 1981		1,542,851		-		•		-
3831	Fiscal Year 1983		3,070,567		<u>-</u>		-		
3841	Fiscal Year 1984		2,278,438				-		5,500
3851	Fiscal Year 1985		2,704,071		-		-		-
3861	Fiscal Year 1986		626,673		-		-		16,402
3871	Fiscal Year 1987		(38,397)		-		1,067,450		-
3891	Fiscal Year 1989		1,123,684		-		4,868,013		-
3901	Fiscal Year 1990		4,623,058		-		2,039,139		2,348
3911	Fiscal Year 1991		2,156,551		-		288,580		-
3921	Fiscal Year 1992		3,747,352	24	1,484	2	26,422,894		-
3931	Fiscal Year 1993/1994		8,646,824		-		2,732,236		352,100
3951	Fiscal Year 1995		1,722,250		-		7,863,166		750,000
3961	Fiscal Year 1996		4,424,726		-	2	27,057,446		2,866
3971	Fiscal Year 1997		11,107,344		-		6,015,971		-
3981	Fiscal Year 1998		10,686,369		-		33,618,987		1,110,190
3991	Fiscal Year 1999		25,804,379				67,408,179		19,557
	Totals	\$	97,619,034	\$ 24	1,484	\$ 2	76,015,502	\$ 2	2,483,905

DISBURSEMENTS

TOTALS	,	PROJECT EXPENSES AND STAL OUTLAY	CASH AND SHORT TERM INVESTMENTS JUNE 30, 2002
IOIALS	CAI	IIAL OUILAI	JUNE 30, 2002
\$ 104,090,069	\$	82,056,560	\$ 22,033,509
13,915		165,498,364	(165,484,449)
51,330		-	51,330
29,397		-	29,397
93,958		-	93,958
356,792		-	356,792
(241,158)		-	(241,158)
1,896,205			1,896,205
118,105		-	118,105
1,214,186			1,214,186
2,627,878		-	2,627,878
1,542,851		-	1,542,851
3,070,567		18,909	3,051,658
2,283,938		6,558	2,277,380
2,704,071		57,100	2,646,971
643,075		1,028,802	(385,727)
1,029,053		680,265	348,788
5,991,697		3,560,763	2,430,934
6,664,545		2,782,884	3,881,661
2,445,131	-	1,940,257	504,874
30,411,730		9,910,483	20,501,247
11,731,160		8,828,366	2,902,794
10,335,416		7,544,478	2,790,938
31,485,038		10,362,547	21,122,491
17,123,315		12,134,573	4,988,742
45,415,546		32,299,879	13,115,667
93,232,115		74,733,080	18,499,035
\$ 376,359,925	\$	413,443,868	\$ (37,083,943)

BONDS OUTSTANDING JUNE 30, 2002

(In Thousands)

,	ISSUE AND MATURITY	INTEREST			
Davida Dadaamakta faam Cananal and Tuangsam	DATES	%	ISSUED	OUTSTANDING	
Bonds Redeemable from General and Transport	tation rund Revenue		w.		
Capital Improvements and Other Purposes	2001.00	27525	£ 27.010	£ 27.010	
Fund 3001 Series A	2001-08	3.7-5.25	\$ 27,010		
Fund 3001 Series A	2001-09	3.2-5	26,428	·	
Fund 3001 Series A	2002-04	3	6,805	•	
Fund 3001 Series B	2001-19	4.75	1,096		
Fund 3001 Series B	2001-17	4.8-5.375	7,990		
Fund 3001 Series B	2001-09	3.9-5	31,931		
Fund 3001 Series B	2002-13	4.05-5.5	14,129	•	
Fund 3001 Series C	2001-10	4-5	6,641		
Fund 3001 Series C	2002-22	5	10,700	10,700	
Fund 3081 Series J	1989-08	7.398	4,100	4,100	
Fund 3094 Series J	1993-05	4.625	210	210	
Fund 3094 Series K	1994-04	5.375	41	41	
Fund 3732 Series A	1988-05	7.441-7.482	4,216	4,216	
Fund 3771 Series E	1988-06	7.482-7.525	6,650		
Fund 3781 Series H	2001-05	5	400	400	
Fund 3791 Series C	1988-07	7.40	7,152	6,337	
Fund 3841 Series E	1992-05	6.589	589		
Fund 3861 Series C	1989-06	6.991-7.017	6,043		
Fund 3871 Series A	1988-08	6.60-7.40	21,709		
Fund 3871 Series A	1989-09	6.90-7.20	43,018		
Fund 3871 Series F	1993-04	4.75	1,300	•	
Fund 3871 Series F	1998-18	5	250		
Fund 3871 Series H	1996-04	. 5	4,773		
Fund 3871 Series H	1998-06	4.5	2,087	· · · · · · · · · · · · · · · · · · ·	
Fund 3871 Series I	1998-18	5 .	1,426		
Fund 3871 Series I	1998-08	4.5	513		
Fund 3871 Series I	2000-07	5.25	956		
Fund 3871 Series J	2000-14	5.875	831		
Fund 3871 Series J	2000-02	6.45	2,411		
Fund 3871 Series J	2001-15	5.125	325		
Fund 3871 Series K	2000-09	5-5.5	2,555		
Fund 3871 Series L	2001-15	5.125	742	•	
Fund 3874 Series B	1989-03	6.961	985		
Fund 3877 Series A	1988-02	7.15-7.20	3,000		
Fund 3891 Series A	2001-05	7.1 <i>3-7.2</i> 0 5	1,491		
Fund 3891 Series B				•	
Fund 3891 Series B Fund 3891 Series C	2001-16	5.125	4,759		
Fund 3891 Series C Fund 3891 Series F	1990-05	7.004-8	26,194	•	
Fund 3891 Series F Fund 3891 Series H	1993-05	5.10-5.20	11,502		
	1993-05	4.75-4.90	11,564		
Fund 3891 Series I	1993-04	4.70-4.75	7,362		
Fund 3891 Series I	1994-03	5.20	8,004	•	
Fund 3891 Series M	1997-08	5.0-6.0	4,528		
Fund 3891 Series N	2000-12	5.375	3,835		
Fund 3891 Series O	2001-05	5	1,949		
Fund 3891 Series P	2001-16	5.125	109		
Fund 3901 Series A	1990-10	6.10-8	63,904		
Fund 3901 Series E	1992-12	5.952-6.402	19,981	19,981	
Fund 3901 Series F	1993-03	4.707-5.382	30,241	547	
Fund 3901 Series F	1993-09	5.20-5.40	30,587	30,257	
Fund 3901 Series G	1993-09	5.785-5.912	7,490		
Fund 3901 Series I	1994-02	5.375	9,184	· · · · · · · · · · · · · · · · · · ·	
Fund 3901 Series K	1995-06	5.30-5.40	16,553		
Fund 3901 Series L	1995-07	5.00-5.10	3,998		
Fund 3901 Series N	2000-04	6.45	719		
Fund-3901 Series O	2000-12	4.8-5.375	9,975		

	ISSUE AND MATURITY	INTEREST	٠		.e.,* . * ·
T 100010	DATES	%	ISSUED	OUTSTANDING	
Fund 3901 Series P	2001-06	3.5-5	8,135	8,135	
Fund 3901 Series Q	2001-16	5.125	2,039	2,039	
Fund 3911 Series B	1998-15	, 5	8,400	8,400	
Fund 3911 Series C	1992-03	4.98-5.952	26,956	7,583	
Fund 3911 Series D	1993-10	5.40-5.50	8,460	8,460	
Fund 3911 Series E	1993-12	5.912-5.953	10,975	10,975	*
Fund 3911 Series G	1995-06	5.40	5,978	. 2	
Fund 3911 Series J	1998-15	5-5.25	7,600	7,600	
Fund 3911 Series K	2001-16	5.375	7,520	7 ,520	
Fund 3911 Series L	2001-15	5.125	289	289.	
Fund 3921 Series A	1993-10	5.50	250	. 250	•
Fund 3921 Series A	1993-12	5.50	24,652	24,652	• •
Fund 3921 Series A-2	2002-08	3.5-3.75	18,131	18,131	
Fund 3921 Series B	1995-07	5.50	250	l''	• • • • •
Fund 3921 Series C	1998-05	6.13	250	250 -	
Fund 3921 Series D	1994-05	5.351-6.012	11,996	2,785	
Fund 3921 Series E	1994-03	5.375 .	10,457	10,457	-
Fund 3921 Series F	1994-02	5.40-5.50	4,900	2,185	· : .
Fund 3921 Series F	1995-07	5.40-5.50	22,836	22,836	
Fund 3921 Series G	1995-04	5-6	14,746	13,511	
Fund 3921 Series H	1996-06	5	19,531	19,531	
Fund 3921 Series H	1996-08	5	469	. 469	•
Fund 3921 Series 1	1997-11	4.8-5	33,002	33,002	
Fund 3921 Series J	1998-18	5	30,000	30,000	
Fund 3921 Series K	2000-11	4.9-5.75	23,648	23,648	
Fund 3921 Series K Fund 3921 Series L	2000-04 2000-02	6.45 6.45	583	583	•
Fund 3921 Series L	2001-16	5.125	.3,065 85	3,065	
Fund 3921 Series M	2000-09	4.5	14,494	85	
Fund 3921 Series N	2001-15	5.125	8,207	14,494	
Fund 3931 Series A	1996-03	. 6	86	8,207 86	
Fund 3931 Series A	1999-05	4.5-5	2,058	2,058 ·	•
Fund 3931 Series B	1994-03	5.20	1,534	1,534·	
T 1 2021 Ci T	1004.03	5.375	123	123	• '
Fund 3931 Series B	1994-11	5.50-5.70	12,505	1.	· .
Fund 3931 Series B	1995-06	5-6	26,495	26,495	-
Fund 3931 Series B	1995-09	5.50-5.70	75,901	-1,55	
Fund 3931 Series B	1996-08	5	4,896	. 4,896	
Fund 3931 Series C	1994-13	5.351-6.414	58,000	35,773	
Fund 3931 Series C	1994-06	5.50-5.90	15,515	5,938	
Fund 3931 Series C	1996-03	6	10,670	9,774	
Fund 3931 Series C	1998-13	4.6	554	554	
Fund 3931 Series D	1994-08	5.80	5,799	4 "	
Fund 3931 Series D	1995-05	6	18,973	18,973	
Fund 3931 Series D	1996-08	5	1,886	1,886	
Fund 3931 Series D	1996-10	5.10-5.30	34,382	1,673	
Fund 3931 Series D	2000-15	4.9-5	8,438	8,438	
Fund 3931 Series F	1996-11	5-5.25	18,696	. 346	
Fund 3931 Series F	1999-17	5	1,965	1,965	
Fund 3931 Series G	1999-19	5-5.125	16,400	- 16,400	
Fund 3931 Series H	1996-07	5.20-6.25	43,467	43,167.	.•
Fund 3931 Series 1	2000-14	4.9-5.375	39,901	39,901	
Fund 3931 Series J	1997-09	5-5.125	5,215	5,140	
Fund 3931 Series J	2001-06	5 ·	4,319	4,319	
Fund 3931 Series K	1998-15	4.5-5.25	14,125	14,125	
Fund 3931 Series K	1998-14	4.6-5.25	10,166	10,166	٠٠ .
Fund 3931 Series K	2001-16	5.125	1,854	1,854	A
Fund 3931 Series L	1999-18	5	20,735	20,735	
Fund 3931 Series N	2000-13	4.9-5.375	13,202	13,202	٠
Fund 3931 Series O	2001-06 ;	5	1,904	1,904	٠.
	11 44-				

the second second			ISSUE AND			
			MATURITY	INTEREST		
			DATES	%	ISSUED	OUTSTANDING
Fund 3931 Series P			2001-16	5.125	878	878
Fund 3951 Series C			1997-17	5.25	46,615	46,615
Fund 3951 Series D	*		1998-13	5.125	5,670	5,670
Fund 3951 Series E			2000-04	6.45	1,913	1,913
Fund 3951 Series F			2000-16	5	23,044	23,044
Fund 3951 Series G		•	2001-11	5	5,691	5,691
Fund 3951 Series H			2001-16	5.125	7,863	7,863
Fund 3952 Series A			1996-16	3.40-5.50	83,930	58,405
Fund 3952 Series A	4		1997-09	5.20-5.30	7,392	7,392
Fund 3952 Series A			1998-18	3.60-5.25	90,245	70,325
Fund 3952 Series A-1			1998-15	4.55-5.0	9,275	9,275
Fund 3952 Series A			2000-20	4-5.75	130,850	117,740
Fund 3952 Series A			2001-21	3.15-5.375	100,000	95,000
Fund 3952 Series A			2002-22	3-5.375	100,000	100,000
Fund 3952 Series C			1999-19	2.95-4.85	79,735	68,000
Fund 3952 Series B			1997-17	3.70-5.375	117,000	84,500
Fund 3961 Series A			1997-07	4.625-6.0	30,657	30,657
Fund 3961 Series A			1997-03	4.25-4.4	7,296	5,616
Fund 3961 Series A-4			2002-10	3.95-5.25	22,755	22,755
Fund 3961 Series B			1997-06	4.4-5.5	6,409	6,409
Fund 3961 Series B		,	1998-14	5.25	1,809	1,809
Fund 3961 Series C			1998-14	5.125-5.25	13,191	13,016
Fund 3961 Series C			1998-10	4-4.125	3,591	3,591
Fund 3961 Series D	•		1998-12	4.125-5.25	21,409	21,409
Fund 3961 Series D			1999-15	5.625	3,600	3,600
Fund 3961 Series E			1999-18	5.5-5.875	56,225	35,655
Fund 3961 Series F			2000-16	5	24,100	24,100
Fund 3961 Series G			2001-17	4.4-5.125	4,302	4,302
Fund 3971 Series A			1998-18	-4.5-5.25	40,600	40,600
Fund 3971 Series A Fund 3971 Series A			1998-14	4.5-5.25	9,400	9,400
Fund 3971 Series A			2000-05	4.7	16,805	16,805
Fund 3971 Series B		•	2002-07 2000-03	3.15 6.45-6.5	1,815	1,815
Fund 3971 Series B			2000-03	4.4-5	6,580	6,580
Fund 3971 Series C			2000-07	4.6-5.5	14,503 8,015	14,503
Fund 3971 Series D			2001-17	4-5.375	12,481	8,015
Fund 3971 Series E			2002-22	5-5.5	4,201	12,481 4,201
Fund 3981 Series A			2000-05	4.5-4.7	44,085	40,770
Fund 3981 Series A			2000-09	5.5	2,697	2,697
Fund 3981 Series A			2001-18	5	38,669	38,669
Fund 3981 Series A			2001-18	5	10,916	10,916
Fund 3981 Series A			2002-12	4.05	2,060	2,060
Fund 3981 Series B			2000-04	6.45	7,890	7,890
Fund 3981 Series B			2001-08	3.75-5	20,030	20,030
Fund 3981 Series B			2002-21	4.3-5.5	5,416	5,416
Fund 3981 Series C			2000-03	6.5	300	300
Fund 3981 Series C			2001-20	5	27,715	27,715
Fund 3981 Series C		*	2001-07	5	2,279	2,279
Fund 3981 Series C			2002-14	4.3	1,143	1,143
Fund 3981 Series D			2001-19	5	22,700	22,700
Fund 3981 Series D			2001-10 ⁻	5	2,691	2,691
Fund 3983 Series A			2000-16	5.875	20,000	730
Fund 3983 Series B	•		2001-06	3.7-5	7,500	7,500
Fund 3991 Series A			2000-09	4.6-5.5	54,927	54,927
Fund 3991 Series B			2001-19	4.75-5.375	52,899	51,803
Fund 3991 Series B	•		2001-07	3-5	50,000	50,000
Fund 3991 Series B			2002-14	4.3-5.5	8,253	8,253
Fund 3991 Series C			2002-21	2.55-5.5	9,155	9,155
School Construction			•			
Fund 3089 Series A			1994-04	5.375	4,900	4,900

	ISSUE AND MATURITY	INTEREST		
Fund 3089 Series C	DATES	%	ISSUED	OUTSTANDING
Fund 3089 Series U	1994-06 1988-04	5.90-6.20	11,250	12
Fund 3089 Series X	1988-04	7.40-7.441	2,125	2,125
Fund 3089 Series BB	1990-08	7.275-7.282	4,175	4,175
Fund 3089 Series BB	1991-08	5.911-6.56	34,998	13,230
Fund 3089 Series EE	1991-02	5.15-9.75	25,000	2,500
Fund 3089 Series FF	1992-12	6.176-6.777	19,297	7,300
Fund 3089 Series GG	1992-03	5.60-5.80	61,998	12,045
Fund 3089 Series II	1993-04	4.80-5.10 5.382-5.785	24,640	11,275
Fund 3089 Series JJ	1993-08	4.75-4.90	17,947 6,560	17,947
Fund 3089 Series KK	1993-12	4.671-5.362	28,108	1,360 _. 28,104
Fund 3089 Series LL	1994-12	5.25-5.65	66,937	29,249
Fund 3089 Series MM	1994-08	5.20-5.50	27,495	14,369
Fund 3089 Series NN	1994-08	5.375-5.80	38,175	14,004
Fund 3089 Series OO	1994-03	5.263-5.676	34,829	8,523
Fund 3089 Series PP	1995-05	5-7	64,996	38,780
Fund 3089 Series VV-1	1997-04	4.25-5.0	13,155	8,515
Fund 3089 Series VV-2	1997-04	5.0-5.5	32,295	13,135
Fund 3090 Series A	1996-02	5	1,360	1,360
Fund 3090 Series A	1996-06	5-6.50	18,000	18,000
Fund 3090 Series A	1997-05	5.5	3,372	3,372
Fund 3090 Series A	2001-05	5	500	500
Fund 3090 Series A-5	2002-22	4.15-5.375	196,950	196,950
Fund 3090 Series B	1998-05	4	2,477	2,477
Fund 3090 Series B	2001-17	5.125	2	2
Fund 3090 Series C	1999-13	5.25	8,000	8,000
Fund 3090 Series C	2001-17	5.125	300	300
Fund 3090 Series D-1	1999-12	5.25-5.75	4,428	3,448
Fund 3090 Series AA-1	2000-20	4.15-6	150,000	110,425
Fund 3090 Series BBB	2000-20	5.45-5.875	100,001	70,460
Fund 3090 Series CCC	2001-05	3-5	60,300	40,300
Fund 3000 Series DDD	2001-21	4.4-5.125	153,418	153,418
Fund 3000 Series FFF	2002-21	2.55-5.5	97,125	97,125
Fund 3090 Series VV-1 Fund 3090 Series WW	1997-05	4.25-5.5	12,858	12,858
Fund 3090 Series WW-2	1998-12 1998-08	3.9-5.5 4.4-4.5	57,750 8.250	55,750
Fund 3090 Series XX-1	1998-05	3.5-4	8,250 39,030	8,250 28,115
Fund 3090 Series XX-2	1998-05	4	9,408	9,408
Fund 3090 Series YY	1999-12	4.5-5.25	143,500	133,500
Fund 3090 Series ZZ-1	1999-11	4.1-5.25	71,422	61,922
Fund 3090 Series ZZ-2	1999-11	5-5.75	57,130	57,130
Municipal and Other Grants and Loans			-,,	
Fund 1116 Series D	1989-08	7.398-7.409	19,213	19,213
Fund 1502 Series A	1998-05	6-6.13	15,000	15,000
Fund 1502 Series A-3	2002-03	3	825	825
Fund 1502 Series B	1995-02	4.50-5.50	37,912	3,798
Fund 1502 Series B	1997-07	Variable	300	300 -
Fund 1502 Series B	1997-07	Variable	800	800
Fund 1502 Series B	2001-04	3	2,000	2,000
Fund 1502 Series C	1997-12	Variable	30,124	30,124
Fund 1502 Series D	1998-07	4.15-5.5	10,457	10,457
Fund 1502 Series E-1	1999-13	5.75	11,087	532
Fund 1502 Series E-2	1999-13	5.4	370	370
Fund 1502 Series F	1993-02	4.40	23,822	298
Fund 1502 Series G	1994-04	5.70-7	24,685	10,700
Fund 1502 Series I	1994-02	8.35	7,931	3,781
Fund 1502 Series M	1997-09	Variable	23,776	23,776
Fund 1502 Series N	1998-13	5-5.5	21,223	21,223
Fund 1502 Series D	1998-06	6.13-6.17	21,535	21,535
Fund 1502 Series P	1999-12	5.75	8,135	1,256

						2
			ISSUE AND MATURITY DATES	INTEREST %	iccuen	OUTCT A MINING
Fund 1502 Series Q			2000-04	6.45-6.5	ISSUED	OUTSTANDING
Fund 1502 Series Q2			2000-04	6.45	22,610 4,000	22,610
Fund 1502 Series R			2001-08	3-5	30,125	4,000
Fund 1502 Series S			2002-07	5.2	15,350	30,12 <u>5</u> 15,350
Fund 1504 Series B			1992-02	7-7.40	40,000	11,490
Fund 1504 Series C			1993-03	6.10-6.25	15,463	12,000
Fund 1504 Series D			1994-04	8.35-8.40	20,999	20,999
Fund 1802 Series A			1998-18	5	449	449
Fund 1802 Series A-1			2002-03	3.	20,615	20,615
Fund 1802 Series B			1998-03	6	10,696	10,696
Fund 1802 Series B			2002-12	5.2	8,397	8,397
Fund 1802 Series C			1998-18	5	6,178	6,178
Fund 1802 Series C			2000-14	5.875	8,314	4,314
Fund 1802 Series D			1992-11	6.539-6.795	7,576	
Fund 1802 Series D			1998-03	5.8-6	29,077	1,069
Fund 1802 Series E		•	1991-08	6.632-6.992	17,889	17,504
Fund 1802 Series E			1998-18	5	346	346
Fund 1802 Series E			2000-06	4.375	4,101	4,101
Fund 1802 Series E			2000-06	4.375	3,026	3,026
Fund 1802 Series F	•		1993-05	4.70-6.75	13,602	8,665
Fund 1802 Series F	•		2000-14	5.875	1,218	1,218
Fund 1802 Series F			2002-10	5.2	2,543	2,543
Fund 1802 Series G			1993-02	4.408-4.671	12,707	2,546
Fund 1802 Series G			2000-06	4.375	59	59
Fund 1802 Series H			1992-04	6.539	958	958
Fund 1802 Series J		•	2000-14	5.875	132	132
Fund 1802 Series K			2000-06	4.375	390	. 390
Fund 1841 Series B			1989-03	7.362-7.401	2,080	2,080
Fund 1843 Series A-3			2002-03	3	260	260
Fund 1843 Series G			1999-12	5.75	408	408
Fund 1843 Series H			2001-19	4.75	225	225
Fund 1861 Series B			1989-04	7.391-7.401	9,453	9,453
Fund 1865 Series A			1989-04	7.391	2,198	2,198
Fund 1865 Series B Fund 1870 Series A-3			1991-08	6.983	643	643
Fund 1870 Series B			2002-09	3.75-3.95	15,000	15,000
Fund 1870 Series C			2001-05 1989-04	5 7.201	7,500	7,500
Fund 1870 Series I			1990-05	7.391 7.304	1,852	1,852
Fund 1870 Series M			1992-09	6.589-6.756	1,825	1,825
Fund 1870 Series N			1992-04	5.80-6	6,842 11,637	6,842
Fund 1870 Series X			1995-03	5.00	15,036	7,955
Fund 1870 Series Z			1996-09	5.00	11,830	15,036 2,640
Fund 1870 Series AA			1996-08	6.5	7,903	153
Fund 1870 Series CC-1		*	1998-12	4.125-5.25	27,200	27,200
Fund 1870 Series CC-2			1998-11	5-5.25	12,800	12,800
Fund 1870 Series DD			1999-17	5-5.25	17,500	17,500
Fund 1870 Series EE-1			1999-15	5.4-5.875	5,325	3,900
Fund 1870 Series FF			2000-15	5.3-5.875	22,000	7,460
Fund 1870 Series GG			2000-04	6.45	13	-13
Fund 1870 Series HH			2000-12	4.7-5.375	15,500	15,500
Fund 1870 Series JJ			2001-16	4.3-5.125	22,500	22,500
Fund 1871 Series B			1989-06	7.391-7.416	14,494	14,494
Fund 1872 Series J			1998-03	3.9-4.1	15,000	5,000
Fund 1872 Series K			1999-04	4.5	16,607	11,607
Fund 1872 Series L	•		2000-03	4.2-4.75	35,641	22,641
Fund 1872 Series M			2001-04	3	20,643	20,643
Fund 1873 Series A			1994-06	5.25	10,934	5,220
Fund 1873 Series A			1994-13	6.38	1,000	1,000
Fund 1873 Series A			1997-06	Variable	295	295
Fund 1873 Series A	•		1997-06	Variable	9,705	9,705
						•

	ISSUE AND			_
	MATURITY	INTEREST		
	DATES	%	ISSUED	OUTSTANDING
Fund 1873 Series A	1998-05	6.13	1,000	1,000
Fund 1873 Series A	2000-10	4.8-5.25	63,980	63,980
Fund 1873 Series A	2000-09	5.5	700	700
Fund 1873 Series A	2002-07	5.2	995	995
Fund 1873 Series A-2	2002-07	3-4	60,464	60,464
Fund 1873 Series B	1990-05	6.742-7.250	21,747	10,929
Fund 1873 Series B	1994-13	6.224-6.398	9,618	9,618
Fund 1873 Series B	1997-17	5.25	13,687	
Fund 1873 Series B	1998-05	6.13	2,500	13,687
Fund 1873 Series B	1998-06	4.5	1,000	2,500
Fund 1873 Series B	2000-02	6.45	6,483	1,000
Fund 1873 Series B	2000-02	4.5-5.5		6,483
Fund 1873 Series B	2001-16	4.625-5.375	13,750	13,750
Fund 1873 Series C	1994-09	5.94-6.224	29,094	29,094
Fund 1873 Series C	1998-05	6.13	11,033 750	11,033
Fund 1873 Series C	1998-08	4.125-4.5	9,044	750
Fund 1873 Series C	2000-08	5		9,044
Fund 1873 Series C	2000-08	5	3,293 442	3,293
Fund 1873 Series C	2001-14	5.375	1,050	442
Fund 1873 Series D	1996-03	4.25-5	-	1,050
Fund 1873 Series D	1999-16	5.25	29,499	14,028
Fund 1873 Series D	2000-07	5.25	28,183	28,183
Fund 1873 Series D	2001-14		646	646
Fund 1873 Series D	2001-14	5.375	3,325	3,325
Fund 1873 Series D-1	1998-07	4.125-5.125 4-4.5	44,123	44,123
Fund 1873 Series E	1993-06	4.625-4.75	11,755	11,755
Fund 1873 Series E	1994-04	5.20	4,165	4,165
Fund 1873 Series E	1997-15	5.25	3,930 522	3,930 522
Fund 1873 Series E	1997-16	5.25	5,774	5,774
Fund 1873 Series E	2000-07	5.25	272	272
Fund 1873 Series E	2000-08	5.25	12	12
Fund 1873 Series E	2001-13	5.125	7,649	7,649
Fund 1873 Series E	2002-10	5.2	14,250	14,250
Fund 1873 Series F	1994-04	5.676-5.76	3,543	3,543
Fund 1873 Series F	1997-15	5.25	241	241
Fund 1873 Series F	1998-05	6.13	200	200
Fund 1873 Series F	1998-06	4.5	9	9
Fund 1873 Series F	2000-07	5.25	346	346
Fund 1873 Series F	2000-08	5	33	33
Fund 1873 Series G	1994-05	5.20-5.25	18,921	18,921
Fund 1873 Series G	1998-06	4.5	9	9
Fund 1873 Series G	1999-14	5.25	4,375	4,375
Fund 1873 Series G	1999-14	5.25	4,926	4,926
Fund 1873 Series G	2001-14	5.375	1,203	1,203
Fund 1873 Series G	2001-13	5.125	2,395	2,395
Fund 1873 Series G	2002-07	5.2	203	203
Fund 1873 Series H	1994-09	5.80-5.875	7,125	1
Fund 1873 Series H	1999-13	5.25	597	597
Fund 1873 Series H	2000-07	5.25	400	400
Fund 1873 Series H	2000-08	5	98	98
Fund 1873 Series H	2001-14	5.375	328	328
Fund 1873 Series H	2001-13	5.125	1,330	1,330
Fund 1873 Series I	1994-06	5.76-5.94	6,223	6,223
Fund 1873 Series I	1997-15	5.25	8,586	1,221
Fund 1873 Series I	2000-07	5.25	1,327	1,327
Fund 1873 Series I	2000-08	5	5,840	5,840
Fund 1873 Series I	2002-07	5.2	2	2
Fund 1873 Series J	1999-13	5.25	991	991
Fund 1873 Series J	1999-13	5.25	700	700
Fund 1873 Series J	2001-13	5.125	368	
		•		

	ISSUE AND MATURITY DATES	INTEREST %	ISSUED	OUTSTANDING
Fund 1873 Series K	2001-13	5.125	326	326
Fund 1873 Series L	1997-15	5.25	2,790	2,790
Fund 1873 Series M-1	1998-06	4	127	127
Fund 1873 Series M-2	1998-06	4.5	55	55
Fund 1873 Series N	1999-13	5.25	3,462	3,462
Fund 1873 Series O	2000-07	5.25	519	519
Fund 1873 Series P	2000-08	5	400	400
Fund 1874 Series B	1989-03	6.888-6.961	5,881	5,621
Fund 1874 Series C	1990-07	6.742-7.282	11,225	8,850
Fund 1874 Series C	1991-11	6.56-6.727	12,494	12,494
Fund 1874 Series F	1994-04	5.375	5,125	5,125
Fund 1874 Series F	2000-02	6.45	202	202
Fund 1874 Series G	2000-08	5 .	2,000	2,000
Fund 1874 Series G	2000-09	5.5	3,000	3,000
Fund 1877 Series A	1988-08	7.513	1,200	1,200
Fund 1878 Series A	1991-09	6.983-7.026	1,000	1,000
Fund 1879 Series H	1996-03	5	418	418
Fund 1879 Series I	2000-07	5.25	316	316
Fund 1879 Series J	2000-02	6.45	209	209
Fund 1879 Series K	2000-09	4.5-5.5	500	500
Fund 1971 Series A	2000-11	5-5.75	15,000	15,000
Fund 1971 Series A	2000-07	4.375-5.25	32,350	32,350
Fund 1971 Series A	2001-14	4.1-5.375	73,800	73,800
Fund 1971 Series A-2	2001-12	4.33	20,000	20,000
Fund 1971 Series B	2001-09	4.1-5.25	21,000	21,000
Fund 1971 Series B	2002-12	3-4.5	63,198	63,198
Fund 3753 Series B	2000-04	6.45	17	. 17
Fund 3795 Series F	1990-10	7.275-7.318	13,592	13,592
Fund 3795 Series J	1993-05	4.40-4.625	12,967	12,967
Fund 3795 Series K	1994-04	6	3,500	3,500
Fund 3795 Series N	1995-03	4.60-5.00	21,907	21,907
Fund 3795 Series O	1997-14	Variable	24,235	24,235
Fund 3795 Series P	1997-14	5-5.25	35,000	35,000
Fund 3795 Series Q	1998-09	3.4-4	75,000	66,660
Fund 3795 Series R	2000-14	5.1-5.75	50,000	13,820
Fund 3795 Series S	2000-06	4.25-5.25	54,659	54,659
Fund 3795 Series T Fund 3795 Series U	2001-21	4.75-5	42,385	42,385
Fund 6024 Series G	2001-13	3.5-5.125	83,367	83,367
Fund 6024 Series G	2002-12	5.2	4,990	4,990
Elderly Housing	2000-02	6.45	3,741	2,715
Fund 3051 Series K	1000 02	7 261 7 40	10.200	
Fund 3775 Series C	1988-03 1991-11	7.361-7.40 7-7.026	10,300	10,300
Fund 3804 Series B	1991-11	7-7.026	9,455	9,455
Elimination of Water Pollution	1991-11	1.3	150	150
Fund 3080 Series M	1990-10	7.312	4.000	2.005
Fund 3080 Series R	1995-06	5.00	4,000	3,995
Fund 6864 Series A	2001-22	4.65	4,822	4,822
Fund 6864 Series B	1988-06	4.63 6.749-7.525	3,605	3,550
Fund 6864 Series D	1989-02		2,519	861
Fund 6864 Series F	1989-02	7.209-7.362 6.961-7	14,157	3,449
Fund 6864 Series J1	1991-11	6.753	5,019	5,019
Fund 6864 Series J2	1991-11	6.753	12,873	6,622
Fund 6864 Series L1	1992-12	6.034	19,690 26,145	6,385
Fund 6864 Series P	1992-12	4.60	26,145 16,500	15,318
Fund 6864 Series V1	1996-18	5.03	16,500	6,880
Fund 6864 Series V2	1996-17	5.03	5,000 3,200	4,019
Fund 6864 Series W	1996-04	5.03 5-6	3,290 15 355	1,950
Fund 6864 Series W	2000-07	3-6 4.7-4.8	15,355	15,355
Fund 6864 Series X	1996-16	5.125	35,000 25,000	35,000 4,590

	ISSUE AND MATURITY DATES	INTEREST %	iccuen	OUTSTANDING
Fund 6864 Series Y	1997-08		ISSUED	OUTSTANDING
Fund 6864 Series Z1		4.8-5.5	35,000	35,000
Fund 6864 Series Z2	1997-20	5.081	19,000	16,708
	1997-20	5.081	5,200	4,040
Fund 6864 Series AA1	1998-18	4.8-4.875	18,995	18,995
Fund 6864 Series AA2	1998-17	4.5	16,005	16,005
Fund 6864 Series AA	2001-11	4.1-5	35,000	35,000
Fund 6864 Series BB2	1999-22	4.633	18,000	17,340
Fund 6864 Series BB1	1999-22	4.633	4,875	4,630
Fund 6864 Series B-C	2001-22	4.6518	7,319	7,319
Fund 6864 Series B-D	2001-22	4.6518	3,079	3,079
Fund 6866 Series P	1993-03	4.60-4.70	3,500	3,500
Fund 6866 Series W	1996-05	5.00-6.25	9,645	9,645
Specific Highway Purposes				
Fund 3071 Series PP1	1998-12	4.5	2,550	2,550
Fund 3071 Series PP2	1998-12	5.25	2,850	2,850
Fund 3092 Series E	1997-17	4.25-5.50	10,598	8,478
Infrastructure Improvements				
Fund 3842 - 1988 Series B	1988-08	5.10-7.75	74,998	3,418
Fund 3842 - 1990 Series 1	1990-10	6.171	250,000	156,100
Fund 3842 - 1990 Series A	1990-10	6.10-8	250,000	43,985
Fund 3842 - 1991 Series B	1991-12	5-10	266,000	77,655
Fund 3842 - 1992 Series B	1992-12	3-6.15	275,000	128,740
Fund 3842 - 1993 Series C	1993-13	4.40-5	175,000	30,010
Fund 3842 - 1994 Series A	1994-14	4.75-5.65	150,000	14,035
Fund 3842 - 1994 Series B	1994-14	5.50-6.25	200,000	17,410
Fund 3842 - 1995 Series A	1995-15	5.10-5.60	125,000	16,750
Fund 3842 - 1995 Series B	1995-15	3.60-5.625	175,000	22,815
Fund 3842 - 1996 Series A	1996-16	4.125-6.00	150,000	19,460
Fund 3842 - 1996 Series B-1	1996-03	4.25-5	28,020	7,240
Fund 3842 - 1996 Series B-2	1996-16	5.375-6	121,980	59,050
Fund 3842 - 1997 Series A	1997-17	4-6	150,000	117,910
Fund 3842 - 1998 Series B-2	1998-18	4-5.5	192,955	191,497
Fund 3842 - 1998 Series B-3	1998-18	4.75	763	763
Fund 3842 - 1998 Series B-21	1998-08	5-5.25	9,015	9,015
Fund 3842 - 1999 Series A1	1999-08	4.1-4.8	38,237	26,262
Fund 3842 - 1999 Series A	1999-19	4.8-6	111,763	111,763
Fund 3842 - 2000 Series A-1	2000-14	4.375-5.25	125,000	118,420
Fund 3842 - 2000 Series A	2000-20	6	5,438	5,438
Fund 3842 - 2000 Series B	2000-20	6	94,562	94,562
Fund 3842 - 2001 Series A	2001-21	2-5.375	175,000	175,000
Fund 3842 - 2002 Series A	2002-22	3-5.375	112,000	112,000
Fund 3842 - 1992 Series A - Refunding Bonds	1992-08	2.75-6.125	125,715	24,710
Fund 3842 - 1993 Series A - Refunding Bonds	1993-10	2.65-5.40	560,750	508,365
Fund 3842 - 1993 Series B - Refunding Bonds	1993-06	3.20-4.60	254,770	135,930
Fund 3842 - 1995 Series C - Refunding Bonds	1995-05	3.60-6.25	160,630	51,360
Fund 3842 - 1996 Series C - Refunding Bonds	1996-09	4-6	79,795	79,555
Fund 3842 - 1997 Series B - Refunding Bonds	1997-07	4-5.5	65,415	55,660
Fund 3842 - 1998 Series A - Refunding Bonds	1998-14	4.25-5.5	197,500	196,695
Fund 3842 - 2001 Series B - Refunding Bonds	2001-15	3.25-5.375	533,335	533,335
Other Transportation Purposes				
Fund 3803 Series A - Ramp Construction	1988-08	7.513-7.525	344	344
Fund 3803 Series B - Ramp Construction	1998-13	4.6	155	155
General Obligation Refunding				
General Obligation Refunding (Feb. 1993)	1993-10	2.85-5.60	389,090	283,650
General Obligation Refunding (Mar. 1993)	1993-10	2.40-5.50	157,745	57,790
General Obligation Refunding (Oct. 1993)	1993-12	3.10-6	259,125	236,130
General Obligation Refunding (Mar. 1995)	1995-04	4.5-7	20,650	7,670
General Obligation Refunding (Mar. 1995)	1995-04	5.3	935	935
General Obligation Refunding (Mar. 1995)	1995-04	5.3	13,725	13,725
General Obligation Refunding (Mar. 1995)	1995-04	5.3	8,005	8,005

	ISSUE AND			
	MATURITY	INTEREST	TOOTIED	OVEROTE A NIDANIO
Coursel Obligation Refording (May 1995)	DATES	%	ISSUED	OUTSTANDING
General Obligation Refunding (Mar. 1995)	1995-05	5.3	10,820	10,820
General Obligation Refunding (Apr. 1996)	1996-02	4-6	61,260	19,610
General Obligation Refunding (Nov. 1996)	1996-03 1996-04	3.6-6 6	40,735	23,565
General Obligation Refunding (Nov. 1996) General Obligation Refunding (Sept. 1997)	1997-12	4-5.5	23,775	23,760
General Obligation Refunding (Sept. 1997) General Obligation Refunding (Feb. 1998)	1998-15	3.65-5.125	126,765 146,780	123,885 145,500
General Obligation Refunding (160, 1998)	1998-08	5.65-6.140	105,445	55,945
General Obligation Refunding (June 2001)	2001-16	4.4-5.5	504,575	504,575
General Obligation Refunding (Nov. 2001)	2001-19	3-5.125	334,245	334,245
General Obligation Refunding (Nov. 2001)	2001-08	3-5.125	98,590	98,590
General Obligation Refunding (June 2002)	2002-18	3-5.5	155,500	155,500
General Obligation Transportation Related Refunding	1991-04	5.15-9.75	47,570	8,505
PARS Refunding	1998-06	5.65-6.12	80,000	50,000
Miscellaneous	,		,	
CDA Increment Financing Amphitheater	1994-24	4-6.375	9,885	8,865
CDA Increment Financing Norwich Yankee	1994-06	4-6	1,545	760
CDA Increment Financing Oakdale	1995-15	3.75-5.55	9,900	7,870
CDA Increment Financing Lake Compounce	1997-17	3.8-5.375	18,000	15,215
CHEFA Childcare Facilities Series A	1998-28	6.75	5,375	5,375
CHEFA Childcare Facilities Series B	1998-03	9.5	420	190
CHEFA Childcare Pool Series A	1998-28	3.5-5	10,175	8,755
CHEFA Childcare Series C	1999-29	4.1-5.625	18,690	18,150
CHEFA Childcare Series D	2000-30	4.4-5.5	3,940	3,940
CHEFA Childcare Series E	2001-31	4-5	3,865	3,865
Fund 1011 Series A	2002-12	5.2	53,000	53,000
Fund 1951 Series B	1997-05	Variable	10,000	10,000
Fund 1951 Series C	2000-04	6.45	260	260
Fund 1961 Series B	2002-10	5.2	270	270
Fund 3783 Series K - Agricultural Land Preservation	1993-03	4.70	3,003	3,003
Fund 3783 Series O - Agricultural Land Preservation	2000-02	6.45	30	30
Fund 3783 Series O - Agricultural Land Preservation Fund 3783 Series P - Agricultural Land Preservation			30 4,520	30 4,520
Fund 3783 Series O - Agricultural Land Preservation Fund 3783 Series P - Agricultural Land Preservation Total from General and Transportation Funds	2000-02	6.45	30	30
Fund 3783 Series O - Agricultural Land Preservation Fund 3783 Series P - Agricultural Land Preservation Total from General and Transportation Funds Bonds Redeemable from Other Sources	2000-02	6.45	30 4,520	30 4,520
Fund 3783 Series O - Agricultural Land Preservation Fund 3783 Series P - Agricultural Land Preservation Total from General and Transportation Funds Bonds Redeemable from Other Sources University and State University	2000-02 2000-08	6.45	30 4,520 14,865,237	30 4,520 11,137,691
Fund 3783 Series O - Agricultural Land Preservation Fund 3783 Series P - Agricultural Land Preservation Total from General and Transportation Funds Bonds Redeemable from Other Sources University and State University Fund 3876 Series A	2000-02 2000-08	6.45 5	30 4,520 14,865,237 1,500	30 4,520 11,137,691
Fund 3783 Series O - Agricultural Land Preservation Fund 3783 Series P - Agricultural Land Preservation Total from General and Transportation Funds Bonds Redeemable from Other Sources University and State University Fund 3876 Series A Fund 3876 Series A	2000-02 2000-08 1993-09 1993-12	5.25-5.40 5.40-5.50	30 4,520 14,865,237 1,500 1,530	30 4,520 11,137,691 1,500 1,530
Fund 3783 Series O - Agricultural Land Preservation Fund 3783 Series P - Agricultural Land Preservation Total from General and Transportation Funds Bonds Redeemable from Other Sources University and State University Fund 3876 Series A Fund 3876 Series A Fund 3876 Series A	2000-02 2000-08 1993-09 1993-12 1997-17	5.25-5.40 5.40-5.50 4.625-6	30 4,520 14,865,237 1,500 1,530 5,725	30 4,520 11,137,691 1,500 1,530 3,225
Fund 3783 Series O - Agricultural Land Preservation Fund 3783 Series P - Agricultural Land Preservation Total from General and Transportation Funds Bonds Redeemable from Other Sources University and State University Fund 3876 Series A Fund 3876 Series A	2000-02 2000-08 1993-09 1993-12 1997-17 1993-12	5.25-5.40 5.40-5.50 4.625-6 4.30-7	30 4,520 14,865,237 1,500 1,530 5,725 5,398	30 4,520 11,137,691 1,500 1,530 3,225 2,245
Fund 3783 Series O - Agricultural Land Preservation Fund 3783 Series P - Agricultural Land Preservation Total from General and Transportation Funds Bonds Redeemable from Other Sources University and State University Fund 3876 Series A Fund 3876 Series A Fund 3876 Series A Fund 3876 Series B	2000-02 2000-08 1993-09 1993-12 1997-17	5.25-5.40 5.40-5.50 4.625-6 4.30-7 5.30-5.80	30 4,520 14,865,237 1,500 1,530 5,725 5,398 10,638	30 4,520 11,137,691 1,500 1,530 3,225 2,245 98
Fund 3783 Series O - Agricultural Land Preservation Fund 3783 Series P - Agricultural Land Preservation Total from General and Transportation Funds Bonds Redeemable from Other Sources University and State University Fund 3876 Series A Fund 3876 Series A Fund 3876 Series A Fund 3876 Series B Fund 3876 Series B	2000-02 2000-08 1993-09 1993-12 1997-17 1993-12 1995-15	5.25-5.40 5.40-5.50 4.625-6 4.30-7	30 4,520 14,865,237 1,500 1,530 5,725 5,398 10,638 2,394	1,500 1,500 1,530 3,225 2,245 98 870
Fund 3783 Series O - Agricultural Land Preservation Fund 3783 Series P - Agricultural Land Preservation Total from General and Transportation Funds Bonds Redeemable from Other Sources University and State University Fund 3876 Series A Fund 3876 Series A Fund 3876 Series A Fund 3876 Series B Fund 3876 Series B Fund 3876 Series B	2000-02 2000-08 1993-09 1993-12 1997-17 1993-12 1995-15 1997-17	5.25-5.40 5.40-5.50 4.625-6 4.30-7 5.30-5.80 5.125-5.25	30 4,520 14,865,237 1,500 1,530 5,725 5,398 10,638	30 4,520 11,137,691 1,500 1,530 3,225 2,245 98 870 315
Fund 3783 Series O - Agricultural Land Preservation Fund 3783 Series P - Agricultural Land Preservation Total from General and Transportation Funds Bonds Redeemable from Other Sources University and State University Fund 3876 Series A Fund 3876 Series A Fund 3876 Series B Fund 3876 Series C	2000-02 2000-08 1993-09 1993-12 1997-17 1993-12 1995-15 1997-17 1994-10	5.25-5.40 5.40-5.50 4.625-6 4.30-7 5.30-5.80 5.125-5.25 5.20-5.50	30 4,520 14,865,237 1,500 1,530 5,725 5,398 10,638 2,394 2,094 864	30 4,520 11,137,691 1,500 1,530 3,225 2,245 98 870 315 129
Fund 3783 Series O - Agricultural Land Preservation Fund 3783 Series P - Agricultural Land Preservation Total from General and Transportation Funds Bonds Redeemable from Other Sources University and State University Fund 3876 Series A Fund 3876 Series A Fund 3876 Series B Fund 3876 Series B Fund 3876 Series B Fund 3876 Series C Fund 3876 Series C	2000-02 2000-08 1993-09 1993-12 1997-17 1993-12 1995-15 1997-17 1994-10 1995-02	5.25-5.40 5.40-5.50 4.625-6 4.30-7 5.30-5.80 5.125-5.25 5.20-5.50 4.50-5.50	30 4,520 14,865,237 1,500 1,530 5,725 5,398 10,638 2,394 2,094	30 4,520 11,137,691 1,500 1,530 3,225 2,245 98 870 315
Fund 3783 Series O - Agricultural Land Preservation Fund 3783 Series P - Agricultural Land Preservation Total from General and Transportation Funds Bonds Redeemable from Other Sources University and State University Fund 3876 Series A Fund 3876 Series A Fund 3876 Series B Fund 3876 Series B Fund 3876 Series B Fund 3876 Series B Fund 3876 Series C Fund 3876 Series C Fund 3876 Series C	2000-02 2000-08 1993-09 1993-12 1997-17 1993-12 1995-15 1997-17 1994-10 1995-02 1995-15	5.25-5.40 5.40-5.50 4.625-6 4.30-7 5.30-5.80 5.125-5.25 5.20-5.50 4.50-5.50 4.60-6.00	30 4,520 14,865,237 1,500 1,530 5,725 5,398 10,638 2,394 2,094 864 6,445	30 4,520 11,137,691 1,500 1,530 3,225 2,245 98 870 315 129 2,376
Fund 3783 Series O - Agricultural Land Preservation Fund 3783 Series P - Agricultural Land Preservation Total from General and Transportation Funds Bonds Redeemable from Other Sources University and State University Fund 3876 Series A Fund 3876 Series A Fund 3876 Series B Fund 3876 Series B Fund 3876 Series B Fund 3876 Series B Fund 3876 Series C	2000-02 2000-08 1993-09 1993-12 1997-17 1993-12 1995-15 1997-17 1994-10 1995-02 1995-15 1997-04	5.25-5.40 5.40-5.50 4.625-6 4.30-7 5.30-5.80 5.125-5.25 5.20-5.50 4.60-6.00 4.625	30 4,520 14,865,237 1,500 1,530 5,725 5,398 10,638 2,394 2,094 864 6,445 24	30 4,520 11,137,691 1,500 1,530 3,225 2,245 98 870 315 129 2,376 24
Fund 3783 Series O - Agricultural Land Preservation Fund 3783 Series P - Agricultural Land Preservation Total from General and Transportation Funds Bonds Redeemable from Other Sources University and State University Fund 3876 Series A Fund 3876 Series A Fund 3876 Series B Fund 3876 Series B Fund 3876 Series B Fund 3876 Series C	2000-02 2000-08 1993-09 1993-12 1997-17 1993-12 1995-15 1997-17 1994-10 1995-02 1995-15 1997-04 1994-10	5.25-5.40 5.40-5.50 4.625-6 4.30-7 5.30-5.80 5.125-5.25 5.20-5.50 4.60-6.00 4.625 5.25-5.90	30 4,520 14,865,237 1,500 1,530 5,725 5,398 10,638 2,394 2,094 864 6,445 24 5,000	30 4,520 11,137,691 1,500 1,530 3,225 2,245 98 870 315 129 2,376 24 1,005
Fund 3783 Series O - Agricultural Land Preservation Fund 3783 Series P - Agricultural Land Preservation Total from General and Transportation Funds Bonds Redeemable from Other Sources University and State University Fund 3876 Series A Fund 3876 Series A Fund 3876 Series B Fund 3876 Series B Fund 3876 Series B Fund 3876 Series C Fund 3876 Series C Fund 3876 Series C Fund 3876 Series C Fund 3876 Series D Fund 3876 Series D	2000-02 2000-08 1993-09 1993-12 1997-17 1993-12 1995-15 1997-17 1994-10 1995-02 1995-15 1997-04 1994-10 1997-04	5.25-5.40 5.40-5.50 4.625-6 4.30-7 5.30-5.80 5.125-5.25 5.20-5.50 4.60-6.00 4.625 5.25-5.90 4.625	30 4,520 14,865,237 1,500 1,530 5,725 5,398 10,638 2,394 2,094 864 6,445 24 5,000 136	30 4,520 11,137,691 1,500 1,530 3,225 2,245 98 870 315 129 2,376 24 1,005 136
Fund 3783 Series O - Agricultural Land Preservation Fund 3783 Series P - Agricultural Land Preservation Total from General and Transportation Funds Bonds Redeemable from Other Sources University and State University Fund 3876 Series A Fund 3876 Series A Fund 3876 Series B Fund 3876 Series B Fund 3876 Series B Fund 3876 Series C Fund 3876 Series C Fund 3876 Series C Fund 3876 Series D Fund 3876 Series D Fund 3876 Series D Fund 3876 Series D Fund 3876 Series E	2000-02 2000-08 1993-09 1993-12 1997-17 1993-12 1995-15 1997-17 1994-10 1995-02 1995-15 1997-04 1994-10 1997-04	5.25-5.40 5.40-5.50 4.625-6 4.30-7 5.30-5.80 5.125-5.25 5.20-5.50 4.60-6.00 4.625 5.25-5.90 4.625 5.20-5.50	30 4,520 14,865,237 1,500 1,530 5,725 5,398 10,638 2,394 2,094 864 6,445 24 5,000 136 7,906	30 4,520 11,137,691 1,500 1,530 3,225 2,245 98 870 315 129 2,376 24 1,005 136 1,606
Fund 3783 Series O - Agricultural Land Preservation Fund 3783 Series P - Agricultural Land Preservation Total from General and Transportation Funds Bonds Redeemable from Other Sources University and State University Fund 3876 Series A Fund 3876 Series A Fund 3876 Series B Fund 3876 Series B Fund 3876 Series B Fund 3876 Series C Fund 3876 Series C Fund 3876 Series C Fund 3876 Series D Fund 3876 Series D Fund 3876 Series D Fund 3876 Series E Fund 3876 Series E	2000-02 2000-08 1993-09 1993-12 1997-17 1993-12 1995-15 1997-17 1994-10 1995-02 1995-15 1997-04 1994-10 1997-04 1994-10	5.25-5.40 5.40-5.50 4.625-6 4.30-7 5.30-5.80 5.125-5.25 5.20-5.50 4.60-6.00 4.625 5.25-5.90 4.625 5.20-5.50 5-7	30 4,520 14,865,237 1,500 1,530 5,725 5,398 10,638 2,394 2,094 864 6,445 24 5,000 136 7,906 849	30 4,520 11,137,691 1,500 1,530 3,225 2,245 98 870 315 129 2,376 24 1,005 136 1,606 207
Fund 3783 Series O - Agricultural Land Preservation Fund 3783 Series P - Agricultural Land Preservation Total from General and Transportation Funds Bonds Redeemable from Other Sources University and State University Fund 3876 Series A Fund 3876 Series A Fund 3876 Series B Fund 3876 Series B Fund 3876 Series B Fund 3876 Series C Fund 3876 Series C Fund 3876 Series C Fund 3876 Series D Fund 3876 Series D Fund 3876 Series E Fund 3876 Series E Fund 3876 Series F Fund 3876 Series G Student Fee Revenue Bonds Series A-1998	2000-02 2000-08 1993-09 1993-12 1997-17 1993-12 1995-15 1997-17 1994-10 1995-02 1995-15 1997-04 1994-10 1997-04 1994-10 1995-04	5.25-5.40 5.40-5.50 4.625-6 4.30-7 5.30-5.80 5.125-5.25 5.20-5.50 4.60-6.00 4.625 5.25-5.90 4.625 5.20-5.50 5-7 4.50-7	30 4,520 14,865,237 1,500 1,530 5,725 5,398 10,638 2,394 2,094 864 6,445 24 5,000 136 7,906 849 7,277	30 4,520 11,137,691 1,500 1,530 3,225 2,245 98 870 315 129 2,376 24 1,005 136 1,606 207 1,808
Fund 3783 Series O - Agricultural Land Preservation Fund 3783 Series P - Agricultural Land Preservation Total from General and Transportation Funds Bonds Redeemable from Other Sources University and State University Fund 3876 Series A Fund 3876 Series A Fund 3876 Series B Fund 3876 Series B Fund 3876 Series B Fund 3876 Series C Fund 3876 Series D Fund 3876 Series D Fund 3876 Series D Fund 3876 Series E Fund 3876 Series E Fund 3876 Series F Fund 3876 Series S Student Fee Revenue Bonds Series A-1998 Student Fee Revenue Bonds Series A-2002	2000-02 2000-08 1993-09 1993-12 1997-17 1993-12 1995-15 1997-17 1994-10 1995-02 1995-15 1997-04 1994-10 1997-04 1994-10 1995-05 1997-09 1998-27 2002-30	5.25-5.40 5.40-5.50 4.625-6 4.30-7 5.30-5.80 5.125-5.25 5.20-5.50 4.60-6.00 4.625 5.25-5.90 4.625 5.20-5.50 5-7 4.50-7 4.625-6.0 3.55-5.125 2.1-5.25	30 4,520 14,865,237 1,500 1,530 5,725 5,398 10,638 2,394 2,094 864 6,445 24 5,000 136 7,906 849 7,277 1,720 33,560 75,430	30 4,520 11,137,691 1,500 1,530 3,225 2,245 98 870 315 129 2,376 24 1,005 136 1,606 207 1,808 1,475 31,180 75,430
Fund 3783 Series O - Agricultural Land Preservation Fund 3783 Series P - Agricultural Land Preservation Total from General and Transportation Funds Bonds Redeemable from Other Sources University and State University Fund 3876 Series A Fund 3876 Series A Fund 3876 Series B Fund 3876 Series B Fund 3876 Series B Fund 3876 Series C Fund 3876 Series C Fund 3876 Series C Fund 3876 Series C Fund 3876 Series D Fund 3876 Series D Fund 3876 Series D Fund 3876 Series E Fund 3876 Series E Fund 3876 Series F Fund 3876 Series F Fund 3876 Series S Student Fee Revenue Bonds Series A-1998 Student Fee Revenue Bonds Series A-Refunding	2000-02 2000-08 1993-09 1993-12 1997-17 1993-12 1995-15 1997-17 1994-10 1995-02 1995-15 1997-04 1994-10 1997-04 1994-10 1995-05 1997-09 1998-27	5.25-5.40 5.40-5.50 4.625-6 4.30-7 5.30-5.80 5.125-5.25 5.20-5.50 4.60-6.00 4.625 5.25-5.90 4.625 5.20-5.50 5-7 4.50-7 4.625-6.0 3.55-5.125	30 4,520 14,865,237 1,500 1,530 5,725 5,398 10,638 2,394 2,094 864 6,445 24 5,000 136 7,906 849 7,277 1,720 33,560	30 4,520 11,137,691 1,500 1,530 3,225 2,245 98 870 315 129 2,376 24 1,005 136 1,606 207 1,808 1,475 31,180
Fund 3783 Series O - Agricultural Land Preservation Fund 3783 Series P - Agricultural Land Preservation Total from General and Transportation Funds Bonds Redeemable from Other Sources University and State University Fund 3876 Series A Fund 3876 Series A Fund 3876 Series B Fund 3876 Series B Fund 3876 Series B Fund 3876 Series C Fund 3876 Series C Fund 3876 Series C Fund 3876 Series C Fund 3876 Series D Fund 3876 Series D Fund 3876 Series D Fund 3876 Series E Fund 3876 Series E Fund 3876 Series S Student Fee Revenue Bonds Series A-1998 Student Fee Revenue Bonds Series A-Refunding Bradley International Airport	2000-02 2000-08 1993-09 1993-12 1997-17 1993-12 1995-15 1997-17 1994-10 1995-02 1995-04 1994-10 1997-04 1994-10 1995-04 1995-05 1997-09 1998-27 2002-30 2002-29	5.25-5.40 5.40-5.50 4.625-6 4.30-7 5.30-5.80 5.125-5.25 5.20-5.50 4.60-6.00 4.625 5.25-5.90 4.625 5.20-5.50 5-7 4.50-7 4.625-6.0 3.55-5.125 2.1-5.25 3-5.25	30 4,520 14,865,237 1,500 1,530 5,725 5,398 10,638 2,394 2,094 864 6,445 24 5,000 136 7,906 849 7,277 1,720 33,560 75,430 96,130	30 4,520 11,137,691 1,500 1,530 3,225 2,245 98 870 315 129 2,376 24 1,005 136 1,606 207 1,808 1,475 31,180 75,430 94,580
Fund 3783 Series O - Agricultural Land Preservation Fund 3783 Series P - Agricultural Land Preservation Total from General and Transportation Funds Bonds Redeemable from Other Sources University and State University Fund 3876 Series A Fund 3876 Series A Fund 3876 Series B Fund 3876 Series B Fund 3876 Series B Fund 3876 Series C Fund 3876 Series C Fund 3876 Series C Fund 3876 Series C Fund 3876 Series D Fund 3876 Series D Fund 3876 Series D Fund 3876 Series E Fund 3876 Series E Fund 3876 Series E Sudent Fee Revenue Bonds Series A-1998 Student Fee Revenue Bonds Series A-Refunding Bradley International Airport Bradley International Airport Bradley International Airport Refunding	2000-02 2000-08 1993-09 1993-12 1997-17 1993-12 1995-15 1997-17 1994-10 1995-02 1995-15 1997-04 1994-10 1997-04 1994-10 1995-05 1997-09 1998-27 2002-30 2002-29	5.25-5.40 5.40-5.50 4.625-6 4.30-7 5.30-5.80 5.125-5.25 5.20-5.50 4.60-6.00 4.625 5.25-5.90 4.625 5.20-5.50 5-7 4.50-7 4.625-6.0 3.55-5.125 2.1-5.25 3-5.25	30 4,520 14,865,237 1,500 1,530 5,725 5,398 10,638 2,394 2,094 864 6,445 24 5,000 136 7,906 849 7,277 1,720 33,560 75,430 96,130	30 4,520 11,137,691 1,500 1,530 3,225 2,245 98 870 315 129 2,376 24 1,005 136 1,606 207 1,808 1,475 31,180 75,430 94,580
Fund 3783 Series O - Agricultural Land Preservation Fund 3783 Series P - Agricultural Land Preservation Total from General and Transportation Funds Bonds Redeemable from Other Sources University and State University Fund 3876 Series A Fund 3876 Series A Fund 3876 Series B Fund 3876 Series B Fund 3876 Series B Fund 3876 Series C Fund 3876 Series C Fund 3876 Series C Fund 3876 Series C Fund 3876 Series D Fund 3876 Series D Fund 3876 Series E Fund 3876 Series E Fund 3876 Series E Sudent Fee Revenue Bonds Series A-1998 Student Fee Revenue Bonds Series A-Refunding Bradley International Airport Bradley International Airport Refunding-2001B	2000-02 2000-08 1993-09 1993-12 1997-17 1993-12 1995-15 1997-17 1994-10 1995-02 1995-15 1997-04 1994-10 1997-04 1994-10 1995-05 1997-09 1998-27 2002-30 2002-29	5.25-5.40 5.40-5.50 4.625-6 4.30-7 5.30-5.80 5.125-5.25 5.20-5.50 4.60-6.00 4.625 5.25-5.90 4.625 5.20-5.50 5-7 4.50-7 4.625-6.0 3.55-5.125 2.1-5.25 3-5.25	30 4,520 14,865,237 1,500 1,530 5,725 5,398 10,638 2,394 2,094 864 6,445 24 5,000 136 7,906 849 7,277 1,720 33,560 75,430 96,130	30 4,520 11,137,691 1,500 1,530 3,225 2,245 98 870 315 129 2,376 24 1,005 136 1,606 207 1,808 1,475 31,180 75,430 94,580 50,755 19,180
Fund 3783 Series O - Agricultural Land Preservation Fund 3783 Series P - Agricultural Land Preservation Total from General and Transportation Funds Bonds Redeemable from Other Sources University and State University Fund 3876 Series A Fund 3876 Series A Fund 3876 Series B Fund 3876 Series B Fund 3876 Series B Fund 3876 Series C Fund 3876 Series C Fund 3876 Series C Fund 3876 Series C Fund 3876 Series D Fund 3876 Series D Fund 3876 Series E Fund 3876 Series E Fund 3876 Series E Fund 3876 Series E Fund 3876 Series F Fund 3876 Series G Student Fee Revenue Bonds Series A-1998 Student Fee Revenue Bonds Series A-Refunding Bradley International Airport Bradley International Airport Refunding-2001B Special Obligation Parking Revenue Bonds A	2000-02 2000-08 1993-09 1993-12 1997-17 1993-12 1995-15 1997-17 1994-10 1995-02 1995-15 1997-04 1994-10 1997-04 1994-10 1995-05 1997-09 1998-27 2002-30 2002-29	5.25-5.40 5.40-5.50 4.625-6 4.30-7 5.30-5.80 5.125-5.25 5.20-5.50 4.60-6.00 4.625 5.25-5.90 4.625 5.20-5.50 5-7 4.50-7 4.625-6.0 3.55-5.125 2.1-5.25 3-5.25 7-7.65 3.25-4.3 6.125-6.6	30 4,520 14,865,237 1,500 1,530 5,725 5,398 10,638 2,394 2,094 864 6,445 24 5,000 136 7,906 849 7,277 1,720 33,560 75,430 96,130 94,065 19,180 47,665	30 4,520 11,137,691 1,500 1,530 3,225 2,245 98 870 315 129 2,376 24 1,005 136 1,606 207 1,808 1,475 31,180 75,430 94,580 50,755 19,180 47,665
Fund 3783 Series O - Agricultural Land Preservation Fund 3783 Series P - Agricultural Land Preservation Total from General and Transportation Funds Bonds Redeemable from Other Sources University and State University Fund 3876 Series A Fund 3876 Series A Fund 3876 Series B Fund 3876 Series B Fund 3876 Series B Fund 3876 Series C Fund 3876 Series C Fund 3876 Series C Fund 3876 Series C Fund 3876 Series D Fund 3876 Series D Fund 3876 Series E Fund 3876 Series E Fund 3876 Series E Sudent Fee Revenue Bonds Series A-1998 Student Fee Revenue Bonds Series A-Refunding Bradley International Airport Bradley International Airport Refunding-2001B	2000-02 2000-08 1993-09 1993-12 1997-17 1993-12 1995-15 1997-17 1994-10 1995-02 1995-15 1997-04 1994-10 1997-04 1994-10 1995-05 1997-09 1998-27 2002-30 2002-29	5.25-5.40 5.40-5.50 4.625-6 4.30-7 5.30-5.80 5.125-5.25 5.20-5.50 4.60-6.00 4.625 5.25-5.90 4.625 5.20-5.50 5-7 4.50-7 4.625-6.0 3.55-5.125 2.1-5.25 3-5.25	30 4,520 14,865,237 1,500 1,530 5,725 5,398 10,638 2,394 2,094 864 6,445 24 5,000 136 7,906 849 7,277 1,720 33,560 75,430 96,130	30 4,520 11,137,691 1,500 1,530 3,225 2,245 98 870 315 129 2,376 24 1,005 136 1,606 207 1,808 1,475 31,180 75,430 94,580 50,755 19,180

SCHEDULE E-2

ANDING
ANDING
80,000
•
5,550
19,375
33,800
29,625
64,305
96,730
120,420
70,385
46,125
77,995
29,615
25
58,385
95,635
1,365,444
2,503,135

- CHANGES IN BONDS AND NOTES OUTSTANDING

JULY 1, 2001 TO JUNE 30, 2002

(In Thousands)

	OUT	STANDING 7/1/01		DITIONS 2001-02	DI	ETIRED/ EFEASED 2001-02	OUTSTANDING 6/30/02
Bonds Redeemable From General and Transportat	tion					. •	•
Fund Revenues							
Capital Improvements and Other Purposes	\$	2,244,126	. \$	376,017	\$	304,753	\$ 2,315,390
School Construction		1,089,332		447,795		232,509	1,304,618
Municipal and Other Grants and Loans		1,699,501		421,919		378,476	1,742,944
Elderly Housing		19,905		· -		-	19,905
Elimination of Water Pollution		280,790		35,000		26,714	289,076
Specific Highway Purposes		14,408		-		530	13,878
Infrastructure Improvement		3,061,533		820,335		736,960	3,144,908
Other Transportation		613		-		114	499
General Obligation Refunding		1,844,165		588,335		270,095	2,162,405
Miscellaneous		99,038		53,270		8,240	144,068
Total From General and Transportation Funds		10,353,411		2,742,671		1,958,391	11,137,691
		- · · · · · · · · · · · · · · · · · · ·	-	•	_		
Bonds Redeemable From Other Sources							
University and State University		153,085		171,560		104,906	219,739
Bradley International Airport		321,595		-		3,860	317,735
Rental Housing		80,000		-		-	80,000
Clean Water Fund		624,965		-		31,040	593,925
Regional Market		85		-		60	25
Second Injury Fund		204,850		-		50,830	154,020
Total From Other Sources		1,384,580		171,560		190,696	1,365,444
Total Bonds Outstanding	\$	11,737,991	\$	2,914,231	\$	2,149,087	\$ 12,503,135

During the fiscal year, four bond refundings took place with the bond proceeds along with any additional funds being placed in an irrevocable trust for investments in U.S. Government Securities and eventual payment of the following bonds which are now considered defeased.

Refunding Date		efunding 1ds Issued	D	efeased Bonds	
September 2001	· \$	533,335	\$	543,375	- with various due dates from September 1, 2003 through 2016
November 2001	•	432,835		437,230	- with various due dates from March 15, 2003 through 2019
February 2002		96,130		89,570	- with various due dates from November 15, 2003 through 2029
June 2002		155,500		158,720	- with various due dates from November 15, 2002 through 2018
Totals	<u>\$</u>	1,217,800	<u>\$</u>	1,228,895	

BONDS OUTSTANDING BY YEARS OF MATURITY AS OF JUNE 30, 2002 (In Thousands)

FISCAL	AND TRAN	FROM GENERAL SPORTATION REDEEMABLE FROM LEVENUE OTHER SOURCES TOTALS			TOTAL BONDED		
YEAR .	PRINCIPAL	INTEREST	PRINCIPAL	INTEREST	PRINCIPAL	INTEREST	DEBT SERVICE
2002-03	\$ 824,603	\$ 587,619	\$ 132,620	\$ 67,648	\$ 957,223	\$ 655,267	\$ 1,612,490
2003-04	836,551	563,435	63,875	62,699	900,426	626,134	1,526,560
2004-05	863,502	536,997	73,660	59,270	937,162	596,267	1,533,429
2005-06	828,930	499,650	64,270	55,711	893,200	555,361	1,448,561
2006-07	807,416	-	66,518	52,283	873,934	525,058	1,398,992
2007-08	802,619	439,727	72,850	48,762	875,469	488,489	1,363,958
2008-09	797,213	435,850	74,455	45,005	871,668	480,855	1,352,523
2009-10	768,513	388,989	75,456	41,176	843;969	430,165	1,274,134
2010-11	705,089	290,262	68,830	37,248	773,919	327,510	1,101,429
2011-12	611,546	235,016	64,175 ⁻	33,702	675,721	268,718	944,439
2012-13	561,203	183,910	61,600	30,437	622,803	214,347	837,150
2013-14	481,490	141,687	45,565	27,533	527,055	169,220	696,275
2014-15	448,701	108,679	40,705	25,291	489,406	133,970	623,376
2015-16	388,965	85,847	42,185	23,115	431,150	108,962	540,112
2016-17	366,695	66,385	40,355	20,960	407,050	87,345	494,395
2017-18	308,746	49,261	39,605	18,853	348,351	68,114	416,465
2018-19	270,776	33,838	36,255	16,823	307,031	50,661	357,692
2019-20	215,771	20,764	37,005	14,913	252,776	35,677	288,453
2020-21	131,056	10,514	32,470	12,942	163,526	23,456	186,982
2021-22	. 89,879	4,574	33,825	11,210	123,704	15,784	139,488
2022-23	12,417	1,219	33,180	9,465	45,597	10,684	56,281
2023-24	2,490	831	21,270	8,035	23,760	8,866	32,626
2024-25	2,575	684	22,435	6,874	25,010	7,558	32,568
2025-26	2,010	553	18,995	5,803	21,005	6,356	27,361
2026-27	2,130	437	19,980	4,828	22,110	5,265	27,375
2027-28	2,245	314	21,000	3,802	23,245	4,116	27,361
2028-29	2,365	185	19,945	2,775	22,310	2,960	25,270
2029-30	1,465	78	20,980	1,746	22,445	1,824	24,269
2030-31	490	. 25	10,415	829	10,905	854	11,759
2031-32	240	6	10,965	281	11,205	287	11,492
Totals	\$ 11,137,691	\$ 5,160,111	\$ 1,365,444	\$ 750,019	\$ 12,503,135	\$ 5,910,130	\$ 18,413,265

BOND COMMISSION ALLOCATIONS AVAILABLE JUNE 30, 2002

(In Thousands)

			ALLOCATED		
FUND NO.		AUTHORIZED BY BOND ACTS	BONDS ISSUED	BONDS UNISSUED	UNALLOCATED BALANCE
1302	Student Loan Foundation	\$ 5,000	\$ -	\$ 5,000	\$
1501	Economic Development	141,430	109,430	23,000	9,000
1502	Economic Assistance	616,800	484,089	67,244	65,467
1504	Economic Stabilization	128,000	86,463	8,537	33,000
1800	Housing Assistance	475,978	429,621	16,185	30,172
1843	Child Care Facilities	7,775	5,184	5	2,586
1870	Local Capital Improvement	440,000	365,000	<u>.</u>	75,000
1872	Capital Equipment Purchase	228,940	201,583	27,357	.5,000
1873	Grants to Local Governments and Others	1,097,989	777,824	180,734	139,431
1874	Economic Development and Other Grants	104,193	101,194	2,999	135,431
1879	Housing for Homeless Persons with AlDS	8,100	5,926	1,585	589
1951	Bond Exemption Acquisition Fund	35,500	33,260	2,240	- 307
1961	Special Contaminated Property Remediation		33,200	2,210	
1701	and Insurance Fund	5,000	520	1,480	3,000
1971	Hartford Downtown Redevelopment	500,000	225,348	179,782	94,870
3001	Capital Improvements and Other Purposes	348,757	132,729	69,257	146,771
3011	Capital Improvements and Other Purposes	559,371	152,725	296,735	262,636
3080	Elimination of Water Pollution	398,000	397,966	34	202,030
3084	Specific Highway Purposes	76,950	74,500	2,450	
3086	Capital Improvements and Other Purposes	226,963	226,609	354	_
3089	School Construction	2,912,070	2,819,894	48,876	43,300
3092	Specific Highway Purposes	142,050	140,598	1,452	43,300
3094	Capital Improvements and Other Purposes	53,621	52,929	692	-
3731	Capital Improvements and Other Purposes	42,899	41,000	1,899	
3741	Capital Improvements and Other Purposes	144,627	144,485	142	
3746	Transportation Facilities	10,098	10,095	3	
3771	Capital Improvements and Other Purposes	80,530	80,124	406	
3781	Capital Improvements and Other Purposes	90,246	85,747	4,499	
3783	Agricultural Land Preservation	85,750	78,499	4,306	2,945
3791	Capital Improvements and Other Purposes	40,803	39,678	1,125	2,743
3795	Community Conservation and Development		500,852	196,601	114,243
3801	Capital Improvements and Other Purposes	72,606	72,070	536	111,213
3803	Ramp Construction	500	499	1	
3811	Capital Improvements and Other Purposes	77,338	75,100	2,238	
3831	Capital Improvements and Other Purposes	88,295	86,802	1,493	_
3835	Housing Development Corporations	11,000	10,965	35	_
3836	Transportation Improvements	1,500	1,339	161	_
3841	Capital Improvements and Other Purposes	117,260	114,614	2,646	_
3842	Infrastructure Improvements	5,158,314	4,781,651	376,663	_
3851	Capital Improvements and Other Purposes	116,687	113,336	3,351	_
3852	University and State University Facilities	1,731	1,623	108	<u> </u>
3861	Capital Improvements and Other Purposes	119,860	110,699	9,161	_
3862	University and State University Facilities	4,147	4,131	16	-
3871	Capital Improvements and Other Purposes	521,848			•
3876	University and State University Facilities	105,213	506,869 104 192	14,979 171	950
3891	Capital Improvements and Other Purposes	417,558	104,192 410,074	4,225	850 3.250
3901	Capital Improvements and Other Purposes	534,337	528,221	5,673	3,259
3911	Capital Improvements and Other Purposes	148,920	141,037	4,580	443
3711	Capital improvements and Other I diposes	140,720	141,037	4,200	3,303

SCHEDULE E-5

224		*	ALLC	CATED	· i •
FUÑD NO.		AUTHORIZED BY BOND ACTS	BONDS ISSUED	BONDS UNISSUED	UNALLOCATED BALANCE
3921	Capital Improvements and Other Purposes	322,136	320,383	53	1,700
3931	Capital Improvements and Other Purposes	630,441	614,441	13,153	2,847
3951	Capital Improvements and Other Purposes	210,233	179,507	25,690	5,036
3961	Capital Improvements and Other Purposes	229,700	195,344	18,878	15,478
3971	Capital Improvements and Other Purposes	202,273	157,160	28,752	16,361
3981	Capital Improvements and Other Purposes	218,617	188,591	12,333	17,693
3991	Capital Improvements and Other Purposes	326,720	174,138	74,610	77,972
6024	Connecticut Innovations	114,801	93,730	21,071	
6864	Clean Water/Long Island Sound - G.O.	757,830	558,757	104,916	94,157
6865	Clean Water/Drinking Water - Revenue	1,080,400	745,000	187,847	147,553
7202	Industrial Building Mortgage Insurance	26,000	5,550	19,450	1,000
	Totals	\$ 21,435,401	\$17,946,970	\$ 2,077,769	\$ 1,410,662

INTERNAL SERVICE FUNDS

Statements:

EXHIBIT F

Balance Sheet

SCHEDULE F-1

Statement of Cash Receipts and Disbursements

Comments:

Internal service funds account for the financing of goods or services provided by one department or agency to other departments or agencies of the State, or to other governmental units, on a cost-reimbursement basis.

INTERNAL SERVICE FUNDS BALANCE SHEET JUNE 30, 2002

	4003	4007
•	CORRECTION INDUSTRIES	TECHNICAL SERVICES
Assets		
Cash and Short Term Investments	\$ 8,067,824	\$ 1,541,688
Due From Other Funds	25,157	-
Total Assets	\$ 8,092,981	\$ 1,541,688
Liabilities, Reserves, Capital and Fund Balances		
Appropriations Continued	\$ 3,884,577	\$ 11,677,025
Capital	5,230,000	1,100,000
Fund Balances	(1,021,596)	(11,235,337)
Total Liabilities, Reserves, Capital and Fund Balan	\$ 8,092,981	\$ 1,541,688

INTERNAL SERVICE FUNDS STATEMENT OF CASH RECEIPTS AND DISBURSEMENTS FISCAL YEAR ENDED JUNE 30, 2002

4003	4007	
CORRECTION INDUSTRIES	TECHNICAL SERVICES	
\$ 5,724,431	\$ 2,391,942	
21,338,932	45,489,674	
47,785		
27,111,148	47,881,616	
19,043,324	46,339,928	
\$ 8,067,824	\$ 1,541,688	
	CORRECTION INDUSTRIES \$ 5,724,431 21,338,932 47,785 27,111,148	

EXHIBIT F

4015	4831	
	CAPITAL	
	EQUIPMENT	
GENERAL	DATA	
SERVICES	PROCESSING	TOTAL
\$ (41,430,034)	\$ 2,605,487	\$(29,215,035)
·	·	25,157
<u>\$ (41,430,034)</u>	\$ 2,605,487	\$ (29,189,878)
\$ 25,278,004	\$ 961,632	\$ 41,801,238
-	-	6,330,000
(66,708,038)	1,643,855	(77,321,116)
\$ (41,430,034)	\$ 2,605,487	\$ (29,189,878)

SCHEDULE F-1

4015 GENERAL SERVICES	4831 CAPITAL EQUIPMENT DATA PROCESSING	TOTAL
\$ (26,422,677)	\$ 7,271,803	\$ (11,034,501)
31,801,175	2,153,062	100,782,843
5,378,498	9,424,865	89,796,127
46,808,532	6,819,378	119,011,162
\$ (41,430,034)	\$ 2,605,487	\$ (29,215,035)

ENTERPRISE FUNDS

Statements:

EXHIBIT G

Balance Sheet

SCHEDULE G-1

Statement of Cash Receipts and Disbursements

Comments:

Enterprise funds account for operations that are financed and operated in a manner similar to private business enterprises where the intent of the State is that the costs of providing goods or services to the general public on a continuing basis be financed or recovered primarily through user charges.

ENTERPRISE FUNDS BALANCE SHEET JUNE 30, 2002

ASSETS

FUND NO.	CASH AND SHORT TERM INVESTMENTS	ACCOUNTS AND LOANS RECEIVABLE	LONG TERM INVESTMENTS	DUE FROM OTHER FUNDS
6001 Teacher Incentive Loans	\$ 61,099	\$ 2,640	\$ -	\$ -
6005 Health Center Hospital	(6,137,178)	19,849,000	287,023	-
6018 Vocational Education Extension	975,495		-	-
6024 Connecticut Innovations Incorporated	(11,046,198)	201,612	-	-
6031 - Auto Emissions Inspection	10,559,885	-	-	-
6033 Academic Scholarship Loans	424,385	195,928	•	<u>-</u>
6037 Substance Abuse Revolving Loans	105,804	•	-	-
6299 Bradley International Parking Operations		-	-	-
6300 Bradley International Airport Operations	12,809,587	-	•	51,786
6301 Local Bridge Revolving - Bond Financed	21,281,401	836,382	-	-
6303 Local Bridge Revolving - Revenue Financed	23,631,224	-	-	
6310 Bradley International General Revenue Bonds	•	-	•	-
6851 Community Residential Facility Loans	1,498,611	9,524,136	-	-
Various Clean Water	27,368,815	638,313,422	-	•
Various Drinking Water	(51,367)	26,754,674		. <u> </u>
Totals	\$ 81,481,563	\$ 695,677,794	\$ 287,023	\$ 51,786

ENTERPRISE FUNDS STATEMENT OF CASH RECEIPTS AND DISBURSEMENTS FISCAL YEAR ENDED JUNE 30, 2002

RECEIPTS AND

FUND NO.		CASH AND SHORT TERM INVESTMENTS JULY 1, 2001	SALE OF LONG TERM INVESTMENTS	SALE OF BONDS	OTHER RECEIPTS
6001	Teacher Incentive Loans	\$ 61,099	. \$ -	\$ -	\$ -
6005	Health Center Hospital	(6,987,156)	69,364	-	146,224,756
6018	Vocational Education Extension	664,809	•	-	2,649,272
6024	Connecticut Innovations Incorporated	(10,251,727)	-	4,990,000	4,845,000
6031	Auto Emissions Inspection	9,015,662	•	-	28,778,513
6033	Academic Scholarship Loans	488,638	-	, -	52,469
6037	Substance Abuse Revolving Loans	105,804	-	•	-
6300	Bradley International Airport Operations	11,086,606	-	-	30,157,775
6301	Local Bridge Revolving - Bond Financed	24,982,863	•	-	673,923
6303	Local Bridge Revolving - Revenue Financed	23,029,456	-	-	601,768
6851	Community Residential Facility Loans	835,799	-	-	831,153
Various	Clean Water	13,855,876	•	35,000,110	21,342,533
Various	Drinking Water	(10)	-		4,593,381
• • •	Totals	\$ 66,887,719	\$ 69,364	\$ 39,990,110	\$ 240,750,543

LIABILITIES, RESERVES, CAPITAL AND FUND BALANCES

	CASH AND INVESTMENTS WITH THE TRUSTEE	TOTAL ASSETS	RESERVE FOR RECEIVABLES	APPROPRIATIONS CONTINUED	CAPITAL	FUND BALANCES	TOTAL LIABILITIES, RESERVES, CAPITAL AND FUND BALANCES
	\$ -	\$ 63,739	\$ 2,640	\$ -	\$ -	\$ 61,099	\$ 63,739
	· · · · -	13,998,845	19,849,000	4,476,201	500,000	(10,826,356)	13,998,845
	-	975,495	•	546,733	350,000	78,762	975,495
	-	(10,844,586)	201,612	1,676,913	.	(12,723,111)	(10,844,586)
	-	10,559,885	•	1,601,686	-	8,958,199	10,559,885
	-	620,313	195,928	13,252	-	411,133	620,313
	, -	105,804	-	28,000	, ,	77,804	105,804
	10,549,320	10,549,320	-	•	• .	10,549,320	10,549,320
	44,218,629	57,080,002		7,775,865	-	49,304,137	57,080,002
	±	22,117,783	. 836,382	21,128,002	•	· 153,399	22,117,783
	-	23,631,224	•	23,476,043	•	155,181	23,631,224
	151,595,876	151,595,876	-	-	· , -	151,595,876	151,595,876
	-	11,022,747	9,524,136	710,505	· -	788,106	11,022,747
;	458,160,463	1,123,842,700	638,313,422	341,121,589	-	144,407,689	1,123,842,700
	41,242,647	67,945,954	26,754,674	33,248,745		7,942,535	67,945,954
	\$ 705,766,935	\$ 1,483,265,101	\$ 695,677,794	\$ 435,803,534	\$ 850,000	\$ 350,933,773	\$ 1,483,265,101
				. ,			

SCHEDILE G-1

TRANSFERS

DISBURSEMENTS

INTERFUND TRANSFERS	TRANSFERS FROM TRUSTEE	TOTALS	CURRENT EXPENSES FIXED CHARGES AND CAPITAL OUTLAY	TRANSFERS TO TRUSTEE	CASH AND SHORT TERM INVESTMENTS DISBURSEMENTS JUNE 30, 2002
\$ -	\$ -	\$ 61,099	\$ -	\$ -	\$ 18.5 19.5 61,099
· · · · · · · · · ·	-	139,306,964	145,444,142	-	145,444,142 (6,137,178)
• • • • • • •	-	3,314,081	2,338,586	-	2,338,586 975,495
		(416,727)	10,629,471	·	10,629,471 . (11,046,198)
6,500,000	-	44,294,175	33,734,290	-	33,734,290 10,559,885
(115,000)	. •	426,107	1,722	-	1,722 424,385
-	-	105,804		-,	- 105,804
113,376	-	41,357,757	28,548,170	; <i>s</i> .	.28,548,170
•	-	25,656,786	4,375,385	e 1	4,375,385 21,281,401
5.0 <u>-</u>		23,631,224		to in the 🕶	- 23,631,224
ter te	-	1,666,952	168,341	11 - 12 - 12 - 12 - 12 - 12 - 12 - 12 -	168,341 · 1,498,611
71 / 13 · - 2 ·	52,134,768	122,333,287	80,592,081	14,372,391	94,964,472 27,368,815
<u> </u>	7,886,669	12,480,040	8,510,928	4,020,479	12,531,407 (51,367)
\$ 6,498,376	\$ 60,021,437	\$ 414,217,549	\$ 314,343,116	\$ 18,392,870	\$ 332,735,986 \$ 81,481,563

FIDUCIARY FUNDS

Statements:

EXHIBIT H

Balance Sheet

SCHEDULE H-1

Statement of Cash Receipts and Disbursements

Comments:

Fiduciary funds account for assets held by the State as an agent for individuals or government units. In the future these assets will be transferred to other State funds or to sources outside the State.

FIDUCIARY FUNDS BALANCE SHEET JUNE 30, 2002

ASSETS

FUND NO.		CASH AND SHORT TERM INVESTMENTS	LOANS RECEIVABLE AND DUE FROM OTHER FUNDS	DEPOSITS IN U.S. TREASURY	LONG TERM INVESTMENTS
7002	Fines Awaiting Distribution	\$ 165,455	\$	\$ · -	\$ -
7009	Social Services Support	2,570,668	- '	-	-
7013	Funds Awaiting Distribution	27,083,125	-	-	-
7016	Betting Taxes	284,508	-	•	-
7043	Superior Court Condemnation Awards	14,796,122	-	••	-
7046	Alternate Retirement	1,762,551	•	•	-
7047	Municipal Employees Retirement Fund A	10,134	-		
7048	Municipal Employees Retirement Fund B	58,249,509	•	- .	753,892,192
7049 ~	Policemen and Firemen Survivors' Benefit	4,911,268	-	-,	12,465,405
7050	Probate Retirement	2,982,245	•	-	37,597,017
7051	Anthem Demutualization Fund	127,255,540	•	· · · · · ·	•
7201	Health Club Guaranty	348,132	-	-	-
7202	Industrial Building Mortgage Insurance	-	789,143		
7203	Real Estate Guaranty	341,527	-		-
7205	Unemployment Compensation Fund	(196,279)	-	675,562,132	,.
	John Dempsey Hospital Malpractice Trust	9,802,331	•	· -	•
	Home Improvement Guaranty	171,605		· 1 -	•
7210	Brokered Transactions Guaranty Fund	500,000	-	-	•
	Itinerant Vendor Guaranty Fund	46,650	-	-	-
7212	New Home Construction Guaranty Fund	2,120,410	10,329	. •	•
	Tobacco Health Trust Fund	20,157,788	78,247		34,374,062
722 I	Biomedical Research Trust Fund	4,011,596	19,777	-	•
7303	Endowed Chair Investment	5,359,903		-	•
	Connecticut Arts Endowment	1,994,003	•	: • ·	. 12,472,429
7305	Soldiers', Sailors' and Marines' Trust	587,390	-	•	50,194,421
	Various Treasurer's Trust Funds	269,553	1,327	-	•
	State Employees' Retirement	144,268,375	-		4,680,264,723
	State's Attorneys' Retirement	50,476	-	-	255,058
	General Assembly Retirement	33,324	-		•
	Judges and Compensation Comm. Retirement	8,214,915	.=	•	81,565,369
	Public Defenders' Retirement	39,902	•	•	-
7 8 07 ·	Teachers' Retirement System	224,916,579	-	· • ·	6,624,737,061
. ,	Totals	\$ 663,109,305	\$ 898,823	\$ 675,562,132	\$ 12,287,817,737

LIABILITIES, RESERVES, AND FUND BALANCES

RESOURCES TO BE PROVIDED IN TOTAL FUTURE YEARS ASSETS	RESERVE FOR RECEIVABLES AND BENEFIT PAYMENTS		RESERVE FOR ACTUARIAL DEFICIENCY	FUND BALANCES	TOTAL LIABILITIES, RESERVES, AND FUND BALANCES
\$ - \$ 165,	455 \$ -	\$	-	\$ 165,455	\$ 165,455
- 2,570,	.668 -	•	-	2,570,668	2,570,668
- 27,083,	.125 -		•	27,083,125	27,083,125
- 284,	508 -	-	•	284,508	284,508
- 14,796,	.122	. •	•	14,796,122	14,796,122
- 1,762,	551 -	•	•	1,762,551	1,762,551
- 10,		. •	. •	10,134	10,134
- 812,141,	701 -	•	-	812,141,701	812,141,701
- 17,376,	.673	•		17,376,673	17,376,673
- 40,579,	262 -		· -	40,579,262	40,579,262
- 127,255,	540 -	-	-	127,255,540	127,255,540
- 348		• •	•	348,132	348,132
- 789,	789,143	-	•		789,143
- 341,	527 -	-	•	341,527	341,527
	853 675,562,132	•	•	(196,279)	675,365,853
- 9,802,	.331 -	-	•	9,802,331	9,802,331
- 171,	,605 -	· -	•	171,605	171,605
- 500	,000 -		••	500,000	500,000
- 46	,650 -	-	-	46,650	46,650
- 2,130		-	-	2,130,739	2,130,739
- 54,610	.097	•	-	54,610,097	
- 4,031			-	4,031,373	4,031,373
- 5,359		•	•	5,359,903	
- 14,466		•	-	14,466,432	14,466,432
- 50,781		-	-	50,781,811	50,781,811
	,880 -	. •		270,880	270,880
4,466,512,623 9,291,045	,721 -	431,070,833	4,466,512,623	4,393,462,265	9,291,045,721
- 305		230,905	•	74,629	305,534
- 33	.324 -	-	· •	33,324	33,324
60,703,475 150,483		9,172,680	60,703,475	80,607,604	150,483,759
	,902 -	•	•	39,902	39,902
2,191,628,116 9,041,281		3,381,000,000	2,191,628,116	3,468,653,640	9,041,281,756
\$ 6,718,844,214 \$ 20,346,232	\$676,351,275	\$3,821,474,418	\$ 6,718,844,214	\$ 9,129,562,304	\$ 20,346,232,211

FIDUCIARY FUNDS STATEMENTS OF CASH RECEIPTS AND DISBURSEMENTS FISCAL YEAR ENDED JUNE 30, 2002

RECEIPTS AND TRANSFERS

FUND NO.		CASH AND SHORT TERM INVESTMENTS JULY 1, 2001	TAXES	OTHER RECEIPTS	SALE OF LONG TERM INVESTMENTS	WITHDRAWALS FROM U. S. TREASURY
7002	Fines Awaiting Distribution	\$ 7,500,908	- \$ -	\$ 81,595,830	\$ -	\$ -
7009	Social Services Support	387,860	. -	28,958,557	•	-
7013	Funds Awaiting Distribution	16,759,929	•	88,094,879	•	-
7016	Betting Taxes	314,810	-	10,817,078	•	-
7032	Fringe Benefit Recovery	•	-	2,715,822		-
7043	Superior Court Condemnation Awards	9,566,291	-	13,910,231	-	-
7045	Air Travel	. •	-	826,756		•
7046	Alternate Retirement	2,350,958	-	54,609,635	•	-
7047	Municipal Employees Retirement Fund A	11,300		284		-
	Municipal Employees Retirement Fund B	41,994,482	-	71,731,153	3,555,002	-
	Police and Firemen Survivors' Benefit	4,632,554	•	833,039	22,167	-
7050	Probate Retirement	2,554,877	-	2,487,193	343,482	-
7051	Anthem Demutualization Fund	-	•	127,255,540	-	
7201	Health Club Guaranty	341,071	-	44,390	•	•
7203	Real Estate Guaranty	194,509	-	147,018	-	
7205	Unemployment Compensation Fund	345,945	415,528,411	221,456,481	-	724,202,431
7207	John Dempsey Hospital Malpractice Trust	9,389,024	-	1,913,307	•	•
7209	Home Improvement Guaranty	629,352	-	1,194,325	. • •	-
7210	Brokered Transactions Guaranty Fund	499,960	-	40	- ·	•
	Itinerant Vendor Guaranty Fund	44,850	-	1,800	· .	-
7212	New Home Construction Guaranty Fund	872,671	-	1,265,679		-
7220	Tobacco Health Trust Fund	40,668,024		1,687,223	•	•
7221	Biomedical Research Trust Fund		-	11,596	•	
7303	Endowed Chair Investment	4,876,534	-	598,146	•	•
7304	Connecticut Arts Endowment	1,090,549	-	1,789,631		-
7305	Soldiers', Sailors' and Marines' Trust	60,025	-	3,148,037	•	÷
7306	Various Treasurer's Trust Funds	261,177	-	6,532	•	-
7801	State Employees' Retirement	87,179,163	•	738,096,522	44,153,924	
7803	State's Attorneys' Retirement	97,138	•	48,448	47	-
7804	General Assembly Retirement	36,190	•	917	•	
7805	Judges and Compensation Comm. Retirement	5,785,135	-	15,767,478	354,352	
7806	Public Defenders' Retirement	32,411	_	9,491		•
	Teachers' Retirement System	246,704,573		818,989,905	62,654,145	-
	Totals	\$ 485,182,270	\$415,528,411	\$2,290,012,963	\$ 111,083,119	\$ 724,202,431

DISBURSEMENTS

INTERFUND TRANSFERS	TOTALS	DISTRIBUTIONS	PURCHASE OF LONG TERM INVESTMENTS	TRANSFER TO TRUST FUND AND DEPOSITS IN U. S. TREASURY	TOTAL DISBURSEMENTS	CASH AND SHORT TERM INVESTMENTS JUNE 30, 2002
\$ -	\$ 89,096,738	\$ 88,931,283	s -	\$ -	\$ 88,931,283	\$ 165,455
-	29,346,417	26,775,749	-	•	26,775,749	2,570,668
12,059	104,866,867	77,783,742		-	77,783,742	27,083,125
-	11,131,888	10,847,380	-	-	10,847,380	284,508
-	2,715,822	2,715,822	•	-	2,715,822	-
-	23,476,522	8,680,400	•	-	8,680,400	14,796,122
-	826,756	826,756	•	•	826,756	-
-	56,960,593	55,198,042	-	-	55,198,042	1,762,551
-	11,584	1,450	-	-	1,450	10,134
-	117,280,637	57,262,439	1,768,689	-	59,031,128	58,249,509
-	5,487,760	564,450	12,042	-	576,492	4,911,268
1,137,272	6,522,824	3,295,074	245,505	-	3,540,579	2,982,245
-	127,255,540		•	-	-	127,255,540
-	385,461	37,329	•	-	37,329	348,132
•	341,527	-	-	-	. .	341,527
(1,578,595)	1,359,954,673	730,711,564	•	629,439,388	1,360,150,952	(196,279)
-	11,302,331	•	<u>-</u>	1,500,000	1,500,000	9,802,331
-	1,823,677	1,652,072	•	-	1,652,072	171,605
-	500,000	-	-	-	- .	500,000
-	46,650	-	•	-	•	46,650
19,120	2,157,470	37,060	-	-	37,060	2,120,410
12,176,603	54,531,850	-	34,374,062	-	34,374,062	20,157,788
4,000,000	4,011,596	-	-	-	-	4,011,596
-	5,474,680	114,777	•		114,777	5,359,903
-	2,880,180	886,177	-	-	886,177	1,994,003
(2,620,672)	587,390	-	•	-	• •	587,390
2,980	270,689	1,136	•	-	1,136	269,553
-	869,429,609	651,713,586	73,447,648	-	725,161,234	144,268,375
-	145,633	95,000	157	•	95,157	50,476
-	37,107	3,783	-	-	3,783	33,324
-	21,906,965	13,520,411	171,639	-	13,692,050	8,214,915
-	41,902	2,000	-	•	2,000	39,902
*	1,128,348,623	799,077,724	104,354,320	·	903,432,044	224,916,579
\$ 13,148,767	\$4,039,157,961	\$2,530,735,206	\$ 214,374,062	\$ 630,939,388	\$3,376,048,656	\$ 663,109,305

-·

SUNDRY

Statements:

All Funds – Expenditures Classified by Current Expenses, Fixed Charges and Capital Outlay SCHEDULE I

Inventories Classified by Object SCHEDULE J

Valuation of Property SCHEDULE K

ALL FUNDS - EXPENDITURES CLASSIFIED BY CURRENT **EXPENSES, FIXED CHARGES, AND CAPITAL OUTLAY** FISCAL YEAR ENDED JUNE 30, 2002 (In Thousands)

·	OTHER				
·	PERSONAL		FIXED	CAPITAL	
CENED A DYNE	SERVICES	EXPENSES	CHARGES	OUTLAY	TOTALS
GENERAL FUND	•				
Legislative					
Legislative Management	\$ 31,975	•	\$ -	\$ 2,282	\$ 48,621
Auditors of Public Accounts	7,150	464	-	94	7,708
Commission on the Status of Women	445	102	•	2	549
Commission on Children	444	127	-	-	571
Commission on Latino and Puerto Rican Affairs	279	. 82	-	5	366
African-American Affairs Commission	199	80			279
Total Legislative	40,492	15,219	-	2,383	58,094
General Government					
Governor's Office	2,056	521	-	_	2,577
Secretary of the State	2,406	654	-	-	3,060
Lieutenant Governor's Office	229	45	-		274
Elections Enforcement Commission	708	80	•	1	789
Ethics Commission	646	349	_	-	995
Freedom of Information Commission	1,153	108	_	1	1,262
Judicial Selection Commission	72	22	-	•	94
State Properties Review Board	344	174	-	1	519
State Treasurer	2,870	331	-	ī	3,202
State Comptroller	15,303	3,253	20	6	18,582
Department of Revenue Services	48,621	9,946	-	6	58,573
Division of Special Revenue	6,708	1,791	-	1	8,500
State Insurance and Risk Management Board	209	8,021	_	-	8,230
Gaming Policy Board	-	3	-		3
Office of Policy and Management	13,567	44,716	160,263	7,533	226,079
Department of Veterans Affairs	21,750	6,108	-		27,858
Office of Workforce Competitiveness	523	6,250	-	-	6,773
Department of Administrative Services	17,628	9,558	-	1	27,187
Department of Information Technology	2,556	15,197		1,572	19,325
Department of Public Works	15,594	30,871	-	1,161	47,626
Attorney General	24,866	1,673	-	1	26,540
Office of the Claims Commissioner	224	179	-	-	403
Division of Criminal Justice	34,908	3,506	-	624	39,038
Criminal Justice Commission		1	-		1
Total General Government	212,941	143,357	160,283	10,909	527,490
Regulation and Protection					
Department of Public Safety	99,830	27,962	-	1,775	129,567
Police Officer Standards & Training Council	1,598	893	_	251	2,742
Board of Firearms Permit Examiners	61	38		1	100
Department of Motor Vehicles	•	-	-	141	141
Military Department	4,718	2,278	-	1	6,997
Commission on Fire Prevention and Control	1,472	695	274	1	2,442
Department of Consumer Protection	9,737	1,101	-	1	10,839
Department of Labor	16,303	43,062	•	57	59,422
Office of Victim Advocate	191	33	-	3	227
Commission on Human Rights and Opportunities	6,243	664	-	_	6,907
Protection and Advocacy for Persons with Disabilities	2,179	398		2	2,579
Office of the Child Advocate	495	53	_	. 1	549
Total Regulation and Protection	142,827	77,177	274	2,234	222,512
Conservation and Development					
Department of Agriculture	3,806	960	141		4.000
Connecticut Agricultural Experiment Station	5,296	701	161	1	4,928
Department of Environmental Protection	33,762		-	89	6,086
Council on Environmental Quality	125	8,209	58	555	42,584
Connecticut Historical Commission	992	100	-	-	131
Department of Economic & Community Development		109	11 001	· 1	1,102
Total Conservation and Development	7,271	5,265	11,091	4	23,631
Total Conseivation and Development	51,252	15,250	11,310	650	78,462
	100				

		OTHER			SCHEDULE 1	
	PERSONAL SERVICES	CURRENT EXPENSES	FIXED CHARGES	CAPITAL OUTLAY	TOTALS	
Health and Hospitals	BERVICES	LAI LINGLO	CHANGES	OUILAI	IOIALS	
Department of Public Health	31,755	26,328	19,654	15	77,752	
Office of Health Care Access	2,184	364	, <u>.</u>	•	2,548	
Office of the Medical Examiner	3,527	1,180	-	·51	4,758	
Southbury Training School	91,221	9,588	-	-	100,809	
Office of Mental Retardation	8,190	14,417	-	. 2	22,609	
DMR - Northwest Region	22,873	70,175	1,985	-	95,033	
DMR - North Central Region	44,951	111,011	2,633	33	158,628	
DMR - Eastern Region	52,629	58,727	2,132	22	113,510	
DMR - Southwest Regional Office	24,861	59,403	1,259	-		
DMR - South Central Region	28,746	93,750	2,733		125,229	
Mental Health Commissioner's Office	13,487	94,846	49,606	. 1	157,940	
Mental Health Centers & Hospitals	149,075	48,368	56,229	26	253,698	
Psychiatric Security Review Board	248	48	-	1	297	•
Total Health and Hospitals	473,747	588,205	136,231	151	1,198,334	
Transportation					· 4, · · ·	
Department of Transportation	-	37,653	, _		37,653	. : `
Total Transportation		37,653			37,653	•
					37,033	
Human Services				• .		
Department of Social Services	111,803	107,936	3,369,889	. 25	3,589,653	
Total Human Services	111,803	107,936	3,369,889	25	3,589,653	•
					3	
Education, Museums, Libraries				.:		٠.,
Department of Education	114,811	29,645	1,850,868	223	1,995,547	
Board of Education and Services for the Blind	4,410	2,041	8,101	366	14,918	
Commission on the Deaf and Hearing Impaired	887	173	-	•	1,060	•
State Library	6,345	4,547	5,255	1,292	17,439	
Department of Higher Education	2,477	16,210	44,002		62,696	
Charter Oak College	-	3,728	•	7	3,728	
University of Connecticut		190,560	-	¥	190,560	
University of Connecticut Health Center	70,586	4,707	-	-	75,293	
Teachers' Retirement Board	1,521	1,223	214,997	20	217,761	
Board of Trustees for Community-Technical Colleges	9,227	5,490	•	-	14,717	
Manchester Community-Technical College	14,142	-	-	· •	14,142	
Northwestern Community-Technical College Norwalk Community-Technical College	5,913	-	-	•	5,913	
Housatonic Community-Technical College	13,462 8,974	-	•	-	13,462	
Middlesex Community-Technical College	6,619	-	-	. •	8,974	
Capital Community-Technical College	9,460	. -	•	-	6,619	
Naugatuck Valley Community-Technical College	15,987	-	-	<u>-</u>	9,460 15,987	••
Gateway Community-Technical College	11,333	_	_		11,333	
Tunxis Community-Technical College	8,796	-		_	8,796	
Three Rivers Community-Technical College	10,453				10,453	
Quinebaug Valley Community-Technical College	4,559		_		4,559	
Asnuntuck Community-Technical College	4,846	-	_		4,846	
State Universities		139,276	-		139,276	•
Total Education, Museums, Libraries	324,808	397,600	2,123,223	1,908	2,847,539	
	•			•	* * * * * * * * * * * * * * * * * * *	•
Corrections	-			•	- व	
Department of Correction	326,610	186,447	7	310	513,374	
Board of Pardons	•	30	-		30	
Board of Parole	. 4,655	1,333	3,574	17.	•	
DCF - Central Office	27,046	20,196	221,733	232	269,207	
Long Lane School	26,343	8,006	2,615	310	37,274	
Connecticut Children's Place	7,002	786	. •	·	7,788	
High Meadows	7,527	678 ·	•	•	8,205	
Riverview Hospital for Children and Youth	20,256	2,290			22,546	

	PERSONAL	OTHER CURRENT	FIXED	CAPITÁL	SCHEDULE I
and the state of t	SERVICES.		CHARGES	OUTLAY	TOTALS
DCF - Southwestern Region	14,554	2,609	9,298	-	26,461
DCF - Southcentral Region	24,540	2,695	22,259	-	49,494
DCF - Eastern Region	17,444	1,960	12,139	_	31,543
DCF - Northcentral Region	34,342	2,789	23,073		60,204
DCF - Northwestern Region	15,883	1,523	9,751	3	27,160
Council to Administer the Children's Trust Fund	141	5,174	,,,,,,	3	5,318
Total Corrections	526,343	236,516	304,449	875	
					1,000,103
Judicial				•	•
·	222 746	115 660			
Judicial Department State Marshall Commission	222,746	117,550	•	3,471	343,767
Public Defender Services Commission	168	36	-	. 5	209
•	25,342	7,382		114	32,838
Total Judicial	248,256	124,968		3,590	376,814
	.*				
Non-Functional				·	
Debt Service	•	-	991,852	· -	991,852
Workers' Compensation Claims	-	41,177	-	-	41,177
Judicial Review Council	. 111	19	•	-	130
Refunds of Escheated Property	-	10,117	-	•	10,117
Adjudicated Claims	-	13,599	-	-	13,599
Fire Training Schools	-	-	389	-	389
Maintenance of County Base Fire Radio Network	-	-	22	_	22
Maintenance of Statewide Fire Radio Network		-	15	_	15
State Police Association	-	-	.106		106
State Firemen's Association	-		62	•	62
Interstate Sanitation Commission	. ·	-	86	·	86
Reimburse Towns - Tax Loss - State Property	-	· -	66,060	•	66,060
Reimburse Towns - Tax Loss - Private Tax-Exempt Property		_	100,932	-	100,932
Unemployment Compensation		3,410		•	3,410
Employees Retirement Contributions	•	284,527	-	-	284,5 2 7
Higher Education Alternative Retirement System	-	15,888	-	· _	15,888
Pension and Retirements - Other Statutory	-	1,546	-	-	1,546
Judges and Compensation Commissioners Retirement	•	9,598	•	-	9,598
Group Life Insurance	-	4,094	_	-	4,094
Tuition Reimbursement - Training and Travel	6	2,451	-	-	2,457
Employers Social Security Tax	-	171,696		•	171,696
State Employees Health Service Cost	-	261,698	-	-	261,698
Retired Employees Health Service Cost		202,612	-	•	202,612
Insurance Recoveries	•	219	-	•	219
Total Non-Functional	117	1,022,651	1,159,524		2,182,292
Total Budgeted Appropriations	2;132,586	2,766,532	7,265,183	22,725	12,187,026
Federal and Other Grants	205,188	813,231	63,426	16,413	1,098,258
General Fund					. ———
Special Revenue Funds	2,337,774	3,579,763	7,328,609	39,138	13,285,284
Debt Service Funds	973,561	1,466,916	542,312	219,304	3,202,093
Capital Projects Funds	- 	-	372,938	•	372,938
Internal Service Funds	54,497	680,403	7,357	800,030	1,542,287
Enterprise Funds	28,051	51,097	•	39,864	119,012
Totals	70,774	231,623	265	7,554	310,216
1 0(415	\$ 3,464,657	\$ 6,009,802	\$ 8,251,481	\$ 1,105,890	<u>\$ 18,831,830</u>

Note: Total expenditures are not net of interfund transfers.

INVENTORIES CLASSIFIED BY OBJECT

(In Thousands)

1998	1999	2000	2001
\$ 377,837	\$ 394,578	\$ 412,370	\$ 475,333
421,767	458,851	492,826	556,414
5,306,078	5,914,795	6,186,307	6,626,578
737,013	779,398	827,001	898,164
676,181	700,060	747,505	786,904
. 2,543	2,934	2,866	3,340
46,020	47,838	51,014	53,063
29,716	28,449	24,326	24,527
3,870	4,725	5,300	4,110
3,736	4,192	3,993	4,230
320,793	338,593	337,670	398,228
338	359	359	372
262,774	262,774	263,246	261,970
\$ 8,188,666	\$ 8,937,546	\$ 9,354,783	\$ 10,093,233
	\$ 377,837 421,767 5,306,078 737,013 676,181 2,543 46,020 29,716 3,870 3,736 320,793 338 262,774	\$ 377,837 \$ 394,578 421,767 458,851 5,306,078 5,914,795 737,013 779,398 676,181 700,060 2,543 2,934 46,020 47,838 29,716 28,449 3,870 4,725 3,736 4,192 320,793 338,593 338 359 262,774 262,774	\$ 377,837 \$ 394,578 \$ 412,370 421,767 458,851 492,826 5,306,078 5,914,795 6,186,307 737,013 779,398 827,001 676,181 700,060 747,505 2,543 2,934 2,866 46,020 47,838 51,014 29,716 28,449 24,326 3,870 4,725 5,300 3,736 4,192 3,993 320,793 338,593 337,670 338 359 359 262,774 262,774 263,246

SCHEDULE K

VALUATION OF PROPERTY AS OF JUNE 30, 2001

(In Thousands)

	REAL	PERSONAL	~~	
	PROPERTY	PROPERTY :	TOTALS	
Legislative Management	\$ 443,255	\$ 13,874	\$ 457,129	
Auditors of Public Accounts	-	549	549	
Governor's Office	•	1,621	1,621	
Secretary of State	: -	2,142	2,142	
Lieutenant Governor's Office	•	45	45	
Elections Enforcement Commission	• -	142	142	
Ethics Commission	-	119	119	
Freedom of Information Commission	-	101	. 101	
Judicial Selection Commission	•	10	• • • • 10 :	
State Properties Review Board	-	36	36	
State Treasurer	23	2,949	2,972	
State Comptroller	369	7,214	7,583 ·	
Department of Revenue Services	· _	6,491	6,491	
Division of Special Revenue		1,006	1,006	
State Insurance Purchasing Board	-	21	21	
Housing Finance Authority	2,764	1,501	4,265	
Office of Policy and Management	45,586	1,671	47,257	
Department of Veterans Affairs	47,081	8,099	55,180	
Office of Workforce Competitiveness	-	25	25	
Department of Administrative Services	3,357	174,945	178,302	
Department of Public Works	594,666	21,401	51,948	
Attorney General	274	3,325	3,599	
Office of Claims Commissioner	-	15	1'5	
Division of Criminal Justice	4,724	4,278	9,002	
·				

SCHEDULE K

	REAL	PERSONAL	
	PROPERTY	PROPERTY	TOTALS
Department of Public Safety	64,990	137,665	202,655
Police Officer Standards and Training Council	173	905	1,078
Board of Firearms Permit Examiners	·	4	4
Department of Motor Vehicles	23,284	10,331	33,615
Military Department	189,936	2,438	192,374
Commission of Fire Prevention and Control	13,656	1,916	15,572
Department of Banking	·	1,652	1,652
Department of Insurance	-	1,864	1,864
Connecticut Siting Council	-	48	48
Office of Consumer Counsel		146	146
Department of Public Utility Control	_	1,620	1,620
Department of Consumer Protection		2,090	2,090
Department of Labor	21,166	21,992	43,158
Office of Victim Advocate	,	26	26
Commission on Human Rights and Opportunities	4	394	398
Office of Advocacy for Persons with Disabilities	-	262	262
Office of Child Advocate	-	58	58
Workers' Compensation Commission	· -	2,050	2,050
Department of Agriculture	14,154	694	14,848
Department of Environmental Protection	373,984	28,135	402,119
Connecticut Historical Commission	4,216	2,071	6,287
Department of Economic and Community Development	7,483	1,281	8,764
Connecticut Innovations Incorporated	183	503	686
Connecticut Agricultural Experiment Station	9,147	12,363	21,510
Department of Public Health	-	11,285	11,285
Office of Health Care Access	-	271	271
Office of the Medical Examiner	6,666	1,595	8,261
Department of Mental Retardation	197,233	9,893	207,126
Department of Mental Health and Addiction Services	264,460	12,528	276,988
Psychiatric Security Review Board	-	40	40
Department of Transportation	893,005	536,748	1,429,753
Department of Social Services		16,536	16,536
Soldiers, Sailors and Marines Fund	-	109	109
Department of Education	389,579	48,933	438,512
State Board of Education and Services for the Blind	-	8,382	8,382
Commission on the Deaf and Hearing Impaired	- .	163	163
State Library	3,064	345,853	348,917
Department of Higher Education	-	297	297
University of Connecticut	1,741,085	602,643	2,343,728
Charter Oak College	1,817	477	2,294
Teachers Retirement Board	-	1,333	1,333
Regional Community-Technical Colleges	331,853	83,258	415,111
State University	804,196	142,620	946,816
Department of Correction	767,915	56,787	824,702
Department of Children and Families	45,613	13,523	59,136
County Sheriffs	-	801	801
Judical Department	346,458	55,546	402,004
Probate Court Administration	904	1,000	1,904
Public Defender Services Commission	-	2,187	2,187
Judicial Review Council	-	14	14
Totals	\$ 7,658,323	\$ 2,434,910	\$ 10,093,233
	- ,,,,,,,,,,,,,,,,,,,,,,,,,,,,,,,,,,,,,	₩ ₩,7∪₹,71U	J 10,073,433

STATE OF CONNECTICUT

OFFICE OF THE STATE COMPTROLLER ORGANIZATION

Nancy Wyman State Comptroller

Mark E. Ojakian Deputy Comptroller

MANAGEMENT SERVICES DIVISION

Bernard McLoughlin Director **ACCOUNTS PAYABLE DIVISION**

Mark Aronowitz

Director

RETIREMENT & BENEFIT SERVICES DIVISION

Steven Weinberger Director INFORMATION TECHNOLOGY DIVISION

James Shumway

Director

POLICY SERVICES DIVISION

Brenda Halpin Director

PAYROLL SERVICES DIVISION

Gary Reardon

Director

BUDGET & FINANCIAL ANALYSIS DIVISION

John Clark
Director

Accounting Services

Robert Krueger - Assistant Director Hazel Brown

Financial Reporting

Gerardo Villa

Christopher Bacon

Richard Haley

David LaPierre

Nancy Walsh

Julie Wilson

Accounting Operations

Doris Przygocki

Sylvia Caraballo


Robert Gribbon


Karen Hurst

Yvette Jenkins

Diane Nolan

Gary Russell





	•		* ,	
•			i	
		•	* ·	r e e e e e e e e e e e e e e e e e e e
	•			
		*		
		•		
	•			· ·
		• • •	•	•
	in the second second	**		
	• •			
	•*			•
	•			.•
		•		• • •
		4		
				· · · · · · · · · · · · · · · · · · ·
	•		,	
		· ·	-	- 1
	*	•	•	
		:		
		•		
		•		
		The State of the S	· ·	
*		•		
	· ,			
			A Company of the Company	
				•
				•
				•
		•		
		·		
				·
				•
		•		
				-
				*
				en e
	•			•
		•		
			• •	·
		•		
			and the second second	, ,
			• . •	•
	¥	*		
		· · · · · · · · · · · · · · · · · · ·		
				•
	•	`		•
r 5				